

Barbara Miner
Director and Superior Court Clerk
(206) 296-9300 (206) 296-0100 TTY/TDD

King County Superior Court **Juvenile Offender Statistical Report**

February 2020

Department of Judicial Administration
Prepared by: Shiquan Liao, Ph.D., Statistician

March 20, 2020

Report #: JO-202002

Juvenile Offender Summary

• Filings (Table 1)

The juvenile offender filings in February 2020 were 94 cases. In 2020, the year-to-date monthly average filings were 105 cases. This compares with a monthly average of 280, 208, 187, 151, 150, 137, 108, 110, 102, and 93 cases in 2010, 2011 2012, 2013, 2014, 2015, 2016, 2017, 2018, and 2019 respectively.

Resolutions (Table 2-A)

The number of resolutions in February 2020 was 82 cases. In 2020, the year-to-date monthly average resolutions were 82 cases. This compares with the average number of resolutions of 289, 220, 196, 145, 135, 128, 117, 98, 102, and 86 cases in 2010, 2011, 2012, 2013, 2014, 2015, 2016, 2017, 2018, and 2019 respectively.

Age of Resolved Cases (Tables 2-C)

Because of the relatively small number of resolutions each month, the average age is likely to fluctuate significantly. Therefore, a more robust measurement of the age is the "median age" (i.e., the days at which 50% of the cases were resolved below the "median age" and 50% beyond the "median age").

The time to resolve juvenile offender cases has not shown any significant change.

Pending Caseload (Tables 3-A and 3-B)

The pending active caseload (those cases not on warrant, deferred disposition, stay or appeal status, and not yet resolved) at the end of February 2020 was 654 cases.

• Age of Pending Cases (Table 3-C)

At the end of February 2020, the median age of the pending cases was 130 days, namely, 50% of the pending cases were less than 4.5 months old (130 days).

CONCLUSION: The average monthly filings in 2020 continued at a low level, with a monthly average of 105 cases. The resolutions in the same time period were lower than the filing volume, with an average of 82 cases per month in 2020. The pending caseload was 654 cases at the end of February 2020. Half of the pending cases were less than 130 days old.

Terminology

Age of Pending Case

Time (days) from filing to resolution, less suspense time if applicable.

Age of Resolved Case

Time (days) from filing to resolution, less suspense time if applicable.

Filing

A juvenile offender case filed at the King County Superior Court with a new case number assigned.

Median Age

Half cases are less and half cases are more (the 50 percentile).

Pending Case

A case is defined as pending if it is unresolved and not on suspense status.

Pending Caseload

Number of pending cases at the end of reporting period.

Resolution

A case is resolved if all issues in the complaint are fully adjudicated.

Resolution Category

Four resolution categories are used to report resolution of criminal cases: Fact-findings (CVCT, AQCT), guilty plea (GP, GPAT), dismissal (DSM, DAT), and other (all other resolution codes).

Suspended Case

A case is placed in suspense status (removing from active) during the reporting period.

Suspense Status

A case is said to be on suspense status if it is on warrant or appeal.

Suspense Time

Time (days) a case is on suspense status.

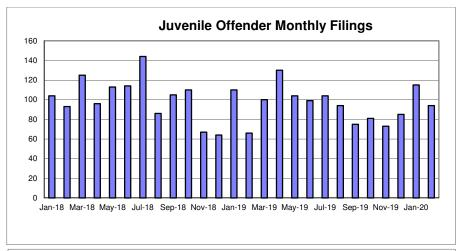
DDSP - Deferred Dispositions

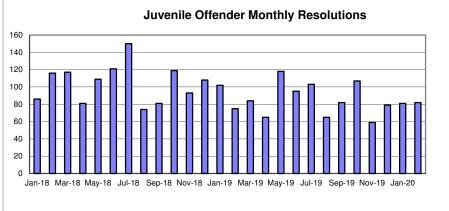
Entered – A case listed as entered means that a youth has stipulated to the facts in support of the charge and is considered adjudicated per RCW 13.4-0.127 however the court defers imposition of the disposition based on conditions being met.

Completed by Dismissal – The youth complied with all terms of the deferred disposition conditions and the case is dismissed and charges vacated.

Completed by Order of Disposition – The youth did NOT comply with all terms of the deferred disposition and is sentenced.

Figure 1. Number of Juvenile Offender Filings, Resolutions and Pending Caseload by Month





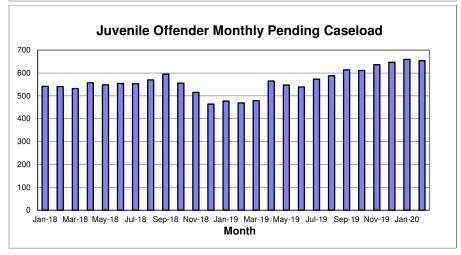


Table 1. Monthly Juvenile Offender New Filings

King County Superior Court

	Jan	Feb	Mar	Apr	May	Jun	Jul	Aug	Sep	Oct	Nov	Dec
All Cases				•	-				*			
2018	104	93	125	96	113	114	144	86	105	110	67	64
2019	110	66	100	130	104	99	104	94	75	81	73	85
2020	115	94										
Felony												
2018	56	55	81	56	73	56	85	47	48	79	46	32
2019	44	41	74	66	63	49	68	55	42	44	37	52
2020	65	50										
Misdemeanor												
2018	42	34	39	35	36	55	55	34	48	28	13	22
2019	49	15	9	34	28	29	34	31	23	24	25	25
2020	45	32										
Other												
2018	6	4	5	5	4	3	4	5	9	3	8	10
2019	17	10	17	30	13	21	2	8	10	13	11	8
2020	5	12										

Table 2-A. Monthly Juvenile Offender Resolutions

King County Superior Court

	Jan	Feb	Mar	Apr	May	Jun	Jul	Aug	Sep	Oct	Nov	Dec
All Cases												
2018	86	116	117	81	109	121	150	74	81	119	93	108
2019	102	75	84	65	118	95	103	65	82	107	59	79
2020	81	82										
Felony												
2018	52	53	66	44	53	66	78	42	45	65	47	63
2019	43	41	49	32	65	49	54	40	52	70	35	37
2020	42	52										
Misdemeanor												
2018	29	34	41	30	44	42	58	26	29	46	39	35
2019	41	25	28	20	37	38	38	15	19	24	18	30
2020	27	19										
Other												
2018	5	5	5	6	4	2	4	3	5	2	7	10
2019	17	7	7	10	9	8	11	10	11	13	6	7
2020	12	11										
Drug Court												
2018	0	24	5	1	8	11	10	3	2	6	0	0
2019	1	2	0	3	7	0	0	0	0	0	0	5
2020	0	0										

Table 2-B. Monthly Juvenile Offender Resolution Category

King County Superior Court

	Jan	Feb	Mar	Apr	May	Jun	Jul	Aug	Sep	Oct	Nov	Dec
All Cases												
2019 # of Resolutions	101	73	84	62	111	95	103	65	82	107	59	74
Resolved by F.F. (%)	1%	3%	0%	0%	0%	0%	0%	0%	0%	0%	0%	0%
Resolved by G.P. (%)	38%	38%	49%	29%	45%	27%	37%	38%	48%	36%	42%	39%
Dismissed (%)	29%	29%	35%	39%	33%	51%	46%	42%	32%	33%	49%	45%
Deferred Disposition (%)	8%	16%	12%	13%	14%	15%	14%	15%	16%	26%	5%	14%
Other Resolutions (%)	25%	14%	5%	19%	7%	7%	4%	5%	5%	6%	3%	3%
2020 # of Resolutions	81	82										
Resolved by F.F. (%)	4%	1%										
Resolved by G.P. (%)	38%	34%										
Dismissed (%)	37%	43%										
Deferred Disposition (%)	16%	9%										
Other Resolutions (%)	5%	13%										
Felony												
2019 # of Resolutions	43	41	49	32	65	49	54	40	52	70	35	37
Resolved by F.F. (%)	2%	2%	0%	0%	0%	0%	0%	0%	0%	0%	0%	0%
Resolved by G.P. (%)	65%	51%	63%	41%	49%	35%	54%	55%	52%	41%	63%	43%
Dismissed (%)	7%	15%	24%	34%	23%	37%	24%	20%	25%	21%	31%	32%
Deferred Disposition (%)	14%	22%	12%	19%	17%	29%	20%	23%	23%	37%	6%	24%
Other Resolutions (%)	12%	10%	0%	6%	11%	0%	2%	3%	0%	0%	0%	0%
2020 # of Resolutions	42	52										
Resolved by F.F. (%)	7%	2%										
Resolved by G.P. (%)	55%	46%										
Dismissed (%)	17%	38%										
Deferred Disposition (%)	21%	12%										
Other Resolutions (%)	0%	2%										
Misdemeanor												
2019 # of Resolutions	41	25	28	20	37	38	38	15	19	24	18	30
Resolved by F.F. (%)	0%	4%	0%	0%	0%	0%	0%	0%	0%	0%	0%	0%
Resolved by G.P. (%)	24%	28%	29%	20%	35%	21%	21%	13%	47%	29%	11%	33%
Dismissed (%)	63%	56%	57%	65%	57%	76%	71%	80%	53%	63%	83%	63%
Deferred Disposition (%)	5%	12%	14%	10%	8%	0%	5%	7%	0%	8%	6%	3%
Other Resolutions (%)	7%	0%	0%	5%	0%	3%	3%	0%	0%	0%	0%	0%
2020 # of Resolutions	27	19										
Resolved by F.F. (%)	0%	0%										
Resolved by G.P. (%)	22%	16%										
Dismissed (%)	70%	79%										
Deferred Disposition (%)	7%	5%										
Other Resolutions (%)	0%	0%										

Resolution categories

Age = time between filing and resolution. Suspense time on warrant, diversion, appeal or stay status is excluded. Drug Court cases are excluded.

F.F. = Convicted by Court (CVCT) or Acquittal by Court (AQCT);

G.P. = Guilty Plea before Adjudicatory Hearing (GP) or Guilty Plea after Adjudicatory Hearing Commencement (GPAT);

Dismissed = Dismissal before Adjudicatory Hearing (DSM) or Dismissal after Adjudicatory Hearing Commencement (DAT);

Other Resolutions = Uncontested (UNDS) or Change of Venue (CHV) or Declination of Jurisdiction (DECL) or Consolidated Case (CONS).

Table 2-C. Age (days) of Resolved Juvenile Offender Cases vs. Time Standard

King County Superior Court

	Jan	Feb	Mar	Apr	May	Jun	Jul	Aug	Sep	Oct	Nov	Dec
All Cases												
2018: # of Cases Resolved	86	92	112	80	101	110	140	71	79	113	93	108
Median Age (days)	82	103	106	71	100	109	111	97	116	118	116	124
% in 0 - 4 months (goal=90%)	74%	59% 81%	61% 76%	78% 90%	57%	56% 81%	54% 68%	58% 79%	54% 82%	52% 78%	60% 85%	54% 81%
% in 0 - 6 months (goal=98%) % in 0 - 9 months (goal=100%)	86% 96%	92%	94%	96%	76% 88%	91%	86%	93%	95%	94%	93%	93%
// III 0 // III oli (godi=100 //)	7070	2270	7470	7070	0070	<i>7170</i>	0070	7570	75 70	7470	7570	7570
2019: # of Cases Resolved	101	73	84	62	111	95	103	65	82	107	59	74
Median Age (days)	103	140	149	80	100	140	161	115	147	139	146	109
% in 0 - 4 months (goal=90%)	56%	47%	44%	61%	58%	44%	40%	57%	37%	47%	41%	54%
% in 0 - 6 months (goal=98%) % in 0 - 9 months (goal=100%)	78% 91%	65% 90%	61% 86%	74% 90%	73% 87%	64% 85%	61% 87%	72% 80%	70% 85%	67% 82%	63% 92%	69% 85%
% in 0 - 9 monuis (goai=100%)	9170	90%	80%	90%	0170	65%	0170	80%	6370	0270	9270	6370
2020: # of Cases Resolved	81	82										
Median Age (days)	137	151										
% in 0 - 4 months (goal=90%)	42%	43%										
% in 0 - 6 months (goal=98%) % in 0 - 9 months (goal=100%)	67% 87%	61% 74%										
Felony	0770	7470										
relony												
2018: # of Cases Resolved	52	53	66	44	53	66	78	42	45	65	47	63
Median Age (days)	90	119	111	72	91	106	111 5501	120	134	118	102	119
% in 0 - 4 months (goal=90%) % in 0 - 6 months (goal=98%)	69% 85%	51% 77%	59% 80%	80% 91%	60% 77%	58% 81%	55% 77%	52% 78%	47% 78%	52% 80%	64% 83%	50% 80%
% in 0 - 9 months (goal=96%) % in 0 - 9 months (goal=100%)	94%	91%	94%	91%	91%	89%	86%	95%	91%	95%	94%	94%
in o months (goal-100%)	7170	7170	7170	7170	7170	0770	0070	7570	7170	7570	7170	7170
2019: # of Cases Resolved	43	41	49	32	65	49	54	40	52	70	35	37
Median Age (days)	119	140	166	93	123	167	173	115	156	154	155	154
% in 0 - 4 months (goal=90%)	51%	44%	37%	59%	49%	35%	31%	60%	31%	37%	37%	41%
% in 0 - 6 months (goal=98%)	72%	66%	59%	78%	64% 79%	57% 81%	53%	68% 73%	62% 85%	63%	54% 91%	60% 79%
% in 0 - 9 months (goal=100%)	93%	95%	86%	84%	19%	01%	86%	13%	83%	80%	91%	19%
2020: # of Cases Resolved	42	52										
Median Age (days)	149	182										
% in 0 - 4 months (goal=90%)	33%	31%										
% in 0 - 6 months (goal=98%)	64%	50%										
% in 0 - 9 months (goal=100%) Misdemeanor	85%	67%										
Wisdemeanor												
2018: # of Cases Resolved	29	34	41	30	44	42	58	26	29	46	39	35
Median Age (days)	80	87	106	74	121	114	132	83	92	123	124	127
% in 0 - 4 months (goal=90%)	79%	68%	59%	73%	50%	52%	50%	62%	59%	50%	49%	49%
% in 0 - 6 months (goal=98%)	86% 100%	82% 94%	66% 93%	87% 100%	73% 84%	79% 93%	53% 86%	77% 89%	86% 100%	74% 91%	85% 90%	78% 89%
% in 0 - 9 months (goal=100%)	100%	94%	93%	100%	84%	93%	80%	89%	100%	91%	90%	89%
2019: # of Cases Resolved	41	25	28	20	37	38	38	15	19	24	18	30
Median Age (days)	115	173	142	176	99	126	156	121	148	116	143	89
% in 0 - 4 months (goal=90%)	54%	44%	43%	45%	65%	47%	45%	47%	42%	67%	44%	67%
% in 0 - 6 months (goal=98%)	86%	60%	54%	55%	84%	68%	66%	74%	74%	75%	72%	80%
% in 0 - 9 months (goal=100%)	96%	84%	83%	95%	95%	86%	87%	87%	74%	83%	89%	93%
2020: # of Cases Resolved	27	19										
Median Age (days)	120	153										
% in 0 - 4 months (goal=90%)	52%	37%										
% in 0 - 6 months (goal=98%)	74%	63%										
% in 0 - 9 months (goal=100%)	89%	74%										

 $\label{eq:Age} Age = time\ between\ filing\ and\ resolution. Suspense\ time\ on\ warrant,\ appeal\ or\ stay\ status\ is\ excluded.$ Drug Court cases are excluded.

Table 3-A. Monthly Juvenile Offender Pending Caseload

King County Superior Court

	Jan	Feb	Mar	Apr	May	Jun	Jul	Aug	Sep	Oct	Nov	Dec
All Cases												
2017	473	469	430	472	491	488	467	496	502	498	517	504
2018	542	540	532	557	548	554	553	570	595	556	515	464
2019	477	469	479	565	547	539	573	588	614	611	636	647
2020	659	654										
Felony												
2017	230	221	213	225	250	236	240	249	254	263	269	251
2018	260	270	277	292	307	302	310	325	328	320	314	277
2019	275	271	290	339	324	323	355	365	374	358	371	388
2020	405	386										
Misdemeanor												
2017	165	176	144	167	152	163	151	160	170	149	165	172
2018	194	198	190	199	184	208	205	208	226	204	174	157
2019	166	160	139	160	159	138	146	153	165	174	182	178
2020	180	194										
Other												
2017	7	7	7	8	8	10	11	12	11	11	11	11
2018	12	12	12	13	12	13	14	16	21	17	16	19
2019	22	25	37	56	61	75	69	67	70	71	75	78
2020	70	70										
Drug Court												
2017	71	65	66	72	81	79	65	75	67	75	72	70
2018	76	60	53	53	45	31	24	21	20	15	11	11
2019	14	13	13	10	3	3	3	3	5	8	8	3
2020	4	4										

The pending caseload is total number of active cases, excluding cases on warrant/appeal/stay status.

Table 3-B. Month-to-Month Change (%) in Juvenile Offender Pending Caseload

King County Superior Court

	Jan	Feb	Mar	Apr	May	Jun	Jul	Aug	Sep	Oct	Nov	Dec
All Cases												
2017	+7.3%	-0.8%	-8.3%	+9.8%	+4.0%	-0.6%	-4.3%	+6.2%	+1.2%	-0.8%	+3.8%	-2.5%
2018	+7.5%	-0.4%	-1.5%	+4.7%	-1.6%	+1.1%	-0.2%	+3.1%	+4.4%	-6.6%	-7.4%	-9.9%
2019	+2.8%	-1.7%	+2.1%	+18.0%	-3.2%	-1.5%	+6.3%	+2.6%	+4.4%	-0.5%	+4.1%	+1.7%
2020	+1.9%	-0.8%										
Felony												
2017	+9.5%	-3.9%	-3.6%	+5.6%	+11.1%	-5.6%	+1.7%	+3.8%	+2.0%	+3.5%	+2.3%	-6.7%
2018	+3.6%	+3.8%	+2.6%	+5.4%	+5.1%	-1.6%	+2.6%	+4.8%	+0.9%	-2.4%	-1.9%	-11.8%
2019	-0.7%	-1.5%	+7.0%	+16.9%	-4.4%	-0.3%	+9.9%	+2.8%	+2.5%	-4.3%	+3.6%	+4.6%
2020	+4.4%	-4.7%										
Misdemeanor												
2017	+5.1%	+6.7%	-18.2%	+16.0%	-9.0%	+7.2%	-7.4%	+6.0%	+6.3%	-12.4%	+10.7%	+4.2%
2018	+12.8%	+2.1%	-4.0%	+4.7%	-7.5%	+13.0%	-1.4%	+1.5%	+8.7%	-9.7%	-14.7%	-9.8%
2019	+5.7%	-3.6%	-13.1%	+15.1%	-0.6%	-13.2%	+5.8%	+4.8%	+7.8%	+5.5%	+4.6%	-2.2%
2020	+1.1%	+7.8%										

The pending caseload is total number of active cases, excluding cases on warrant/appeal/stay status. Drug Court cases are excluded.

Table 3-C. Age (days) of Pending Juvenile Offender Cases (Excluding drug court cases, and suspense time subtracted)

King County Superior Court

	Jan	Feb	Mar	Apr	May	Jun	Jul	Aug	Sep	Oct	Nov	Dec
All Cases								8	F			
2019: # of Pending Cases	463	456	466	555	544	536	570	585	609	603	628	644
Median Age (days)	121	127	110	95	98	101	97	110	109	118	130	142
Median Age (days)	138	138	156	217	201	163	198	195	173	165	162	164
	93	83	88	106	98	138	156	116	151	143	135	124
# of cases within 0 - 2 mo. # of cases within 3 - 4 mo.	87 89	86 82	70 80	63 81	75 75	74 55	66 40	120 48	107 70	90 99	108 112	104
# of cases within 5 - 4 mo. # of cases within 5 - 6 mo.	56	67	72	88	73 95	106	110	106	108	106	112	124 128
2020: # of Pending Cases Median Age (days)	655 140	650 130										
# of cases within 0 - 2 mo.	194	203										
# of cases within 3 - 4 mo. # of cases within 5 - 6 mo.	109 91	104 88										
# of cases within 7 – 9 mo.	107	105										
# of cases > 9 mo.	154	150										
Felony												
2019: # of Pending Cases	275	271	290	339	324	323	355	365	374	358	371	388
Median Age (days)	121	128	112	97	98	103	99	117	117	119	130	141
# of cases within 0 - 2 mo.	69	74	101	140	116	91	121	124	100	96	95	100
# of cases within 0 - 2 mo. # of cases within 3 - 4 mo.	67	50	50	52	64	90	99	64	91	90 87	75	74
# of cases within 5 - 6 mo.	48	55	51	41	38	45	48	84	73	49	66	64
# of cases within $7 - 9$ mo.	57	47	41	51	51	38	22	32	48	69	72	76
# of cases > 9 mo.	34	45	47	55	55	59	65	61	62	57	63	74
2020: # of Pending Cases	405	386										
Median Age (days)	133	127										
# of cases within 0 - 2 mo.	123	118										
# of cases within 3 - 4 mo.	71	69										
# of cases within 5 - 6 mo.	55	55										
# of cases within $7 - 9$ mo.	65	61										
# of cases > 9 mo.	91	83										
Misdemeanor												
2019: # of Pending Cases	166	160	139	160	159	138	146	153	165	174	182	178
Median Age (days)	102	105	116	105	121	126	84	77	83	98	103	117
# of cases within 0 - 2 mo.	63	56	37	46	58	43	59	62	62	57	55	53
# of cases within 3 - 4 mo.	24	31	35	46	20	25	32	32	44	47	49	39
# of cases within 5 - 6 mo.	33	26	16	20	32	23	9	16	16	26	30	32
# of cases within 7 – 9 mo.	30	31	32	23	19	14	15	12	12	11	17	21
# of cases > 9 mo.	16	16	19	25	30	33	31	31	31	33	31	33
2020: # of Pending Cases	180	194										
Median Age (days)	113	86										
# of cases within 0 - 2 mo.	66	82										
# of cases within 3 - 4 mo.	29	28										
# of cases within 5 - 6 mo.	26	20										
# of cases within 7 – 9 mo.	26	31										
# of cases > 9 mo.	33	33										

Age = time between filing and the end of the month. Suspense time on warrant, appeal or stay status is excluded. Drug Court cases are excluded.