

Barbara Miner
Director and Superior Court Clerk
(206) 296-9300 (206) 296-0100 TTY/TDD

King County Superior Court **Quarterly Statistical Report**

Second Quarter 2020

Department of Judicial Administration Prepared by: Shiquan Liao, Ph.D., Statistician

July 20, 2020

Report #: QTR-2020-02

Quarterly Report Summary

King County Superior Court, Second Quarter 2020

NOTE: Washington State Supreme Court orders related to the coronavirus pandemic, beginning March 2020, affect the statistics for the foreseeable future.

Highlights

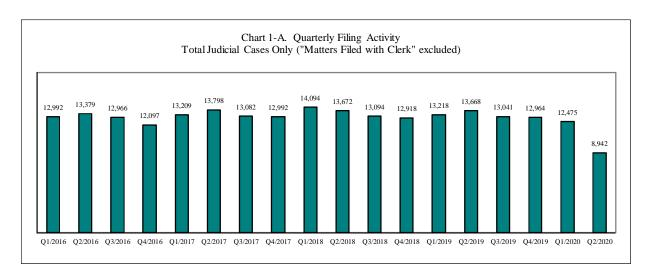
- <u>Criminal Cases</u> -- The criminal filings in the first two quarters of 2020 were lower than that in 2019, with a 5.4% decrease. The criminal filings (excluding RALJ) in the first two quarters of 2020 were 2,777 cases. MRJC accounted for 39% of the total criminal filings in the court. The resolutions of criminal cases in the first two quarters of 2020 were 2,001 cases, significantly lower than the filing volume in the same time period. The pending criminal caseload at the end of the second quarter of 2020 was 5,113 cases (excluding RALJ). Of the 5,113 pending criminal cases, 38% were the MRJC cases. The increase in pending criminal caseload is primarily due to the COVID-19 pandemic causing the court to suspend trials, to issue many fewer bench warrants and to postpone jury trials, thus keeping these cases in pending active status.
- <u>Civil Cases</u>. Filings in general civil cases (case type 2) in the first two quarters of 2020 were significantly lower than that in 2019 (-26.8%) because of COV-19. The civil resolutions were low in the same time period. The pending civil caseload were 7,900 cases at the end of the second quarter of 2020. MRJC had 35% of the civil pending caseload at the end of the second quarter of 2020.
- <u>Domestic Cases</u>. For domestic cases (case type 3), the filings in the first two quarters of 2020 were also significantly lower than that in 2019 (-19.6%). The resolutions of domestic cases lagged slightly behind the filing volume in the same time period. The pending domestic caseload was 4,511 cases at the end of the second quarter of 2020, with 41% being the MRJC cases.
- <u>ITA Cases</u>. The filings of ITA cases in the first two quarters of 2020 were essentially same as that in 2019 (-1.0%), totaling 2,422 cases. The filing of ITA cases showed a flatter pattern after sharp increases in previous years. The pending ITA caseload at the end of the second quarter of 2020 was 433 cases, a high volume.
- Juvenile Dependency/Termination (DEP/TER) and At-risk Youth (ARY)/Child-in-Need of Service (CHINS) Cases. In the first two quarters of 2020, the filing volume in juvenile related cases showed a decreasing pattern when compared to the same time period in 2019 in most categories, dependency filings down 33.2% (-33.2%), truancy down 61.5% (-61.5%), ARY/CHINS/Other down 31.4% (-31.4%), while termination up by 11.5%. At the end of the second quarter of 2020, there were 692 dependency cases, 332 termination cases, and 128 ARY/CHINS/Other cases pending resolution.
- <u>Juvenile Offender Cases</u>. The juvenile offender filings in the first two quarters of 2020 were 484 cases, a 20.5% decrease from 2019 (-20.5%). The resolution pace for juvenile offender was behind the filing pace in the same time period. At the end of the second quarter of 2020, there were 758 juvenile offender pending cases.
- **Pro Tem Use.** In the first two quarters of 2020, the daily Pro Tem use by the court was 2.5 and 0.8 FTEs, a low volume.
- **Post-resolution Modifications (Table 1-A).** In the first two quarters of 2020, there were 287 modifications (both parenting plan and relocation modifications).

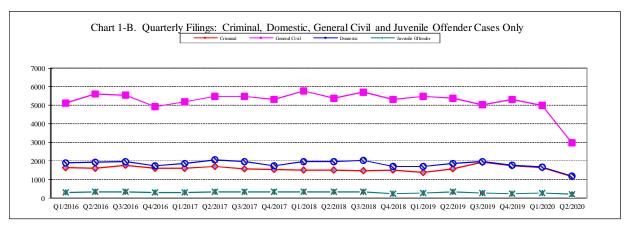
Table 1. Year-to-Date Filing Activity

			-Date (Jan - al Filing Ac				20 change "increase")	% of 2020 Total
Reporting Category	2016	2017	2018	2019	2020	Cases	Percentage	Filing (2)
Total (incl. RALJ) Year-to-Date Filing Annual Filing	26371 51472	27007 53115	27766 53835	26886 52889	21417	-5469	-20.3%	
Criminal (excl. RALJ) Year-to-Date Filing Annual Filing	3241 6632	3310 6441	3017 5989	2937 6607	2777	-160	-5.4%	13.0%
Civil (excl. RALJ) Year-to-Date Filing Annual Filing	10729 21222	10697 21517	11191 22217	10842 21202	7940	-2902	-26.8%	37.1%
Domestic Year-to-Date Filing Annual Filing	3839 7512	3896 7597	3888 7640	3560 7280	2861	-699	-19.6%	13.4%
Probate Year-to-Date Filing Annual Filing	3186 6073	3428 6418	3380 6382	3582 6804	3235	-347	-9.7%	15.1%
Guardianship Year-to-Date Filing Annual Filing	508 1008	477 949	515 977	370 706	355	-15	-4.1%	1.7%
Adoption Year-to-Date Filing Annual Filing	246 458	265 546	220 445	236 483	193	-43	-18.2%	1.0%
Paternity Year-to-Date Filing Annual Filing	272 528	282 539	269 512	265 526	154	-111	-41.9%	0.7%
ITA – Civil Commitment Year-to-Date Filing Annual Filing	2076 4152	2317 4694	2407 4910	2446 4985	2422	-24	-1.0%	11.3%
Juvenile Dependency (DEP) Year-to-Date Filing Annual Filing	398 727	412 793	411 787	426 811	245	-181	-42.5%	1.1%
Juvenile Termination (TER) Year-to-Date Filing Annual Filing	132 219	153 304	177 344	113 225	126	+13	+11.5%	0.6%
Juvenile ARY/CHINS/OTHERS Year-to-Date Filing Annual Filing	127 247	111 245	143 293	105 206	72	-33	-31.4%	0.3%
Juvenile Truancy Year-to-Date Filing Annual Filing	879 1222	904 1547	1418 1925	1281 1706	493	-788	-61.5%	2.3%
Juvenile Offender Year-to-Date Filing Annual Filing	644 1295	646 1324	645 1229	609 1121	484	-125	-20.5%	2.3%
Criminal RALJ Year-to-Date Filing Annual Filing	64 111	76 136	55 117	69 146	40	-29	-42.0%	0.2%
Civil RALJ Year-to-Date Filing Annual Filing	30 66	33 65	30 68	34 81	20	-14	-41.2%	0.1%
Matters Filed with Clerk (3) Year-to-Date Filing Annual Filing	4462 8742	6073 10903	4627 9036	4773 10030	2292	-2481	-52.0%	

⁽¹⁾ New filings only (based on filing date).

⁽²⁾ New filings of each reporting category as percentage of "Year-to-Date Filing".
(3) "Matters Filed with Clerk" are not included in the "Total".





* Note: "General Civil" is specifically defined in this report. The category of "General Civil" does <u>not</u> include the following case types: domestic, probate, guardianship, adoption, paternity, ITA (civil commitment), juvenile cases (dependency, at-risk youth, child-in-need of service, civil RALJ, and tax filings that don't require judicial resources ("matters filed with clerk"). Please check the Appendix for the cause codes in the "General Civil" category.

Table 1-A. Post-Resolution Modifications (Domestic and Paternity Cases)

			2018Q1	Ī		2018Q2			2018Q3			2018Q4			Year 2018	
Location	Case Type	DMOD	DTBA	Total	DMOD	DTBA	Total	DMOD	DTBA	Total	DMOD	DTBA	Total	DMOD	DTBA	Total
KNT	Domestic	207	25	232	193	50	243	168	33	201	134	22	156	702	130	832
	Paternity	15	3	18	11	6	17	16	3	19	8	1	9	50	13	63
KNT Total		222	28	250	204	56	260	184	36	220	142	23	165	752	143	895
SEA	Domestic	172	51	223	182	82	264	130	43	173	120	45	165	604	221	825
	Paternity	11	2	13	5	4	9	9	3	12	10	2	12	35	11	46
SEA Total		183	53	236	187	86	273	139	46	185	130	47	177	639	232	871
KNT/SEA Total		405	81	486	391	142	533	323	82	405	272	70	342	1391	375	1766
			2019Q1			2019Q2			2019Q3			2019Q4			Year 2019	ı
Location	Case Type	Reloc- ation	Parent Mod	Total	Reloc- ation	Parent Mod	Total	Reloc- ation	Parent Mod	Total	Reloc- ation	Parent Mod	Total	Reloc- ation	Parent Mod	Total
KNT	Domestic	6	66	72	15	53	68	18	64	82	5	60	65	44	243	287
	Paternity	0	11	11	0	9	9	1	14	15	0	15	15	1	49	50
	. u.uy	6			15	62				97	5	75				
KNT Total		6	77	83	15		77	19	78	97		75	80	45	292	337
SEA	Domestic	15	80	95	24	78	102	23	78	101	8	70	78	70	306	376
	Paternity	1	13	14	0	11	11	2	7	9	0	6	6	3	37	40
SEA Total		16	93	109	24	89	113	25	85	110	8	76	84	73	343	416
KNT/SEA Total		22	170	192	39	151	190	44	163	207	13	151	164	118	635	753
			2020Q1			2020Q2			2020Q3			2020Q4		Yea	ar 2020 (YT	TD)
Location	Case Type	Reloc- ation	Parent Mod	Total	Reloc- ation	Parent Mod	Total	Reloc- ation	Parent Mod	Total	Reloc- ation	Parent Mod	Total	Reloc- ation	Parent Mod	Total
KNT	Domestic	5	59	64	11	39	50							16	98	114
	Paternity	1	11	12	1	2	3							2	13	15
KNT Total		6	70	76	12	41	53							18	111	129
SEA	Domestic	17	69	86	19	42	61							36	111	147
	Paternity	1	7	8	1	2	3							2	9	11
SEA Total	· www.iii.y	18	76	94	20	44	64							38	120	158
		10	7	7	20	44	U 4		l					30	120	130

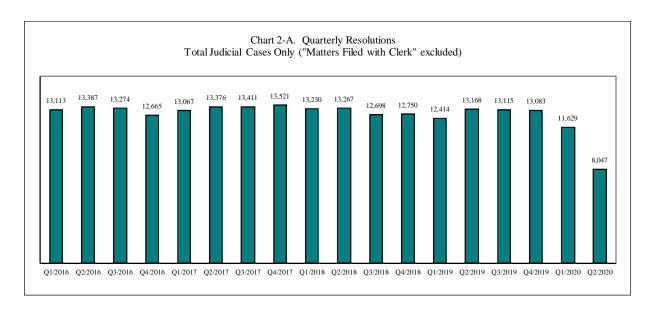
Quarterly Report, 2nd Quarter 2020

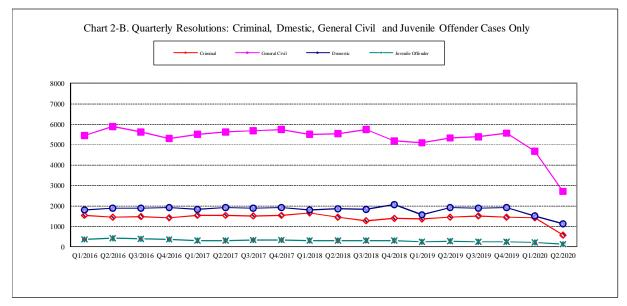
Table 2. Number of Cases Resolved and Resolution Category (%)

Reporting Category	Q3/18	Q4/18	Q1/19	Q2/19	Q3/19	Q4/19	Q1/20	Q2/20
Total Resolutions	12698	12750	12414	13168	13115	13083	11629	8047
(excl. "Matters Filed with Clerk")								
Criminal (excl. RALJ): # Resolved	1281	1397	1373	1439	1519	1457	1427	574
Resolved by Jury Trial	3.0%	2.7%	2.6%	3.5%	2.1%	3.6%	2.6%	0.2%
Resolved by Non-Jury Trial	0.3%	0.1%	0.3%	0.5%	0.3%	0.4%	1.0%	1.7%
Resolved by Guilty Plea	78.6%	79.8%	77.9%	78.4% 16.7%	78.1%	74.0% 21.8%	72.0%	67.4% 30.7%
Dismissal Others	17.7% 0.3%	17.1% 0.2%	18.6% 0.6%	0.8%	19.4% 0.2%	0.2%	24.2% 0.2%	0.0%
Civil: # Resolved	5749	5190	5093	5346	5391	5559	4671	2708
Resolved by Jury Trial	0.4%	0.4%	0.3%	0.5%	0.4%	0.3%	0.2%	0.0%
Resolved by Non-Jury Trial	0.4%	0.4%	0.3%	0.3%	0.5%	0.3%	0.2%	0.0%
Summary Judgment	1.6%	2.5%	1.4%	1.9%	2.2%	1.4%	1.3%	1.0%
Default/ Uncontested	38.4%	33.5%	30.5%	30.4%	29.8%	30.1%	32.3%	39.1%
Arbitration	3.0%	4.1%	3.8%	3.5%	3.3%	3.3%	3.2%	5.4%
Settlement/Dismissal	53.6%	58.0%	63.0%	59.2%	61.7%	60.0%	60.3%	53.3%
Closure by Clerk	2.1%	0.4%	0.0%	3.2%	1.2%	3.7%	1.8%	0.0%
Others	0.6%	0.8%	0.9%	0.9%	0.8%	0.9%	0.8%	1.1%
Domestic: # Resolved	1826	2070	1564	1912	1903	1916	1507	1135
Resolved by Trial	4.9%	2.9%	3.2%	3.2%	2.8%	4.1%	3.1%	1.0%
Default/ Uncontested	10.3%	9.0%	9.3%	8.5%	8.9%	8.4%	9.6%	6.7%
Settlement /Dismissal Closure by Clerk	83.8% 0.7%	87.9% 0.0%	87.0% 0.0%	87.3% 0.4%	88.1% 0.1%	86.3% 0.8%	86.7% 0.3%	92.2% 0.0%
Others	0.7%	0.0%	0.5%	0.4%	0.1%	0.4%	0.3%	0.0%
Probate: # Resolved	1401	1503	1762	1808	1622	1572	1534	1508
Personal Rep. Appointed	73.3%	73.1%	68.2%	71.8%	68.0%	67.7%	69.0%	73.2%
Dismissal	1.9%	4.5%	6.6%	6.2%	7.0%	7.8%	5.4%	6.2%
Closure by Clerk	0.0%	0.0%	0.0%	0.0%	0.0%	0.0%	0.1%	0.0%
Others	24.8%	22.4%	25.1%	22.0%	25.0%	24.6%	25.5%	20.6%
Guardianship: # Resolved	227	177	165	178	156	157	157	147
Guardian Appointed	59.0%	75.7%	80.6%	87.1%	86.5%	82.2%	80.9%	69.4%
Dismissal	39.7%	23.2%	18.2%	12.4%	11.5%	16.6%	18.5%	28.6%
Closure by Clerk	0.0%	0.0%	0.0%	0.0%	0.0%	0.0%	0.0%	0.0%
Others	1.3%	1.1%	1.2%	0.6%	1.9%	1.3%	0.6%	2.0%
Adoption: # Resolved	101	112	78	131	136	127	79	59
Resolved by Trial	0.0%	0.9%	0.0%	0.8%	0.0%	0.0%	0.0%	0.0%
Uncontested	5.0%	6.3%	12.8%	2.3%	9.6%	3.1%	7.6%	0.0%
Settlement /Dismissal Closure by Clerk	94.1% 0.0%	92.9% 0.0%	87.2% 0.0%	96.9% 0.0%	90.4% 0.0%	96.1% 0.8%	91.1% 0.0%	98.3% 0.0%
Others	1.0%	0.0%	0.0%	0.0%	0.0%	0.0%	1.3%	1.7%
Paternity: # Resolved	132	129	107	146	129	129	98	27
Resolved by Trial	1.5%	0.8%	0.0%	1.4%	2.3%	0.8%	1.0%	0.0%
Summary Judgment	49.2%	47.3%	50.5%	50.7%	45.0%	44.2%	51.0%	33.3%
Default/ Uncontested	15.2%	22.5%	15.0%	19.2%	18.6%	12.4%	8.2%	3.7%
Settlement/Dismissal	32.6%	29.15%	34.6%	28.8%	34.1%	41.9%	39.8%	63.0%
Closure by Clerk	1.5%	0.0%	0.0%	0.0%	0.0%	0.0%	0.0%	0.0%
Others	0.0%	0.0%	0.0%	0.0%	0.0%	0.8%	0.0%	0.0%
ITA(civil commitment): # Resolved	1123	1144	1271	1259	1275	1175	1123	1116
Court Decision to Commit	58.7%	60.2%	53.5%	52.9%	53.6%	50.2%	47.9%	44.6%
Closed by Court Dismissal	0.0% 15.9%	0.0%	0.0%	0.0%	0.0%	0.0%	0.0%	0.0%
Others	25.4%	17.4% 22.4%	13.6% 32.9%	12.8% 34.3%	15.2% 31.2%	18.6% 31.1%	14.1% 38.0%	13.6% 41.8%
Juv. Dependency: # Resolved	181	145	201	142	190	155	137	65
	84.0%				64.7%			
Finding of Dependency Dismissal	84.0% 15.5%	81.4% 18.6%	82.6% 17.4%	85.2% 14.8%	64.7% 34.7%	39.4% 50.6%	48.2% 50.4%	41.5% 58.5%
Others	0.6%	0.0%	0.0%	0.0%	0.5%	0.0%	1.5%	0.0%
Omers	0.070	0.070	0.070	0.070	0.570	0.070	1.370	0.070

Table 2 (cont.). Number of Cases Resolved and Resolution Category (%)

Reporting Category	Q3/18	Q4/18	Q1/19	Q2/19	Q3/19	Q4/19	Q1/20	Q2/20
Juv. Terminations: # Reso	olved 63	71	58	58	34	37	40	15
Finding of Dependency	81.0%	87.3%	79.3%	84.5%	88.2%	64.9%	85.0%	60.0%
Dismissal	19.0%	12.7%	20.7%	15.5%	11.8%	35.1%	15.0%	40.0%
Others	0.0%	0.0%	0.0%	0.0%	0.0%	0.0%	0.0%	0.0%
ARY/CHINS/OTHER: # Resol	ved 62	36	43	49	50	41	29	14
Approve of Petition	40.3%	38.9%	67.5%	63.2%	42.0%	39.0%	13.7%	28.6%
Dismissal	59.7%	61.1%	32.5%	36.7%	58.0%	61.0%	86.2%	71.4%
Others	0.0%	0.0%	0.0%	0.0%	0.0%	0.0%	0.0%	0.0%
Juvenile Truancy: # Resol	ved 206	420	386	377	424	445	548	497
Approve of Petition	0.5%	5.2%	7.8%	8.2%	0.2%	0.2%	0.5%	0.2%
Dismissal	99.5%	94.8%	92.2%	91.8%	99.8%	99.8%	99.5%	99.8%
Others	0.0%	0.0%	0.0%	0.0%	0.0%	0.0%	0.0%	0.0%
Juvenile Offender: # Resol	ved 305	320	261	278	250	245	232	132
Resolved by Trial (Fact Finding)	1.0%	0.0%	1.5%	0.0%	0.0%	0.0%	2.2%	0.8%
Resolved by Guilty Plea	40.3%	42.2%	41.0%	34.9%	40.8%	39.6%	34.5%	31.3%
Dismissal	42.0%	35.0%	31.0%	41.7%	40.0%	36.9%	43.1%	47.0%
Deferred Disposition (DDSP)	13.4%	15.6%	11.5%	13.7%	14.8%	16.7%	11.2%	15.2%
Others (including Deferred Prosecution)	3.3%	7.2%	14.9%	9.7%	4.4%	4.1%	9.1%	6.1%
Criminal RALJ: # Resol		21	35	32	26	41	22	39
RALJ Decision	44.4%	81.0%	68.6%	75.0%	65.4%	65.9%	86.4%	76.9%
Dismissal	48.2%	9.5%	28.6%	18.8%	26.9%	19.5%	13.6%	20.5%
Others	7.4%	9.5%	2.9%	6.3%	7.7%	14.6%	0.0%	2.6%
Civil RALJ: # Resolv		15	17	13	10	27	25	11
RALJ Decision	57.1%	40.0%	52.9%	46.2%	30.0%	37.0%	20.0%	45.5%
Dismissal	42.9%	60.0%	47.1%	53.8%	60.0%	46.1%	28.0%	45.5%
Others	0.0%	0.0%	0.0%	0.0%	10.0%	14.8%	52.0%	9.1%





Note: "General Civil" is specifically defined in this report. The category of "General Civil" does <u>not</u> include the following case types: domestic, probate, guardianship, adoption, paternity, mental illness, juvenile cases (dependency, at-risk youth, child-in-need of service), civil RALJ, and tax filings that don't require judicial resources ("matters filed with clerk"). Please check the Appendix for the cause codes in the "General Civil" category.

Table 3. Age of Resolved Cases King County Superior Court

	Age of Cases at Resolution										
Reporting Category	Q3/18	Q4/18	Q1/19	Q2/19	Q3/19	Q4/19	Q1/20	Q2/20			
Criminal (excl. RALJ)											
Age (days)											
50% Cases Resolved by Day	129	132	144	127	109	104	118	112			
90% Cases Resolved by Day	370	399	453	454	411	431	435	455			
Comparison with Court Standard of											
90% in 4 months	47%	46%	43%	49%	53%	54%	51%	53%			
98% in 6 months	65%	64%	59%	61%	66%	68%	66%	67%			
100% in 9 months	81%	81%	76%	76%	79%	80%	80%	79%			
Civil (excl. RALJ)											
Age (days)											
50% Cases Resolved by Day	38	46	54	58	62	64	42	73			
90% Cases Resolved by Day	362	363	365	385	406	399	361	361			
Comparison with Court Standard of	010/	900/	900/	000/	0.60/	0.60/	000/	000/			
90% in 12 months	91%	89%	89%	88%	86%	86%	90%	90%			
98% in 18 months 100% in 24 months	97% 99%	97% 99%	99% 100%	97% 100%	95% 99%	94% 98%	97% 99%	98% 100%			
	99%	77 %	100%	100%	77 %	70%	77%	100%			
Domestic											
Age (days)	1.5.5	120	1.00	100	1.55	1.40	150	1.70			
50% Cases Resolved by Day	155	139	169	190	157	149	153	170			
90% Cases Resolved by Day	405	379	386	411	435	400	405	383			
Comparison with Court Standard of 90% in 8 months	64%	67%	65%	62%	67%	71%	66%	64%			
98% in 10 months	73%	77%	76%	74%	75%	71%	75%	77%			
100% in 14 months	91%	92%	92%	90%	89%	92%	91%	93%			
Probate	7170	7270	7270	7070	0770	7270	7170	7570			
Age (days)											
50% Cases Resolved by Day	0	0	0	0	0	0	0	5			
90% Cases Resolved by Day	11	20	25	25	30	30	18	30			
Comparison with Court Standard of	- 11	20	23	23	50	50	10	50			
90% in 8 months	98%	97%	97%	97%	97%	98%	98%	99%			
98% in 18 months	99%	98%	98%	98%	97%	98%	99%	100%			
100% in 36 months	100%	99%	99%	98%	97%	98%	99%	100%			
Guardianship											
Age (days)											
50% Cases Resolved by Day	64	59	51	54	52	59	52	53			
90% Cases Resolved by Day	231	140	161	133	127	163	161	265			
Comparison with Court Standard of											
90% in 8 months	91%	95%	96%	96%	98%	93%	96%	90%			
98% in 18 months	95%	97%	100%	99%	99%	98%	99%	94%			
100% in 36 months	100%	97%	100%	99%	99%	99%	99%	97%			
Adoption											
Age (days)			20	20	20						
50% Cases Resolved by Day	77	54	38	30	38	35	36	70			
90% Cases Resolved by Day	344	207	262	274	227	156	257	231			
Comparison with Court Standard of 90% in 8 months	970/	90%	900/	970/	020/	050/	89%	93%			
98% in 10 months	87% 89%	90%	89% 92%	87% 92%	92% 95%	95% 98%	94%	93% 97%			
100% in 14 months	91%	97%	96%	99%	97%	99%	96%	100%			
	2170	2170	7070	<i>JJ</i> /0	2170	<i>)</i>	7070	10070			
Paternity											
Age (days)	120	140	150	161	121	121	152	275			
50% Cases Resolved by Day 90% Cases Resolved by Day	129 320	140 298	158 298	164 315	131 297	121 316	152 354	275 515			
Comparison with Court Standard of	320	270	270	313	271	310	334	313			
Comparison with Court Standard 01	700/	79%	79%	74%	79%	83%	76%	41%			
90% in 8 months							7 U 70	+1 70			
90% in 8 months 98% in 10 months	78% 85%	91%	93%	88%	90%	89%	87%	67%			

Table 3 (cont.) Age of Resolved Cases

			Age	of Cases a	at Resolution	on		
Reporting Category	Q3/18	Q4/18	Q1/19	Q2/19	Q3/19	Q4/19	Q1/20	Q2/20
ITA (civil commitment) *								
Age (days)								
50% Cases Resolved by Day	4	4	6	6	6	7	9	10
90% Cases Resolved by Day	22	20	59	24	22	27	32	30
Juvenile Dependency (DEP)								
Age (days)								
50% Cases Resolved by Day	103	116	128	105	116	211	198	190
90% Cases Resolved by Day	199	360	321	217	292	1056	618	517
Comparison with Court Standard of	0.40/	760/	700/	010/	9.60/	E 40/	660/	£ 50/
90% in 8 months 98% in 10 months	94% 99%	76% 89%	78% 87%	91% 93%	86% 90%	54% 62%	66% 78%	55% 71%
100% in 14 months	100%	91%	93%	94%	94%	73%	86%	71%
Juvenile Termination (TER)	10070	7170	7370	7470	7470	1370	0070	7770
Age (days)								
50% Cases Resolved by Day	157	150	161	171	171	190	83	390
90% Cases Resolved by Day	501	269	467	329	377	375	523	675
Comparison with Court Standard of								
90% in 8 months	67%	86%	64%	72%	74%	63%	80%	27%
98% in 10 months	75%	93%	81%	90%	80%	71%	80%	40%
100% in 14 months	84%	99%	87%	95%	95%	98%	83%	67%
Juv ARY/CHINS/OTHER								
Age (days)								
50% Cases Resolved by Day	63	34	30	30	41	50	66	89
90% Cases Resolved by Day	240	228	119	226	230	238	251	224
Comparison with Court Standard of 90% in 8 months	91%	95%	100%	96%	92%	91%	86%	93%
98% in 10 months	95%	100%	100%	98%	96%	91%	100%	93%
100% in 14 months	97%	100%	100%	100%	98%	95%	100%	93%
Juvenile Truancy*	2.,,							
Age (days)								
50% Cases Resolved by Day	305	289	366	378	468	327	406	489
90% Cases Resolved by Day	607	470	544	623	616	700	1112	919
Juvenile Offender								
Age (days)								
50% Cases Resolved by Day	116	115	122	116	140	140	133	147
90% Cases Resolved by Day	327	260	285	345	307	385	331	330
Comparison with Court Standard of								
90% in 4 months	52%	54%	49%	52%	43%	47%	47%	45%
98% in 6 months	71%	79%	68%	68%	66%	65%	54%	59%
100% in 9 months	86%	91%	88%	84%	84%	84%	82%	76%
Criminal RALJ								
Age (days)	247	331	364	233	216	302	331	314
50% Cases Resolved by Day 90% Cases Resolved by Day	247 444	519	588	493	500	716	490	632
Civil RALJ	444	J17	200	473	500	/10	470	032
Age (days) 50% Cases Resolved by Day	176	162	194	166	167	171	108	182
90% Cases Resolved by Day	333	386	291	259	210	324	323	250
7070 Cases Resolved by Day	333	300	271	437	210	344	J4J	230

^{*} No standard yet.

Table 4. Active Pending Caseload Statistics

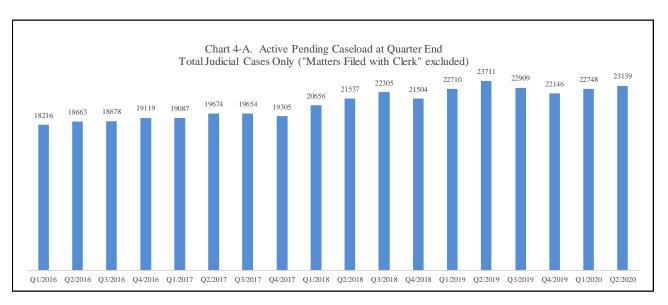
Reporting Category	Q3/18	Q4/18	Q1/19	Q2/19	Q3/19	Q4/19	Q1/20	Q2/20
Total (incl. RALJ)								
Previous Pending (+)	21537	22305	12750	12414	13168	13115	22146	22746
New Filing (+)	13094	12918	13218	13666	13041	12964	12475	8942
Resolved (-)	12698	12750	12414	13168	13115	13083	11629	8047
End Pending	22305	21504	22710	23711	22909	22146	22748	23139
Resolution Rate*	0.970	0.987	0.939	0.964	1.006	1.009	0.932	0.900
Criminal (excl. RALJ)	0.570	0.507	0.505	0.50.	1.000	1.007	0.502	0.500
,	3113	3247	3150	3176	3420	3579	3564	4188
Previous Pending (+) New Filing (+)	1460	1508	1362	1575	1928	1742	1628	1149
Resolved (-)	1281	1308	1302	1439	1519	1457	1427	574
End Pending	3247	3150	3176	3420	3579	3564	4188	5113
Resolution Rate*	0.877	0.926	1.008	0.914	0.788	0.836	0.877	0.500
Civil (excl. RALJ)	0.077	0.520	1.000	0.511	0.700	0.050	0.077	0.000
Previous Pending (+)	8026	8366	8243	8813	9135	8152	8576	8515
ě ,	5714	5308	5480	5373	5031	5318	4981	2959
New Filing (+) Resolved (-)	5749	5189	5093	5346	5391	5559	4671	2708
End Pending	8366	8243	8813	9135	8152	8576	8515	7900
Resolution Rate*	1.006	0.978	0.929	0.995	1.072	1.045	0.938	0.915
Domestic	1.000	0.270	0.727	0.223	1.072	1.0.10	0,,,,,	0.713
Previous Pending (+)	4683	4886	4381	4529	4478	4516	4384	4431
New Filing (+)	2035	4886 1694	1697	1863	1956	1764	4384 1682	1179
Resolved (-)	1826	2070	1564	1912	1903	1916	1507	1175
End Pending	4886	4381	4529	4478	4516	4384	4431	4511
Resolution Rate*	0.897	1.222	0.922	1.026	0.973	1.086	0.896	0.963
Probate								
Previous Pending (+)	1102	1161	1146	1235	1476	1545	690	778
New Filing (+)	1432	1569	1762	1820	1621	1601	1622	1613
Resolved (-)	1401	1503	1762	1808	1622	1572	1534	1508
End Pending	1161	1146	1235	1476	1545	690	778	869
Resolution Rate*	0.978	0.958	1.000	0.993	1.001	0.982	0.946	0.935
Guardianship								
Previous Pending (+)	380	371	409	509	377	429	235	240
New Filing (+)	213	246	200	170	189	147	180	175
Resolved (-)	227	177	165	178	156	157	157	147
End Pending	371	409	509	377	429	235	240	285
Resolution Rate*	1.066	0.720	0.825	1.047	0.825	1.068	0.872	0.840
Adoption								
Previous Pending (+)	170	171	174	197	205	196	184	220
New Filing (+)	102	126	97	139	133	114	119	74
Resolved (-)	101	112	78	131	136	127	79	59
End Pending	171	174	197	205	196	184	220	234
Resolution Rate*	0.990	0.889	0.804	0.942	1.023	1.114	0.664	0.797
Paternity								
Previous Pending (+)	252	256	225	246	242	253	251	239
New Filing (+)	138	102	125	140	137	124	101	53
Resolved (-)	132	129	107	146	129	129	98	27
End Pending	256	225	246	242	253	251	239	268
Resolution Rate*	0.957	1.265	0.856	1.043	0.942	1.040	0.970	0.509
ITA (civil commitment)								
Previous Pending (+)	191	310	283	206	201	246	288	263
New Filing (+)	1244	1259	1192	1254	1320	1219	1155	1267
Resolved (-)	1123	1144	1271	1259	1275	1175	1123	1116
End Pending	310	283	206	201	246	288	263	433
Resolution Rate*	0.903	0.909	1.066	1.004	0.966	0.964	0.972	0.881

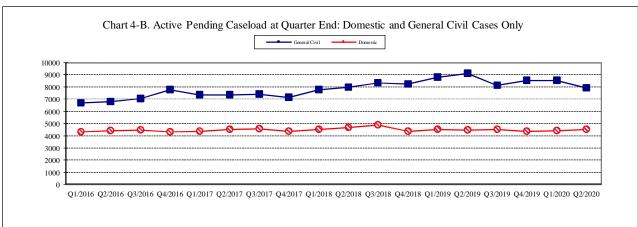
^{*} A value of "Resolution Rate" less than one indicates the resolution pace is slower than the filing pace.

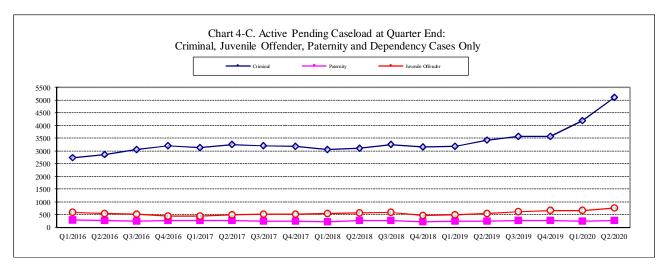
Table 4 (cont.) Active Pending Caseload Statistics

Reporting Category	Q3/18	Q4/18	Q1/19	Q2/19	Q3/19	Q4/19	Q1/20	Q2/20
Juvenile Dependency (DEP)								
Previous Pending (+)	406	411	434	428	590	587	647	638
New Filing (+)	186	193	199	227	193	192	133	112
Resolved (-)	181	145	201	142	190	155	137	65
End Pending	411	434	428	590	587	647	638	692
Resolution Rate*	0.973	0.751	1.010	0.626	0.984	0.807	1.030	0.580
Juvenile Termination (TER)								
Previous Pending (+)	209	231	244	260	241	248	277	297
New Filing (+)	85	82	74	39	45	67	62	64
Resolved (-)	63	71	58	58	34	37	40	15
End Pending	231	244	260	241	248	277	297	332
Resolution Rate*	0.741	0.866	0.784	1.487	0.756	0.552	0.645	0.234
Juv ARY/CHINS/OTHERS								
Previous Pending (+)	130	128	146	152	86	97	100	119
New Filing (+)	58	85	42	63	57	44	50	22
Resolved (-)	62	36	43	49	50	41	29	14
End Pending	128	146	152	86	97	100	119	128
Resolution Rate*	1.069	0.424	1.024	0.778	0.877	0.932	0.580	0.636
Juvenile Truancy								
Previous Pending (+)	2172	2017	2041	2313	2556	2244	2112	1976
New Filing (+)	45	461	659	620	109	318	448	45
Resolved (-)	206	420	386	377	424	445	548	497
End Pending	2017	2041	2313	2556	2244	2112	1976	1484
Resolution Rate*	4.578	0.911	0.586	0.608	3.890	1.399	1.223	11.044
Juvenile Offender								
Previous Pending (+)	554	595	464	479	539	614	647	659
New Filing (+)	335	241	276	333	273	239	268	216
Resolved (-)	305	320	261	278	250	245	232	132
End Pending	595	464	479	539	614	647	659	758
Resolution Rate*	0.910	1.328	0.946	0.835	0.916	1.025	0.866	0.611
Criminal RALJ								
Previous Pending (+)	111	118	126	133	129	136	140	147
New Filing (+)	34	28	42	27	33	44	34	6
Resolved (-)	27	21	35	32	26	41	22	39
End Pending	118	126	133	129	136	140	147	96
Resolution Rate*	0.794	0.750	0.833	1.185	0.788	0.932	0.647	6.560
Civil RALJ								
Previous Pending (+)	38	37	38	34	36	47	51	38
New Filing (+)	13	16	11	23	16	31	12	8
Resolved (-)	14	15	17	13	10	27	25	11
End Pending	37	38	34	36	47	51	38	36
Resolution Rate*	1.077	0.938	1.545	0.565	0.625	0.871	2.083	1.375

^{*} A value of "Resolution Rate" less than one indicates the resolution pace is slower than the filing pace.







Note: "General Civil" is specifically defined in this report. The category of "General Civil" does <u>not</u> include the following case types: domestic, probate, guardianship, adoption, paternity, mental illness, juvenile cases (dependency, at-risk youth, child-in-need of service), civil RALJ, and tax filings that don't require judicial resources ("matters filed with clerk"). Please check the Appendix for the cause codes in the "General Civil" category.

Table 5. Age of Pending Cases

Criminal (excl. RALJ): # of Cases 3247 3150 3176 3420 3579 3564 4148 511			Age of P	Pending Car	ses and # o	f Cases in 1	Each Age I	nterval	
Criminal (excl. RALJ): # of Cases 3247 3150 3176 3420 3879 3564 4148 511	Reporting Category	Q3/18	Q4/18	Q1/19	Q2/19	Q3/19	Q4/19	Q1/20	Q2/20
Median (50 percentile 124 132 135 107 95 105 92 105 90 90 90 90 90 90 90			3150	3176	3420	3579	3564	4148	5113
90 percentile	Age (days)								
## of Cases in Age Interval 0 - 60 days (0 - 2 months)								92	137
0 - 60 days		573	450	445	418	433	430	365	412
Color Colo		0.40	014	1022	1022	1220	1160	1710	1100
121 - 180 days (5 - 6 months) 455 483 415 440 390 473 513 85 518 181 - 270 days (>9 months) 734 759 759 747 726 719 693 119	· · · · · · · · · · · · · · · · · · ·								
High - 270 days (7 - 9 months)	• • • • • • • • • • • • • • • • • • • •								856
Section Sect	• • • • • • • • • • • • • • • • • • • •								840
Age (days) Median (50 percentile)									1190
Median (50 percentile 145 143 138 137 158 146 153 179	Civil (excl. RALJ): # of Cases	8366	8243	8813	9135	8152	8576	8515	7900
Median (50 percentile 145 143 138 137 158 146 153 179	Age (days)								
## of Cases in Age Interval 0 - 120 days		145	143	138	137	158		153	179
0 - 120 days (0 - 4 months)		502	405	426	433	418	399	420	484
121 - 240 days (5 - 8 months)		2	2=2=	2001	4050	2211	2000	2.102	2=4:
241 - 360 days (9 - 12 months) 395 1550 1263 1436 1430 1464 1388 135 361 - 540 days (13 - 18 months) 279 733 938 830 656 771 891 106 541 - 720 days (> 24 months) 115 194 275 303 307 202 228 36 5720 days (> 24 months) 89 133 155 160 173 160 168 19	•								2714
361 - 540 days	• • • • • • • • • • • • • • • • • • • •								
Section Sect	• ` ` ` ` ` ` ` ` ` ` ` ` ` ` ` ` ` ` `								1067
Note									365
Age (days) Median (50 percentile)									197
Median (50 percentile)	Domestic: # of Cases	4886	4381	4529	4478	4516	4384	4431	4511
Median (50 percentile)	Age (days)								
# of Cases in Age Interval 0 - 120 days (0 - 4 months) 121 - 240 days (5 - 8 months) 1298 1152 1188 969 1082 1105 1213 128 241 - 360 days (9 - 12 months) 606 627 618 569 476 569 593 78 361 - 540 days (13 - 18 months) 279 267 342 319 289 243 258 44 > 540 days (> 18 months) 342 331 364 369 366 380 377 11 Probate: # of Cases 1161 1146 1235 1476 1545 690 778 86 Age (days) Median (50 percentile) 465 480 517 517 570 347 298 23 90 percentile 1816 1623 1648 1612 1672 1640 1623 157 # of Cases in Age Interval 0 - 120 days (0 - 4 months) 151 108 146 1673 164 50 58 67 241 - 360 days (13 - 18 months) 152 177 191 196 162 65 63 63 63 64 63 64 65 63 66 65 63 66 65 63 66 65 63 66 65 63 66 65 63 66 65 63 66 65 63 66 65 63 66 65 63 66 65 63 66 65 65 63 66 65 65 65 65 65 65 65 65 65 65 65 65		125	136	145	118	117	131	144	172
0 - 120 days (0 - 4 months)	*	752	443	471	474	460	477	468	511
121 - 240 days (5 - 8 months) 1298 1152 1188 969 1082 1105 1213 128 241 - 360 days (9 - 12 months) 606 627 618 569 476 569 593 78 361 - 540 days (13 - 18 months) 279 267 342 319 289 243 258 44 254 238 254 248 254 248 258 248 258 248 258 248 258 248 258 248 258 248 258 248 258 248 258 248 258 248 258 248 258 248 258 248 258 248 258 248 258 248 258 248 258 248 258									
241 - 360 days (9 - 12 months) 606 627 618 569 476 569 593 78 361 - 540 days (13 - 18 months) 342 331 364 369 366 380 377 11 Probate:	• • • • • • • • • • • • • • • • • • • •								1581
361 - 540 days (13 - 18 months) 279 267 342 319 289 243 258 44 2540 days (> 18 months) 342 331 364 369 366 380 377 11 370 347 348 37	• • • • • • • • • • • • • • • • • • • •								
Name	• •								448
Probate: # of Cases 1161 1146 1235 1476 1545 690 778 866 Age (days) Median (50 percentile) 465 480 517 517 570 347 298 23 90 percentile 1816 1623 1648 1612 1672 1640 1623 157 # of Cases in Age Interval 0 - 120 days (0 - 4 months) 163 204 202 288 247 220 257 31 121 - 240 days (5 - 8 months) 151 108 146 160 173 83 109 13 241 - 360 days (9 - 12 months) 171 135 101 131 164 50 58 66 63 66 361 - 540 days (3 - 18 months) 152 177 191 196 162 65 63 66 5 40 days (> 18 months) 524 522 595 701 799 272 291 44 </td <td></td> <td></td> <td></td> <td></td> <td></td> <td></td> <td></td> <td></td> <td>115</td>									115
Median (50 percentile)		1161	1146	1235	1476	1545	690	778	869
Median (50 percentile)	Age (days)								
# of Cases in Age Interval 0 - 120 days (0 - 4 months)		465	480	517	517	570	347	298	230
0 - 120 days (0 - 4 months) 163 204 202 288 247 220 257 31 121 - 240 days (5 - 8 months) 151 108 146 160 173 83 109 13 241 - 360 days (9 - 12 months) 171 135 101 131 164 50 58 6 361 - 540 days (13 - 18 months) 152 177 191 196 162 65 63 6 > 540 days (> 18 months) 524 522 595 701 799 272 291 4 Guardianship: # of Cases 371 409 509 377 429 235 240 28 Age (days) Median (50 percentile) 124 125 118 177 241 133 139 12 90 percentile 742 612 650 741 797 881 976 102 # of Cases in Age Interval 0 - 120 days (0 - 4 months) 180 204 255 125 <td< td=""><td>1</td><td>1816</td><td>1623</td><td>1648</td><td>1612</td><td>1672</td><td>1640</td><td>1623</td><td>1574</td></td<>	1	1816	1623	1648	1612	1672	1640	1623	1574
121 - 240 days (5 - 8 months) 151 108 146 160 173 83 109 13 241 - 360 days (9 - 12 months) 171 135 101 131 164 50 58 66 361 - 540 days (13 - 18 months) 152 177 191 196 162 65 63 66 > 540 days (> 18 months) 524 522 595 701 799 272 291 4 Guardianship: # of Cases 371 409 509 377 429 235 240 28 Age (days) Median (50 percentile) 124 125 118 177 241 133 139 12 90 percentile 742 612 650 741 797 881 976 102 # of Cases in Age Interval 180 204 255 125 155 115 115 13 121 - 240 days (5 - 8 months) 51 58 84 117 57 24 32 3<		1.60	20.4	202	200	2.47	220	255	211
241 - 360 days (9 - 12 months) 171 135 101 131 164 50 58 66 361 - 540 days (13 - 18 months) 152 177 191 196 162 65 63 66 55 63 66 55 64 552 540 days (> 18 months) 524 522 595 701 799 272 291 47 528 540 days (> 18 months) 524 522 595 701 799 272 291 48 540 days (> 18 months) 524 522 595 701 799 272 291 291 49 540 540 540 540 540 540 540 540 540 540	•								311
361 - 540 days (13 - 18 months) 152 177 191 196 162 65 63 66 > 540 days (> 18 months) 524 522 595 701 799 272 291 4 Guardianship: # of Cases 371 409 509 377 429 235 240 28 Age (days) Median (50 percentile) 124 125 118 177 241 133 139 12 90 percentile 742 612 650 741 797 881 976 102 # of Cases in Age Interval 0 - 120 days (0 - 4 months) 180 204 255 125 155 115 115 13 121 - 240 days (5 - 8 months) 51 58 84 117 57 24 32 33 241 - 360 days (9 - 12 months) 53 39 43 32 98 25 8 1									69
> 540 days (> 18 months) 524 522 595 701 799 272 291 4 Guardianship: # of Cases 371 409 509 377 429 235 240 28 Age (days) Median (50 percentile) 124 125 118 177 241 133 139 12 90 percentile 742 612 650 741 797 881 976 102 # of Cases in Age Interval 0 - 120 days (0 - 4 months) 180 204 255 125 155 115 115 13 121 - 240 days (5 - 8 months) 51 58 84 117 57 24 32 33 241 - 360 days (9 - 12 months) 53 39 43 32 98 25 8 1									68
Age (days) Median (50 percentile) 124 125 118 177 241 133 139 129 90 percentile 742 612 650 741 797 881 976 102 # of Cases in Age Interval 0 - 120 days (0 - 4 months) 180 204 255 125 155 115 115 13 121 - 240 days (5 - 8 months) 51 58 84 117 57 24 32 33 241 - 360 days (9 - 12 months) 53 39 43 32 98 25 8 1									48
Median (50 percentile) 124 125 118 177 241 133 139 12 90 percentile 742 612 650 741 797 881 976 102 # of Cases in Age Interval 0 - 120 days (0 - 4 months) 180 204 255 125 155 115 115 13 121 - 240 days (5 - 8 months) 51 58 84 117 57 24 32 33 241 - 360 days (9 - 12 months) 53 39 43 32 98 25 8 1	Guardianship: # of Cases	371	409	509	377	429		240	285
Median (50 percentile) 124 125 118 177 241 133 139 12 90 percentile 742 612 650 741 797 881 976 102 # of Cases in Age Interval 0 - 120 days (0 - 4 months) 180 204 255 125 155 115 115 13 121 - 240 days (5 - 8 months) 51 58 84 117 57 24 32 33 241 - 360 days (9 - 12 months) 53 39 43 32 98 25 8 1	Age (days)								
# of Cases in Age Interval 0 - 120 days (0 - 4 months) 180 204 255 125 155 115 115 13 121 - 240 days (5 - 8 months) 51 58 84 117 57 24 32 3 241 - 360 days (9 - 12 months) 53 39 43 32 98 25 8 1		124		118	177				125
0 - 120 days (0 - 4 months) 180 204 255 125 155 115 115 13 121 - 240 days (5 - 8 months) 51 58 84 117 57 24 32 3 241 - 360 days (9 - 12 months) 53 39 43 32 98 25 8 1	*	742	612	650	741	797	881	976	1028
121 - 240 days (5 - 8 months) 51 58 84 117 57 24 32 3 241 - 360 days (9 - 12 months) 53 39 43 32 98 25 8 1									
241 - 360 days (9 - 12 months) 53 39 43 32 98 25 8 1									139
	•								39
-301 -10									19 19
									15

Table 5 (cont.). Age of Pending Cases

		Age of P	ending Ca	ses and # o	f Cases in	Each Age	Interval	
Reporting Category	Q3/18	Q4/18	Q1/19	Q2/19	Q3/19	Q4/19	Q1/20	Q2/20
Adoption: # of Cases	171	174	197	205	196	184	220	234
Age (days)								
Median (50 percentile)	129	136	149	159	198	291	225	274
90 percentile	607	522	612	691	795	887	966	1051
# of Cases in Age Interval								
0 - 120 days (0 - 4 months)	82	81	83	87	76	53	81	64
121 - 240 days (5 - 8 months)	30	37	44	41	32	30	31	42
241 - 360 days (9 - 12 months) 361 - 540 days (13 - 18 months)	17 32	9 31	23 13	21 13	30 17	22 30	18 37	27 25
> 540 days (> 18 months)	10	16	34	43	41	49	53	29
Paternity: # of Cases	256	225	246	242	253	251	239	268
Age (days)								
Median (50 percentile)	98	115	102	83	94	105	126	171
90 percentile	416	271	306	270	270	300	335	383
# of Cases in Age Interval								
0 - 120 days (0 - 4 months)	145	117	143	156	158	137	117	80
121 - 240 days (5 - 8 months)	76	74 25	61	57	58	69 25	75 29	112
241 - 360 days (9 - 12 months) 361 - 540 days (13 - 18 months)	18 11	25 6	26 11	11 13	22 9	25 10	12	43 23
> 540 days (> 18 months)	6	3	5	5	6	10	6	5
ITA (civil commitment): # of Cases	310	283	206	201	246	288	263	433
Age (days)								
Median (50 percentile)	46	28	13	18	14	20	56	53
90 percentile	339	179	220	307	371	420	511	540
# of Cases in Age Interval	266	211	1.00	140	100	210	150	205
0 - 120 days (0 - 4 months) 121 - 240 days (5 - 8 months)	266 23	211 57	169 17	149 24	188 10	219 14	179 27	295 63
> 240 days (> 8 months)	21	15	20	28	48	55	57	58
Juv Dependency (DEP): # of Cases	411	434	428	590	587	647	638	692
Age (days) Median (50 percentile)	157	139	118	150	194	195	242	284
90 percentile	570	510	571	631	713	784	847	916
# of Cases in Age Interval								
0 - 60 days (0 - 2 months)	109	126	135	139	112	121	84	64
61 - 120 days (3 - 4 months)	74	71	85	106	118	95	88	84
121 - 180 days (5 - 6 months)	55	64	40	76 75	48	82	86	67
181 - 270 days (7 - 9 months) > 270 days (> 9 months)	44 129	60 113	37 131	75 194	81 228	99 250	88 292	126 351
Juv Termination (TER): # of Cases	231	244	260	241	248	277	297	332
out reministion (1221). " of cuses								
Age (days)								
Median (50 percentile)	136	170	188	269	329	340	389	320
90 percentile # of Cases in Age Interval	563	508	555	646	738	809	879	935
0 - 60 days (0 - 2 months)	61	51	47	28	31	46	38	23
61 - 120 days (3 - 4 months)	42	40	40	23	18	30	32	49
121 - 180 days (5 - 6 months)	43	37	37	33	19	21	27	49
181 - 270 days (7 - 9 months)	28	47	45	38	37	15	30	30
> 270 days (> 9 months) ARY/CHINS/OTHER: # of Cases	57 128	69 146	91 152	119 86	143 97	165 100	170 119	181 128
	120	2.10		00	7.	100	117	123
Age (days) Median (50 percentile)	222	132	200	174	132	188	188	240
90 percentile	770	543	632	646	719	811	900	903
# of Cases in Age Interval	, , , ,	575	032	570	,1,	311	700	703
0 - 60 days (0 - 2 months)	24	42	30	33	28	20	27	16
61 - 120 days (3 - 4 months)	14	25	14	6	19	16	18	13
121 - 180 days (5 - 6 months)	7	16	28	5	7	11	13	25
181 - 270 days (7 - 9 months)	31	10	20	6	5	13	12	14
> 270 days (> 9 months)	52	53	60	36	38	40	49	60

Table 5 (cont.). Age of Pending Cases

		Age of P	ending Ca	ses and # o	f Cases in	Each Age l	Interval	
Reporting Category	Q3/18	Q4/18	Q1/19	Q2/19	Q3/19	Q4/19	Q1/20	Q2/20
Juvenile Truancy: # of Cases	2017	2041	2313	2556	2244	2112	1976	1484
Age (days)	222	270	200	104	251	200	215	221
Median (50 percentile) 90 percentile	223 661	278 615	290 688	194	251 706	300 769	315 718	321 747
# of Cases in Age Interval	001	615	088	613	/06	769	/18	/4/
0 - 60 days (0 - 2 months)	15	385	446	419	63	240	290	26
61 - 120 days (3 - 4 months)	211	383 80	446	419	248	70	259	108
121 - 180 days (5 - 6 months)	404	21	195	360	342	70 92	154	332
181 - 270 days (7 - 9 months)	678	482	31	367	585	425	88	250
> 270 days (> 9 months)	709	1073	1225	982	1006	1285	1185	768
	595	464	479	539		647	659	758
Juvenile Offender: # of Cases	595	404	479	539	614	647	059	758
Age (days)								
Median (50 percentile)	94	116	116	101	110	144	145	167
90 percentile	486	300	362	355	405	459	475	477
# of Cases in Age Interval								
0 - 60 days (0 - 2 months)	189	119	157	163	173	164	154	143
61 - 120 days (3 - 4 months)	168	125	88	138	151	124	148	138
121 - 180 days (5 - 6 months)	78	101	70	75	108	104	75	129
181 - 270 days (7 - 9 months)	53	56	80	55	71	124	106	107
> 270 days (> 9 months)	107	63	84	108	111	131	176	241
Criminal RALJ: # of Cases	118	126	133	129	136	140	147	96
Age (days)								
Median (50 percentile)	192	191	170	178	212	174	179	209
90 percentile	1130	577	592	683	706	609	643	432
# of Cases in Age Interval	1130	311	392	003	700	009	043	432
0 - 60 days (0 - 2 months)	25	21	25	17	25	30	24	10
61 - 120 days (3 - 4 months)	17	23	28	21	14	28	30	22
121 - 180 days (5 - 6 months)	12	16	16	29	17	15	20	32
181 - 270 days (7 - 9 months)	22	18	23	21	29	16	24	29
> 270 days (> 9 months)	42	48	41	41	51	51	49	10
Civil RALJ: # of Cases	37	38	34	36	47	51	38	36
Age (days)								
Median (50 percentile)	119	109	98	118	108	61	115	183
90 percentile	566	277	289	355	298	239	288	341
# of Cases in Age Interval								
0 - 60 days (0 - 2 months)	8	15	6	8	10	25	9	0
61 - 120 days (3 - 4 months)	11	6	16	10	14	10	14	10
121 - 180 days (5 - 6 months)	9	5	6	8	11	7	6	7
181 - 270 days (7 - 9 months)	4	8	2	6	4	5	5	13
> 270 days (> 9 months)	5	4	4	4	8	4	4	6

 $Table\ 6.\ Seattle\ vs.\ Regional\ Justice\ Center\ (KNT):\ Filing,\ Resolution,\ Pending\ Caseload\ (\%)$

	Q2	/19	Q3	/19	Q4	-/19	Q1	/20	Q2	/20
	SEA	KNT	SEA	KNT	SEA	KNT	SEA	KNT	SEA	KNT
Filings Total	64%	36%	64%	36%	64%	36%	63%	37%	71%	29%
(excl. filings with clerk)										
Criminal (excl. RALJ)	61%	39%	61%	39%	63%	37%	61%	39%	60%	40%
Civil (excl. RALJ)	56%	44%	55%	45%	55%	45%	54%	46%	62%	38%
Domestic	58%	42%	59%	41%	57%	43%	61%	39%	63%	37%
Probate	74%	26%	70%	30%	71%	29%	73%	27%	75%	25%
Guardianship	58%	42%	64%	36%	67%	33%	64%	36%	61%	39%
Adoption	65%	35%	72%	28%	68%	32%	70%	30%	81%	19%
Paternity	49%	51%	44%	56%	41%	59%	46%	55%	45%	55%
ITA (civil commitment)	100%	0%	100%	0%	100%	0%	100%	0%	100%	0%
Juv. Dependency (DEP)	62%	38%	56%	44%	69%	31%	62%	38%	80%	20%
Juv. Termination (TER)	69%	31%	64%	36%	61%	39%	63%	37%	63%	37%
Juvenile ARY/CHINS/Other	52%	48%	53%	47%	50%	50%	50%	50%	41%	59%
Juvenile Truancy	41%	59%	50%	50%	53%	47%	32%	68%	82%	18%
Juvenile Offender	100%	0%	100%	0%	100%	0%	100%	0%	100%	0%
Criminal RALJ	85%	15%	73%	27%	95%	5%	82%	18%	67%	33%
Civil RALJ	96%	4%	88%	13%	84%	16%	92%	8%	88%	12%
Resolution Total	63%	37%	63%	37%	62%	38%	62%	38%	70%	30%
(excl. filings with clerk)	0376	3170	0370	3770	0270	3070	0270	30 70	7070	30 70
Criminal (excl. RALJ)	59%	41%	58%	42%	58%	42%	58%	42%	59%	41%
Civil (excl. RALJ)	54%	46%	54%	46%	53%	42%	54%	46%	61%	39%
Domestic	58%	42%	58%	42%	59%	41%	58%	42%	63%	37%
Probate	75%	25%	71%	29%	71%	29%	74%	26%	73%	27%
		25% 39%		39%						
Guardianship	61%		61%		69%	31%	67%	33%	66%	34% 22%
Adoption	66%	34%	71%	29%	69%	31%	65%	35%	78%	
Paternity	48%	52%	40%	60%	58%	42%	42%	58%	30%	70%
ITA (civil commitment)	100%	0%	100%	0%	100%	0%	100%	0%	100%	0%
Juv. Dependency (DEP)	67%	33%	55%	45%	61%	39%	69%	31%	65%	35%
Juv. Termination (TER)	60%	40%	74%	26%	59%	41%	58%	43%	87%	13%
Juvenile ARY/CHINS/Other	35%	65%	56%	44%	59%	41%	66%	35%	36%	64%
Juvenile Truancy	33%	67%	50%	50%	41%	59%	51%	49%	62%	38%
Juvenile Offender	100%	0%	100%	0%	100%	0%	100%	0%	100%	0%
Criminal RALJ	88%	13%	88%	12%	88%	12%	82%	18%	77%	23%
Civil RALJ	77%	23%	100%	0%	89%	11%	84%	16%	91%	9%
Pending Total	62%	38%	63%	37%	63%	37%	63%	37%	64%	36%
(excl. filings with clerk)										
Criminal (excl. RALJ)	57%	43%	60%	40%	60%	40%	62%	38%	62%	38%
Civil (excl. RALJ)	63%	37%	65%	35%	66%	34%	64%	36%	65%	35%
Domestic	58%	42%	58%	42%	58%	42%	59%	41%	59%	41%
Probate	76%	24%	74%	26%	67%	33%	66%	34%	67%	33%
Guardianship	67%	33%	68%	32%	62%	38%	61%	39%	57%	43%
Adoption	66%	34%	66%	34%	66%	34%	69%	31%	71%	30%
Paternity	43%	57%	45%	55%	37%	63%	37%	63%	39%	61%
ITA (civil commitment)	100%	0%	100%	0%	100%	0%	100%	0%	100%	0%
Juv. Dependency (DEP)	58%	42%	59%	41%	60%	40%	59%	41%	61%	39%
Juv. Termination (TER)	66%	34%	65%	35%	64%	36%	65%	35%	66%	34%
Juvenile ARY/CHINS/Other	57%	43%	54%	46%	50%	50%	46%	54%	48%	52%
Juvenile Truancy	51%	49%	51%	49%	54%	46%	50%	50%	47%	53%
Juvenile Offender	100%	0%	100%	0%	100%	0%	100%	0%	100%	0%
Criminal RALJ	91%	9%	87%	13%	89%	11%	88%	12%	92%	8%
Civil RALJ	83%	17%	83%	17%	82%	18%	84%	16%	83%	17%

Table 7. Quarterly Utilization of Pro Tem Judges/Commissioners (1)

Category	Q1/18	Q2/18	Q3/18	Q4/18	Q1/19	Q2/19	Q3/19	Q4/19	Q1/20	Q2/20
Grand Total	1149	2132	1362	1850	1084	2814	1454	2023	1125	346
FTE Equivalent (2)	2.6	4.7	3.0	4.1	2.4	6.3	3.2	4.5	2.5	0.8
By Work Type										
Pro Tem Judge	139	357	164	274	179	498	248	503	148	71
Pro Tem Commissioner	1010	1775	1168	1576	905	2316	1206	1520	978	284
By Location										
KCCH	498	822	731	981	434	1602	632	919	378	197
MRJC	164	659	294	403	235	579	411	466	331	35
Juvenile	420	511	161	292	323	462	335	456	284	48
ITA	67	141	176	37	93	171	75	182	132	75
Other	0	0	0	136	0	0	0	0	0	0
By Calendar Type										
Criminal	15	63	24	145	10	133	54	145	42	24
Civil	0	0	0	0	0	0	0	0	0	0
Ex Parte	141	630	231	411	200	432	322	476	143	21
Family Law/Domestic	414	606	650	782	429	1377	588	661	482	167
Dependency	174	327	107	216	184	336	210	196	222	22
Juvenile Offender	32	123	46	57	124	81	95	230	58	27
BECCA	214	61	8	19	16	45	30	30	5	0
ITA	67	141	176	136	93	171	75	182	132	75
Juvenile Drug Court	0	0	0	0	0	0	0	0	0	0
Family Treatment Court	0	0	0	0	0	0	0	0	0	0
Plea Calendar	80	145	111	35	26	205	63	81	43	21
Status/Non-Compliance	0	11	0	0	0	0	0	5	0	0
Other or Unspecified	13	26	9	48	3	34	17	18	0	0
By Reason										
Vacation Backfill	448	738	621	233	121	390	187	345	85	190
Medical Backfill	138	197	137	1431	835	2144	1151	1475	926	46
Duty Time	280	470	320	15	42	63	32	127	62	69
Conference Coverage	14	37	0	134	86	217	84	76	53	0
Congestion	149	264	57	0	0	0	0	0	0	36
Vacancy Coverage	0	426	124	0	0	0	0	0	0	14
Other	120	1	104	37	0	0	0	0	0	0

Data for the most current quarter are incomplete at reporting time and will be updated in next quarterly report.

The Pro Tem hours are provided quarterly by the Administrative Services Department of King County Superior Court.

 ⁽¹⁾ This table is based on the time sheet for compensation
 (2) Judge FTE Equivalent = # of hours / [7.5 hours/day * 20 days/month * 3 months] = # of hours/450.

Table 8. Ex Parte and Family Law Hearings and Documents Signed

Ex Parte: Hearings Held and Documents Signed									
	2019Q3		20:	2019Q4		2020Q1		2020Q2	
	Hearings	Documents Signed	Hearings	Documents Signed	Hearings	Documents Signed	Hearings	Documents Signed	
KNT (EXP04/05)									
Civil	163	1148	248	1340	260	1190	65	312	
Domestic	299	1444	459	1465	360	1364	21	370	
Probate/Guardianship	194	572	271	276	220	271	192	64	
Adoption/Paternity	38	123	50	145	32	127	6	8	
Ex Parte Via Clerk (EXP06)		3152		3107		2681		3301	
KNT Subtotal	694	6439	1028	6333	872	5633	284	4055	
SEA (EXP01/02)									
Civil	207	965	326	1182	224	1020	118	703	
Domestic	311	1870	405	1992	252	1789	41	441	
Probate/Guardianship	517	1653	701	1771	542	1440	415	629	
Adoption/Paternity	46	267	45	247	37	197	27	47	
Ex Parte Via Clerk (EXP07)		6981		7270		6440		5369	
SEA Total	1081	11736	1477	12462	1055	10886	601	7189	
KNT/SEA Total	1775	18175	2505	18795	1927	16519	885	11244	

FAMILY	LAW:	Hearings	Held and	Documents	Signed
---------------	------	----------	----------	------------------	--------

	2019Q3		2019Q4		2020Q1		2020Q2	
	Hearings	Documents Signed	Hearings	Documents Signed	Hearings	Documents Signed	Hearings	Documents Signed
KNT (FAM02)								
Civil	479	914	670	958	556	878	268	605
Domestic	468	1285	622	1185	502	1621	40	401
Adoption/Paternity	63	507	84	440	84	488	8	142
KNT Subtotal	1010	2706	1376	2583	1142	2987	316	1148
SEA (FAM01)								
Civil	452	755	519	768	453	726	455	613
Domestic	434	1520	529	1663	428	1548	49	386
Adoption/Paternity	51	505	39	606	56	547	2	158
SEA Total	937	2780	1087	3037	937	2821	506	1157
KNT/SEA Total	1947	5486	2463	5620	2079	5808	822	2305

Appendix Glossary and Definition

Active Status

A case is active if it is not on suspense status (see Suspense Status).

Adoption and paternity Cases (case type 5)

ADP - Adoption

CFI - Confidential Intermediary

CHN - Confidential Change of Name

DIP - Disestablishment of Parentage

MDS - Modification/Support Only

MOD - Modification

MSC - Miscellaneous

OAA - Open Adoption Agreement

PAD - De Facto Parentage

PAG - Pre Birth Establish Parentage Genetic

PAS - Establish Parentage Gestational Surrogacy

PAT - Parentage

PPR - Initial Pre Placement Report

PRC - Parentage Rescission/Challenge

PUR - Parentage (URESA/UIFSA)

REL - Relinquishment

ROB - Relocation Objection

TER - Termination of Parental Rights

Case

A case is defined as a filing with an assigned case number.

Civil Cases (case type 2, no RALJ)

ALR - Administrative Law Review

ALRLI - L&I Administrative Law Review

AOD - Assurance of Discontinuance

ASB - Asbestos

ASP - Asbestos Personal Injury

ASW - Asbestos Wrongful Death

BAT - Petition to Appeal/Amend Ballot Title

CAA - Motion to Confirm/Compel Arbitration Award

CHN - Non Confidential Change of Name

COL - Collection

COM - Commercial

CON - Condemnation

CRP - Certificate of Restoration of Opportunity

CRR - Petition for Certificate of Rehabilitation

DOL - Appeal Licensing Revocation

DSF - Notice of Deposit of Surplus Funds from Trustee's Sale of Real Property

DVP - Domestic Violence

ECP - Enforcement of Canadian Protection Order

EOM - Emancipation of Minor

FOR - Foreclosure

FPO - Foreign Protection Order

FVL - Motion to Show Cause /Frivolous Lien

HAR - Unlawful Harassment

HSI - Application for Health & Safety Inspection

INJ - Injunction

IPL - Complaint for Interpleader

LUP - Land Use Petition

MAL - Other Malpractice

MED - Medical Malpractice

MER - Meretricious Relationships

MHA - Malicious Harassment

MSC - Miscellaneous

MST - Minor Settlement

MWP - Minor Work Permit

NJF - Non Judicial Filing

OSS - Petition to Issue Out of State Subpoena

PBC - Petition for Birth Certificate Change

PBJ - Petition for Justification /Bail Bond Company

PCC - Petition for Civil Commitment

PFA - Property Fairness Act

PIN - Personal Injury

PPT - Petition for Perpetuation of Testimony

PRA - Public Records Act

PRG - Property Damage /Gangs

PRP - Property Damage

PVO - Petition for Vehicle Ownership

QTI - Quiet Title

RCV - Petition to Appoint Receiver

RDR - Relief from Duty to Register

RFR - Restoration of Firearms Rights

RRC - Remove Restricted Covenant

SCA - Small Claims Appeal

SDR - School District /Required Action Plan

SER - Subdivision Election Process Law Review

SPC - Seizure of Property From Commission of a Crime

SPR - Seizure of Property Resulting From a Crime

STK - Stalking Protection

SXP - Sexual Assault Protection

TMV - Tort /Motor Vehicle

TSS - Petition for Approval of Transfer of Structured Settlement

TTO - Tort /Other

UND - Unlawful Detainer

VAP - Vulnerable Adult Protection Order

VEP - Voter Election Process Law Review

VVT - Victims of Motor Vehicle Theft /Civil Action

WDE - Wrongful Death

WHC - Writ of Habeas Corpus

WMW - Miscellaneous Writs

WRM - Writ of Mandamus

WRR - Writ of Restitution WRV - Writ of Review

XRP - Extreme Risk Protection Order

Civil Matters Filed with Clerk (case type 2)

ABJ - Abstract of Judgment

FJU - Foreign Judgment

TAX - Tax Warrants

TRJ - Transcript of Judgment

CFJ - Petition for Order Granting Judgment on Confession of udgment

Civil RALJ Cases (case type 2)

LCA - Lower Court Appeal /Civil

LCI - Lower Court Appeal /Infractions

Completion

A case is completed if dispositive document is filed with the court following resolution.

Criminal Cases (case type 1, no RALJ)

Adult criminal cases, excluding appeals from courts of limited jurisdiction. This reporting category includes the following crime categories within SCOMIS case type 1:

Homicide

Sex Crime

Robbery

Assault

Theft/Burglary

Motor Vehicle Theft Controlled Substance

Others

Criminal RALJ Cases (case type 1)

CRJ - Criminal RALJ

Domestic Cases (case type 3)

CIR - Committed Intimate Relationship

CUS - Child Custody

DIC - Dissolution w/ Children DIN - Dissolution no Children

DIS - Dissolution

DPC - Dissolution of Domestic Partnership w/ Children

Quarterly Report, 2nd Quarter 2020

DPN - Dissolution of Domestic Partnership /No Children

FJU - Out of State Support Registration /Foreign Judgment

INC - Annulment /Inv of Marriage w/ Children

IND - Annulment /Inv of Domestic Partnership w/ Children

INP - Invalidity, Domestic Partnership

INV - Annulment /Invalidity

MDS - Modification/Support Only

MOD - Modification

MSC - Miscellaneous

MWA - Mandatory Wage Assignment

OSC - Out of State Custody

PPS - Parenting Plan / Child Support

PSO - Petition for Entry of KC Support Order

RCV - Relative Child Visitation RIC - Reciprocal, Resp in County

ROB - Relocation /Objection

ROC - Reciprocal, Resp out of County

RVC - Relative Child Visits

SDC - Legal Separation, Domestic Partnership w/ Children

SEC - Legal Separation w/ Children

SEP - Legal Separation

SPD - Legal Separation, Domestic Partnership /No

Children

TSS - Structured Settlement

Jury Trial

A hearing is reported as a jury trial if the jury is impaneled.

Juvenile BECCA Cases (case type 7)

ARY - At Risk Youth

CNS - Child In Need Of Services

DDP - Developmental Disability

DGN - Dependency Guardianship

EFC - Extended Foster Care, Dependency

GFC - Guardianship Foster Children

RPR - Reinstatement of Parental Rights

RVS - Relative Visitation

TRU - Truancy

VYG - Vulnerable Youth Guardianship

Juvenile Dependency Cases (case type 7)

DEP - Dependency

TER - Termination of Parental Rights

Juvenile Offender Cases (case type 8)

Homicide

Sex Crime

Robbery

Assault

Theft/Burglary

Motor Vehicle Theft

Controlled Substance

Others

Involuntary Treatment Act Cases (case type 6)

Alcoholic Treatment (ALT)

ITA - Adult (MI)

ITA - Family (MIF)

ITA - Juvenile (MIJ)

Non-Jury Trial

A hearing is reported as a non-jury trial if an opening statement is made, waived, or reserved.

Pending Case

A case is defined as pending if it is unresolved and active (not in suspense).

Post-disposition Modifications

Petition to modify parenting plan after the resolution of the original case, based on the modification schedule.

Probate and Guardianship Cases (case type 5)

ABS - Absentee

AOS - Affidavit of Successor

ASE - Affidavit of Small Estate

DSC - Disclaimer

EST - Estate

FNW - Foreign Will

G/E - Guardianship/Estate

GDE - Guardianship of the Estate

GDN - Guardianship

GDP - Guardianship of the Person

LGD - Limited Guardianship

LGE - Limited Guardianship of the Estate

LGP - Limited Guardianship of the Person

MGD - Minor Guardianship

MSC - Miscellaneous

MST - Minor Settlement

NJB - Non Judicial Binding/TEDRA Agreement

NNC - Non Probate Notice to Creditor

POA - Petition for Relief (RCW 11.94) /Power of Attorney

RGR - Registration of Guardianship

RTR - Registration of Trust /Trust Situs

SNT - Special Needs Trust

TDR - Trust/Estate Dispute Resolution

TRS - Trust

WLL - Will Only

Resolution

A case is resolved if all issues in the complaint are fully adjudicated.

Suspended Case

A case is placed in suspense status from active status during the reporting period.

Suspense Status

A case is on suspense status if it is on warrant, appeal, stay, mediation, arbitration ("Deferred Prosecution" is not a suspense status, but is treated as a resolution).

Trial

A hearing set before a judge or jury in which all the issues in the case are meant to be resolved. A trial normally includes opening statements to the court or jury stating what evidence will show, introduction of witnesses and exhibits for direct and cross examination, final arguments to the court or jury in which counsel argue both the evidence and the law, and judgment by the court or jury stating what the facts of the case are and what law applies to the facts. In a jury case, it also includes the selection of the jury. A trial can be held for one or more cases. A single trial may be held to adjudicate more than one case (as defined above).