

King County Superior Court Quarterly Statistical Report

Fourth Quarter 2020

Department of Judicial Administration Prepared by: Shiquan Liao, Ph.D., Statistician

January 15, 2021

Report #: QTR-2020-04

Seattle: 516 Third Avenue Room E609 Seattle, WA 98104-2386 *Regional Justice Center:* 401 Fourth Avenue North Room 2C Kent, WA 98032-4429 *Juvenile Division:* 1211 East Alder Room 3015 Seattle, WA 98122-5598

Quarterly Report Summary

King County Superior Court

NOTE: Washington State Supreme Court orders related to the coronavirus pandemic, beginning March 2020, affect the statistics for the foreseeable future.

Highlights

- <u>Criminal Cases</u> -- The criminal filings in 2020 were lower than that in 2019, with an 11% decrease. The criminal filings (excluding RALJ) in 2020 were 5,877 cases. MRJC accounted for 43% of the total criminal filings in the court. The resolutions of criminal cases in 2020 were 4,085 cases, significantly lower than the filing volume in the same time period. The pending criminal caseload at the end of 2020 was 6,083 cases (excluding RALJ). Of the 6,083 pending criminal cases, 41% were the MRJC cases. The increase in pending criminal caseload is primarily due to the COVID-19 pandemic causing the court to suspend trials, to issue many fewer bench warrants and to postpone jury trials, thus keeping these cases in pending active status.
- <u>*Civil Cases.*</u> Filings in general civil cases (case type 2) in 2020 were significantly lower than that in 2019 (-28%) because of COV-19. The civil resolutions were low in the same time period, slightly lower than the filing volume. The pending civil caseload were 7,778 cases at the end of 2020, the lowest volume in three years. MRJC had 35% of the civil pending caseload at the end of 2020.
- *Domestic Cases.* Domestic case (case type 3) filings in 2020 were also significantly lower than that in 2019 (-15%), totaling 6,163 cases in 2020. The resolutions of domestic cases lagged slightly behind the filing volume in the same time period. The pending domestic caseload was 4,445 cases at the end of 2020, a normal pending volume with 41% being the MRJC cases.
- <u>ITA Cases</u>. The filings of ITA cases in 2020 increased slightly from that in 2019 (+3%) and reached a historical high, totaling 5,131 cases. However, the filing of ITA cases showed a flatter pattern after sharp increases in previous years. The pending ITA caseload at the end of 2020 was 321 cases.
- Juvenile Dependency/Termination (DEP/TER) and At-risk Youth (ARY)/Child-in-Need of Service (CHINS) Cases. In 2020, the filing volume in juvenile related cases showed a decreasing pattern when compared to that in 2019 in most categories: dependency filings down 46% (-46%), truancy filings down 71% (-71%), ARY/CHINS/Other filings down 9% (-9%), while termination filings up by 29% (+29%). At the end of 2020, there were 565 dependency cases, 382 termination cases, and 71 ARY/CHINS/Other cases pending resolution.
- <u>Juvenile Offender Cases</u>. The juvenile offender filings in 2020 were 788 cases, a 30% decrease from 2019 (-30%). The resolution pace for juvenile offender exceeded the filing pace in the same time period. At the end 2020, there were 572 juvenile offender pending cases.
- *Pro Tem Use.* In the four quarters of 2020, the daily Pro Tem use by the court was 2.5, 0.8, 2.3, and 5.1 FTEs, a low volume except in the 4th quarter.
- <u>Post-resolution Modifications (Table 1-A)</u>. In 2020, there were 575 post-resolution modifications filed (both parenting plan and relocation modifications).

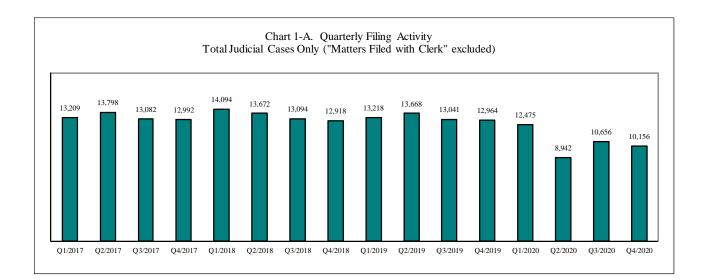
Table 1. Year-to-Date Filing Activity

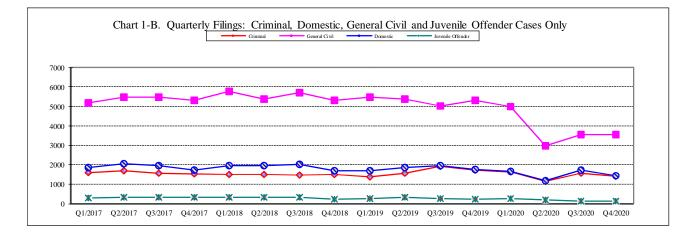
King County Superior Court

		ear-to-Date al Filing Ac				% of 2020 Total	
2016	2017	2018	2019	2020	Cases	Percentage	Filing ⁽²⁾
51472 51472	53115 53115	53835 53835	52889 52889	43103	-9786	-19%	
6632	6441	5989	6607 6607	5877	-730	-11%	13.6%
21222	21517	22217	21202	15352	-5850	-28%	35.6%
7512	7597	7640	7280	6163	-1117	-15%	14.3%
6073 6073	6418 6418	6382 6382	6804 6804	6766	-38	-1%	15.7%
1008 1008	949 949	977 977	706 706	725	+19	+3%	1.7%
458 458	546 546	445 445	483 483	431	-52	-11%	1.0%
528 528	539 539	512 512	526 526	340	-186	-35%	0.89
4152 4152	4694 4694	4910 4910	4985 4985	5131	+146	+3%	11.99
727 727	793 793	787 787	811 811	435	-376	-46%	1.19
219 219	304 304	344 344	225 225	291	+66	+29%	0.7%
247 247	245 245	293 293	206 206	187	-19	-9%	0.39
1222	1547 1547	1925 1925	1706 1706	501	-1205	-71%	1.29
1295 1295	1324 1324	1229 1229	1121 1121	788	-333	-30%	1.89
111	136 136	117	146	63	-83	-57%	0.29
66 66	65 65	68 68	81 81	53	-28	-35%	0.19
0740	10002	0026	10020	2784	7246	720/	
	51472 51472 6632 6632 21222 21222 7512 7512 7512 7512 7512 7512 6073 727 727 219 219 247 247 1222 1295 1295 111 111 111	and Annu 2016 2017 51472 53115 51472 53115 6632 6441 6632 6441 6632 6441 21222 21517 21222 21517 7512 7597 7512 7597 6073 6418 6073 6418 6073 6418 6073 6418 6073 6418 6073 6418 6073 6418 6073 6418 6073 6418 6073 6418 6073 6418 6073 6418 6073 6418 6073 6418 6073 6418 6073 6418 6073 6418 528 539 528 539 528 539 727 793 727 793<	and Annual Filing Ac 2016 2017 2018 51472 53115 53835 6632 6441 5989 6632 6441 5989 6632 6441 5989 21222 21517 22217 21222 21517 22217 7512 7597 7640 7512 7597 7640 6073 6418 6382 6073 6418 6382 6073 6418 6382 1008 949 977 1008 949 977 1008 949 977 1008 949 977 1008 949 977 1008 949 977 1008 949 977 1008 949 977 1008 949 977 1008 949 977 1008 949 977 219 304	and Annual Filing Activity (1) 2016 2017 2018 2019 51472 53115 53835 52889 51472 53115 53835 52889 6632 6441 5989 6607 6632 6441 5989 6607 6632 6441 5989 6607 21222 21517 22217 21202 7512 7597 7640 7280 7512 7597 7640 7280 7512 7597 7640 7280 7512 7597 7640 7280 7512 7597 7640 7280 6073 6418 6382 6804 1008 949 977 706 458 546 445 483 458 546 445 483 458 546 445 483 452 539 512 526 528 539	and Annual Filing Activity (i) 2016 2017 2018 2019 2020 51472 53115 53835 52889 43103 51472 53115 53835 52889 43103 6632 6441 5989 6607 5877 6632 6441 5989 6607 5877 21222 21517 22177 21022 15352 21222 21517 22217 2102 15352 7512 7597 7640 7280 6163 7512 7597 7640 7280 725 1008 949 977 706 725 1008 949 977 706 725 1008 949 977 706 725 1008 949 977 706 725 458 546 445 483 431 528 53	$\begin{tabular}{ c c c c c c c c c c c c c c c c c c c$	and Annual Filing Activity (i) (+ means "increase") 2016 2017 2018 2019 2020 Cases Percentage 51472 53115 53835 52889 43103 -9786 -19% 6632 6441 5989 6607 5877 -730 -11% 6632 6441 5989 6607 5877 -730 -11% 6632 6441 5989 6607 5877 -730 -11% 6632 6441 5989 6607 5877 -730 -11% 6632 6441 5989 6607 5877 -730 -11% 7512 7597 7640 7280 6163 -1117 -15% 6073 6418 6382 6804 6766 -38 -1% 1008 949 977 706 725 +19 +3% 528 539 512 526 340 -186 -35%

New filings only (based on filing date).
 New filings of each reporting category as percentage of "Year-to-Date Filing".

"Matters Filed with Clerk" not included in the "Total". (3)





* Note: "General Civil" is specifically defined in this report. The category of "General Civil" does <u>not</u> include the following case types: domestic, probate, guardianship, adoption, Parentage, ITA (civil commitment), juvenile cases (dependency, at-risk youth, child-in-need of service, civil RALJ, and tax filings that don't require judicial resources ("matters filed with clerk"). Please check the Appendix for the cause codes in the "General Civil" category.

			2018Q1	ſ		2018Q2			2018Q3			2018Q4			Year 2018	I
Location	Case Type	DMOD	DTBA	Total												
KNT	Domestic	207	25	232	193	50	243	168	33	201	134	22	156	702	130	832
	Parentage	15	3	18	11	6	17	16	3	19	8	1	9	50	13	63
KNT Total		222	28	250	204	56	260	184	36	220	142	23	165	752	143	895
SEA	Domestic	172	51	223	182	82	264	130	43	173	120	45	165	604	221	825
	Parentage	11	2	13	5	4	9	9	3	12	10	2	12	35	11	46
SEA Total		183	53	236	187	86	273	139	46	185	130	47	177	639	232	871
KNT/SEA Total		405	81	486	391	142	533	323	82	405	272	70	342	1391	375	1766
			2019Q1			2019Q2			2019Q3			2019Q4			Year 2019	
Location	Case Type	Reloc- ation	Parent Mod	Total	Reloc- ation	Parent Mod	Tota									
KNT	Domestic	6	66	72	15	53	68	18	64	82	5	60	65	44	243	287
	Parentage	0	11	11	0	9	9	1	14	15	0	15	15	1	49	50
KNT Total		6	77	83	15	62	77	19	78	97	5	75	80	45	292	337
SEA	Domestic	15	80	95	24	78	102	23	78	101	8	70	78	70	306	376
	Parentage	1	13	14	0	11	11	2	7	9	0	6	6	3	37	40
SEA Total		16	93	109	24	89	113	25	85	110	8	76	84	73	343	416
KNT/SEA Total		22	170	192	39	151	190	44	163	207	13	151	164	118	635	753
			2020Q1			2020Q2			2020Q3			2020Q4		Yea	ar 2020 (YT	D)
Location	Case Type	Reloc- ation	Parent Mod	Total												
KNT	Domestic	5	59	64	11	39	50	14	42	56	9	50	59	39	190	229
	Parentage	1	11	12	1	2	3	0	11	11	1	2	3	3	26	29
KNT Total		6	70	76	12	41	53	14	53	67	10	52	62	42	216	258
SEA	Domestic	17	69	86	19	42	61	26	55	81	20	52	72	82	218	300
	Parentage	1	7	8	1	2	3	1	3	4	0	2	2	3	14	17
SEA Total		18	76	94	20	44	64	27	58	85	20	54	74	85	232	317
KNT/SEA Total		24	146	170	32	85	117	41	111	152	30	106	136	127	448	575

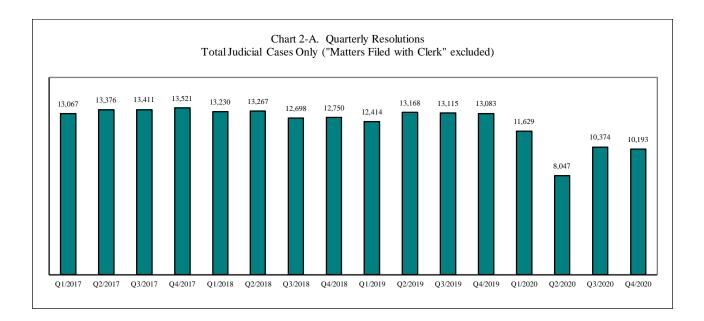
Table 1-A. Post-Resolution Modifications Filed (Domestic and Parentage Cases)

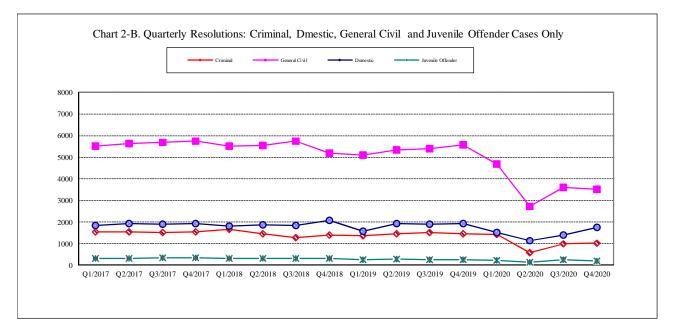
Table 2. Number of Cases Resolved and Resolution Category (%)

Reporting Category	Q1/19	Q2/19	Q3/19	Q4/19	Q1/20	Q2/20	Q3/20	Q4/20
Total Resolutions (excl. "Matters Filed with Clerk")	12414	13168	13115	13083	11629	8047	10374	10416
Criminal (excl. RALJ): # Resolved	1373	1439	1519	1457	1427	574	976	1015
Resolved by Jury Trial	2.6%	3.5%	2.1%	3.6%	2.6%	0.2%	0.6%	1.3%
Resolved by Non-Jury Trial	0.3%	0.5%	0.3%	0.4%	1.0%	1.7%	0.8%	0.6%
Resolved by Guilty Plea	77.9%	78.4%	78.1%	74.0%	72.0%	67.4%	69.5%	72.6%
Dismissal	18.6%	16.7%	19.4%	21.8%	24.2%	30.7%	29.1%	25.4%
Others	0.6%	0.8%	0.2%	0.2%	0.2%	0.0%	0.0%	0.1%
Civil: # Resolved	5093	5346	5391	5559	4671	2708	3608	3515
Resolved by Jury Trial	0.3%	0.5%	0.4%	0.3%	0.2%	0.0%	0.2%	0.2%
Resolved by Non-Jury Trial	0.2%	0.3%	0.5%	0.3%	0.1%	0.1%	0.1%	0.1%
Summary Judgment	1.4%	1.9%	2.2%	1.4%	1.3%	1.0%	1.2%	1.3%
Default/ Uncontested	30.5%	30.4%	29.8%	30.1%	32.3%	39.1%	40.8%	38.2%
Arbitration	3.8%	3.5%	3.3%	3.3%	3.2%	5.4%	6.3%	5.8%
Settlement/Dismissal	63.0%	59.2%	61.7%	60.0%	60.3%	53.3%	49.6%	53.0%
Closure by Clerk Others	0.0% 0.9%	3.2% 0.9%	1.2% 0.8%	3.7% 0.9%	1.8% 0.8%	0.0%	0.6%	0.3% 1.1%
						1.1%	1.1%	
Domestic: # Resolved	1564	1912	1903	1916	1507	1135	1405	1750
Resolved by Trial	3.2%	3.2%	2.8%	4.1%	3.1%	1.0%	2.9%	4.1%
Default/ Uncontested	9.3%	8.5%	8.9%	8.4%	9.6%	6.7%	9.0%	8.6%
Settlement /Dismissal	87.0%	87.3%	88.1%	86.3%	86.7%	92.2%	87.9%	86.8%
Closure by Clerk Others	0.0%	0.4%	0.1%	0.8%	0.3% 0.3%	0.0%	0.1%	0.1%
	0.5%	0.5%	0.1%	0.4%		0.2%	0.1%	0.3%
Probate: # Resolved	1762	1808	1622	1572	1534	1508	1634	1621
Personal Rep. Appointed	68.2%	71.8%	68.0%	67.7%	69.0%	73.2%	70.9%	70.8%
Dismissal	6.6%	6.2%	7.0%	7.8%	5.4%	6.2%	6.5%	6.8%
Closure by Clerk	0.0%	0.0%	0.0%	0.0%	0.1%	0.0%	0.0%	0.0%
Others	25.1%	22.0%	25.0%	24.6%	25.5%	20.6%	22.6%	22.5%
Guardianship: # Resolved	165	178	156	157	157	147	172	172
Guardian Appointed	80.6%	87.1%	86.5%	82.2%	80.9%	69.4%	71.5%	83.7%
Dismissal	18.2%	12.4%	11.5%	16.6%	18.5%	28.6%	21.5%	16.3%
Closure by Clerk	0.0%	0.0%	0.0%	0.0%	0.0%	0.0%	4.7%	0.0%
Others	1.2%	0.6%	1.9%	1.3%	0.6%	2.0%	2.3%	0.0%
Adoption: # Resolved	78	131	136	127	79	59	104	107
Resolved by Trial	0.0%	0.8%	0.0%	0.0%	0.0%	0.0%	0.0%	0.0%
Uncontested	12.8%	2.3%	9.6%	3.1%	7.6%	0.0%	3.8%	0.9%
Settlement /Dismissal	87.2%	96.9%	90.4%	96.1%	91.1%	98.3%	96.2%	98.1%
Closure by Clerk	0.0%	0.0%	0.0%	0.8%	0.0%	0.0%	0.0%	0.0%
Others	0.0%	0.0%	0.0%	0.0%	1.3%	1.7%	0.0%	0.9%
Parentage: # Resolved	107	146	129	129	98	27	96	96
Resolved by Trial	0.0%	1.4%	2.3%	0.8%	1.0%	0.0%	0.0%	4.2%
Summary Judgment	50.5%	50.7%	45.0%	44.2%	51.0%	33.3%	58.3%	42.7%
Default/ Uncontested	15.0%	19.2%	18.6%	12.4%	8.2%	3.7%	8.3%	19.8%
Settlement/Dismissal	34.6%	28.8%	34.1%	41.9%	39.8%	63.0%	32.3%	33.3%
Closure by Clerk	0.0%	0.0%	0.0%	0.0%	0.0%	0.0%	0.0%	0.0%
Others	0.0%	0.0%	0.0%	0.8%	0.0%	0.0%	1.0%	0.0%
ITA(civil commitment): # Resolved	1271	1259	1275	1175	1123	1116	1395	1206
Court Decision to Commit	53.5%	52.9%	53.6%	50.2%	47.9%	44.6%	41.9%	35.8%
Closed by Court	0.0%	0.0%	0.0%	0.0%	0.0%	0.0%	0.0%	0.0%
Dismissal	13.6%	12.8%	15.2%	18.6%	14.1%	13.6%	11.0%	10.5%
Others "Delivery of the Delivery of the Delive	32.9%	34.3%	31.2%	31.1%	38.0%	41.8%	47.1%	53.6%
Juv. Dependency: # Resolved	201	142	190	155	137	65	152	162
Finding of Dependency	82.6%	85.2%	64.7%	39.4%	48.2%	41.5%	50.0%	69.5%
Dismissal	17.4%	14.8%	34.7%	50.6%	50.4%	58.5%	49.3%	28.7%
Others	0.0%	0.0%	0.5%	0.0%	1.5%	0.0%	0.7%	1.8%

Table 2 (cont.). Number of Cases Resolved and Resolution Category (%)

Reporting Ca	tegory	Q1/19	Q2/19	Q3/19	Q4/19	Q1/20	Q2/20	Q3/20	Q4/20
Juv. Terminations:	# Resolved	58	58	34	37	40	15	63	43
Finding of Dependency		79.3%	84.5%	88.2%	64.9%	85.0%	60.0%	81.0%	97.7%
Dismissal		20.7%	15.5%	11.8%	35.1%	15.0%	40.0%	19.0%	2.3%
Others		0.0%	0.0%	0.0%	0.0%	0.0%	0.0%	0.0%	0.0%
ARY/CHINS/OTHER:	# Resolved	43	49	50	41	29	14	38	51
Approve of Petition		67.5%	63.2%	42.0%	39.0%	13.7%	28.6%	15.8%	58.7%
Dismissal		32.5%	36.7%	58.0%	61.0%	86.2%	71.4%	68.4%	41.3%
Others		0.0%	0.0%	0.0%	0.0%	0.0%	0.0%	0.0%	0.0%
Juvenile Truancy:	# Resolved	386	377	424	445	548	497	424	228
Approve of Petition		7.8%	8.2%	0.2%	0.2%	0.5%	0.2%	0.0%	0.4%
Dismissal		92.2%	91.8%	99.8%	99.8%	99.5%	99.8%	100%	99.6%
Others		0.0%	0.0%	0.0%	0.0%	0.0%	0.0%	0.0%	0.0%
Juvenile Offender:	# Resolved	261	278	250	245	232	132	251	191
Resolved by Trial (Fact Fin	ding)	1.5%	0.0%	0.0%	0.0%	2.2%	0.8%	0.4%	0.5%
Resolved by Guilty Plea		41.0%	34.9%	40.8%	39.6%	34.5%	31.3%	24.7%	31.9%
Dismissal		31.0%	41.7%	40.0%	36.9%	43.1%	47.0%	48.6%	48.2%
Deferred Disposition (DDS	/	11.5%	13.7%	14.8%	16.7%	11.2%	15.2%	19.5%	16.2%
Others (including Deferred	Prosecution)	14.9%	9.7%	4.4%	4.1%	9.1%	6.1%	6.8%	3.1%
Criminal RALJ:	# Resolved	35	32	26	41	22	39	40	26
RALJ Decision		68.6%	75.0%	65.4%	65.9%	86.4%	76.9%	75.0%	84.6
Dismissal		28.6%	18.8%	26.9%	19.5%	13.6%	20.5%	25.0%	11.5
Others		2.9%	6.3%	7.7%	14.6%	0.0%	2.6%	0.0%	3.8
Civil RALJ:	# Resolved	17	13	10	27	25	11	16	10
RALJ Decision		52.9%	46.2%	30.0%	37.0%	20.0%	45.5%	50.0%	90.0%
Dismissal		47.1%	53.8%	60.0%	46.1%	28.0%	45.5%	43.8%	0.0%
Others		0.0%	0.0%	10.0%	14.8%	52.0%	9.1%	6.3%	10.0%





Note: "General Civil" is specifically defined in this report. The category of "General Civil" does <u>not</u> include the following case types: domestic, probate, guardianship, adoption, Parentage, mental illness, juvenile cases (dependency, at-risk youth, child-in-need of service), civil RALJ, and tax filings that don't require judicial resources ("matters filed with clerk"). Please check the Appendix for the cause codes in the "General Civil" category.

Table 3. Age of Resolved Cases King County Superior Court

			Ag	ge of Cases a	at Resolution	ı		
Reporting Category	Q1/19	Q2/19	Q3/19	Q4/19	Q1/20	Q2/20	Q3/20	Q4/20
Criminal (excl. RALJ)								
Age (days)								
50% Cases Resolved by Day	144	127	109	104	118	112	179	216
90% Cases Resolved by Day	453	454	411	431	435	455	443	470
Comparison with Court Standard of								
90% in 4 months	43%	49%	53%	54%	51%	53%	34%	33%
98% in 6 months	59%	61%	66%	68%	66%	67%	51%	44%
100% in 9 months	76%	76%	79%	80%	80%	79%	70%	64%
Civil (excl. RALJ)								
Age (days)								
50% Cases Resolved by Day	54	58	62	64	42	73	91	88
90% Cases Resolved by Day	365	385	406	399	361	361	386	396
Comparison with Court Standard of	2004	000/	0.604	0.60/	0.004	0004	070/	0.504
90% in 12 months	89%	88%	86%	86%	90%	90%	87%	85%
98% in 18 months	99% 100%	97%	95% 99%	94%	97% 00%	98% 100%	97% 99%	96% 08%
100% in 24 months	100%	100%	99%	98%	99%	100%	99%	98%
Domestic								
Age (days)								
50% Cases Resolved by Day	169	190	157	149	153	170	224	213
90% Cases Resolved by Day	386	411	435	400	405	383	442	466
Comparison with Court Standard of	(50)	(20)	(70)	710/	(())	C 10/	520/	520/
90% in 8 months 98% in 10 months	65% 76%	62% 74%	67% 75%	71% 79%	66% 75%	64% 77%	53% 66%	53% 68%
100% in 14 months	70% 92%	74% 90%	7 <i>3</i> % 89%	79% 92%	73% 91%	93%	88%	87%
	9270	9070	0970	9270	9170	9370	8870	0770
Probate								
Age (days)	0	0	0	0	0	F	4	4
50% Cases Resolved by Day	0 25	0 25	0 30	0 30	0 18	5 30	4 34	4 35
90% Cases Resolved by Day Comparison with Court Standard of	25	25	50	50	18	50	54	55
90% in 8 months	97%	97%	97%	98%	98%	99%	99%	98%
98% in 18 months	98%	98%	97%	98%	99%	100%	99%	99%
100% in 36 months	99%	98%	97%	98%	99%	100%	100%	100%
Guardianship	2270	2010	2.1.4	,				
Age (days)								
50% Cases Resolved by Day	51	54	52	59	52	53	56	52
90% Cases Resolved by Day	161	133	127	163	161	265	458	133
Comparison with Court Standard of	101	100	127	100	101	200	100	100
90% in 8 months	96%	96%	98%	93%	96%	90%	81%	97%
98% in 18 months	100%	99%	99%	98%	99%	94%	93%	100%
100% in 36 months	100%	99%	99%	99%	99%	97%	100%	100%
Adoption								
Age (days)								
50% Cases Resolved by Day	38	30	38	35	36	70	52	40
90% Cases Resolved by Day	262	274	227	156	257	231	230	163
Comparison with Court Standard of								
90% in 8 months	89%	87%	92%	95%	89%	93%	91%	94%
98% in 10 months	92%	92%	95%	98%	94%	97%	94%	95%
100% in 14 months	96%	99%	97%	99%	96%	100%	97%	99%
Parentage								
Age (days)								
50% Cases Resolved by Day	158	164	131	121	152	275	239	246
90% Cases Resolved by Day	298	315	297	316	354	515	362	455
Comparison with Court Standard of		010		010		010		
90% in 8 months	79%	74%	79%	83%	76%	41%	50%	50%
98% in 10 months	93%	88%	90%	89%	87%	67%	81%	75%
100% in 14 months	100%	96%	93%	97%	95%	85%	95%	89%

Table 3 (cont.) Age of Resolved Cases

King County Superior Court

			Age	e of Cases a	at Resolution	on		
Reporting Category	Q1/19	Q2/19	Q3/19	Q4/19	Q1/20	Q2/20	Q3/20	Q4/20
ITA (civil commitment) *								
Age (days)								
50% Cases Resolved by Day	6	6	6	7	9	10	12	13
90% Cases Resolved by Day	59	24	22	27	32	30	53	48
Juvenile Dependency (DEP)								
Age (days)								
50% Cases Resolved by Day	128	105	116	211	198	190	203	245
90% Cases Resolved by Day	321	217	292	1056	618	517	455	636
Comparison with Court Standard of	=0.04		0.644					10.01
90% in 8 months	78%	91%	86%	54%	66%	55%	61%	49%
98% in 10 months	87%	93%	90%	62%	78%	71%	73%	61%
100% in 14 months	93%	94%	94%	73%	86%	77%	85%	75%
Juvenile Termination (TER)								
Age (days)	161	171	171	190	02	200	209	100
50% Cases Resolved by Day 90% Cases Resolved by Day	161 467	329	171 377	190 375	83 523	390 675	209 560	126 307
Comparison with Court Standard of	407	329	511	515	323	073	300	507
90% in 8 months	64%	72%	74%	63%	80%	27%	60%	61%
98% in 10 months	81%	90%	80%	03 <i>%</i> 71%	80%	40%	71%	88%
100% in 14 months	87%	95%	95%	98%	83%	67%	84%	93%
Juv ARY/CHINS/OTHER	0.75	2010		,			0.77	,
Age (days)								
50% Cases Resolved by Day	30	30	41	50	66	89	222	36
90% Cases Resolved by Day	119	226	230	238	251	224	362	339
Comparison with Court Standard of	117	220	250	250	231	224	502	557
90% in 8 months	100%	96%	92%	91%	86%	93%	66%	80%
98% in 10 months	100%	98%	96%	93%	100%	93%	76%	87%
100% in 14 months	100%	100%	98%	95%	100%	93%	97%	91%
Juvenile Truancy*								
Age (days)								
50% Cases Resolved by Day	366	378	468	327	406	489	521	383
90% Cases Resolved by Day	544	623	616	700	1112	919	826	601
Juvenile Offender								
Age (days)								
50% Cases Resolved by Day	122	116	140	140	133	147	204	230
90% Cases Resolved by Day	285	345	307	385	331	330	461	489
Comparison with Court Standard of								
90% in 4 months	49%	52%	43%	47%	47%	45%	24%	18%
98% in 6 months	68%	68%	66%	65%	54%	59%	39%	40%
100% in 9 months	88%	84%	84%	84%	82%	76%	68%	59%
Criminal RALJ								
Age (days)								
50% Cases Resolved by Day	364	233	216	302	331	314	280	316
90% Cases Resolved by Day	588	493	500	716	490	632	486	703
Civil RALJ								
Age (days)								
50% Cases Resolved by Day	194	166	167	171	108	182	189	264
90% Cases Resolved by Day	291	259	210	324	323	250	301	359

* No standard yet.

Table 4. Active Pending Caseload Statistics

King County Superior Court

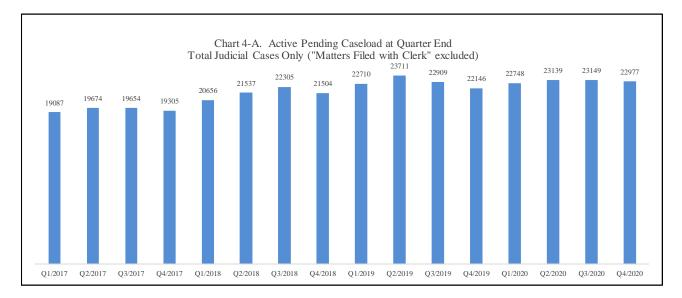
Reporting Category	Q1/19	Q2/19	Q3/19	Q4/19	Q1/20	Q2/20	Q3/20	Q4/20
Total (incl. RALJ)		~	~			~	~	~
Previous Pending (+)	12750	12414	13168	13115	22146	22746	23139	23149
New Filing (+)	13218	13666	13041	12964	12475	8942	10656	10156
Resolved (-)	12414	13168	13115	13083	11629	8047	10374	10193
End Pending	22710	23711	22909	22146	22748	23139	23149	22977
Resolution Rate*	0.939	0.964	1.006	1.009	0.932	0.900	0.974	1.004
Criminal (excl. RALJ)								
Previous Pending (+)	3150	3176	3420	3579	3564	4188	5113	5659
New Filing (+)	1362	1575	1928	1742	1628	1149	1579	1400
Resolved (-)	1373	1439	1519	1457	1427	574	976	1015
End Pending	3176	3420	3579	3564	4188	5113	5659	6083
Resolution Rate*	1.008	0.914	0.788	0.836	0.877	0.500	0.618	0.725
Civil (excl. RALJ)								
Previous Pending (+)	8243	8813	9135	8152	8576	8515	7900	7821
New Filing (+)	5480	5373	5031	5318	4981	2959	3571	3551
Resolved (-)	5093	5346	5391	5559	4671	2708	3608	3515
End Pending	8813	9135	8152	8576	8515	7900	7821	7778
Resolution Rate*	0.929	0.995	1.072	1.045	0.938	0.915	1.010	0.990
Domestic								
Previous Pending (+)	4381	4529	4478	4516	4384	4431	4511	4773
New Filing (+)	1697	1863	1956	1764	1682	1179	1728	1438
Resolved (-)	1564	1912	1903	1916	1507	1135	1405	1750
End Pending	4529	4478	4516	4384	4431	4511	4773	4445
Resolution Rate*	0.922	1.026	0.973	1.086	0.896	0.963	0.813	1.217
Probate		1005					0.40	
Previous Pending (+)	1146	1235	1476	1545	690	778	869	923
New Filing (+)	1762	1820	1621	1601	1622	1613	1690	1702
Resolved (-)	1762	1808	1622	1572	1534	1508	1634	1621
End Pending Resolution Rate*	1235 1.000	1476 0.993	1545 1.001	690 0.982	778 0.946	869 0.935	923 0.967	1023 0.952
	1.000	0.995	1.001	0.982	0.940	0.933	0.907	0.932
Guardianship Previous Pending (+)	409	509	377	429	235	240	285	281
New Filing (+)	200	170	189	429	180	175	174	179
Resolved (-)	165	178	156	147	157	147	174	172
End Pending	509	377	429	235	240	285	281	290
Resolution Rate*	0.825	1.047	0.825	1.068	0.872	0.840	0.989	0.961
Adoption								
Previous Pending (+)	174	197	205	196	184	220	234	237
New Filing (+)	97	139	133	114	119	74	101	132
Resolved (-)	78	131	136	127	79	59	104	107
End Pending	197	205	196	184	220	234	237	258
Resolution Rate*	0.804	0.942	1.023	1.114	0.664	0.797	1.030	0.811
Parentage	1							
Previous Pending (+)	225	246	242	253	251	239	268	249
New Filing (+)	125	140	137	124	101	53	90	94
Resolved (-)	107	146	129	129	98	27	96	96
End Pending	246	242	253	251	239	268	249	248
Resolution Rate*	0.856	1.043	0.942	1.040	0.970	0.509	1.067	1.021
ITA (civil commitment)	202	207	201	246	200	0.00	400	215
Previous Pending (+)	283	206	201	246	288	263	433	315
New Filing (+)	1192	1254	1320	1219	1155	1267	1369	1225
Resolved (-)	1271	1259	1275	1175	1123	1116	1395	1206
End Pending Resolution Rate*	206 1.066	201 1.004	246 0.966	288 0.964	263 0.972	433 0.881	315 1.019	321 0.984
Λεsolution Καίθ *	1.000	1.004	0.900	0.904	0.972	0.881	1.019	0.984

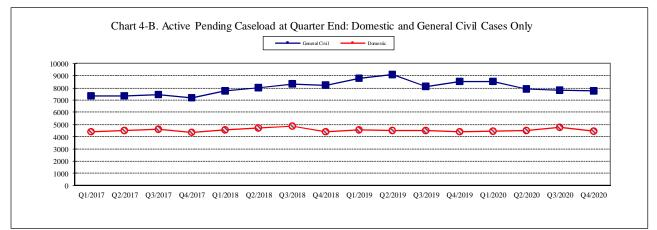
* A value of "Resolution Rate" less than one indicates the resolution pace is slower than the filing pace.

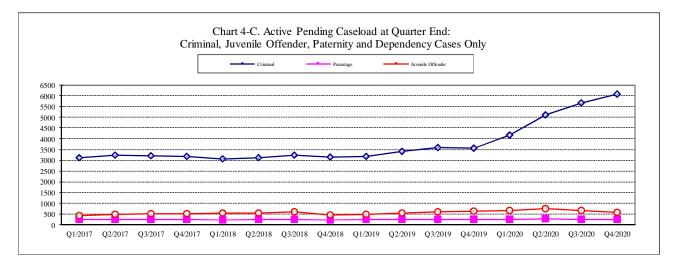
Reporting Cate	egory	Q1/19	Q2/19	Q3/19	Q4/19	Q1/20	Q2/20	Q3/20	Q4/20
Juvenile Dependency	v (DEP)								
Previous Pending	(+)	434	428	590	587	647	638	692	635
New Filing	(+)	199	227	193	192	133	112	99	117
Resolved	(-)	201	142	190	155	137	65	152	162
End Pending		428	590	587	647	638	692	635	467
Resolution Rate*		1.010	0.626	0.984	0.807	1.030	0.580	1.535	1.347
Juvenile Terminatio	n (TER)								
Previous Pending	(+)	244	260	241	248	277	297	332	341
New Filing	(+)	74	39	45	67	62	64	68	93
Resolved	(-)	58	58	34	37	40	15	63	43
End Pending	()	260	241	248	277	297	332	341	382
Resolution Rate*		0.784	1.487	0.756	0.552	0.645	0.234	0.926	0.462
Juv ARY/CHINS/O	THERS								
Previous Pending	(+)	146	152	86	97	100	119	128	115
New Filing	(+)	42	63	57	44	50	22	22	46
Resolved	(-)	43	49	50	41	29	14	38	51
End Pending		152	86	97	100	119	128	115	169
Resolution Rate*		1.024	0.778	0.877	0.932	0.580	0.636	1.727	1.179
Juvenile Truancy									
Previous Pending	(+)	2041	2313	2556	2244	2112	1976	1484	1042
New Filing	(+)	659	620	109	318	448	45	0	8
Resolved	(-)	386	377	424	445	548	497	424	228
End Pending		2313	2556	2244	2112	1976	1484	1042	832
Resolution Rate*		0.586	0.608	3.890	1.399	1.223	11.044	NA	28.500
Juvenile Offender									
Previous Pending	(+)	464	479	539	614	647	659	758	649
New Filing	(+)	276	333	273	239	268	216	147	136
Resolved	(-)	261	278	250	245	232	132	251	191
End Pending		479	539	614	647	659	758	649	572
Resolution Rate*		0.946	0.835	0.916	1.025	0.866	0.611	1.707	1.404
Criminal RALJ									
Previous Pending	(+)	126	133	129	136	140	147	96	77
New Filing	(+)	42	27	33	44	34	6	8	12
Resolved	(-)	35	32	26	41	22	39	40	26
End Pending		133	129	136	140	147	96	77	66
Resolution Rate*		0.833	1.185	0.788	0.932	0.647	6.560	5.000	2.167
Civil RALJ									
Previous Pending	(+)	38	34	36	47	51	38	36	32
New Filing	(+)	11	23	16	31	12	8	10	23
Resolved	(-)	17	13	10	27	25	11	16	10
End Pending	- *	34	36	47	51	38	36	32	43
Resolution Rate*		1.545	0.565	0.625	0.871	2.083	1.375	1.600	0.435

Table 4 (cont.) Active Pending Caseload Statistics King County Superior Court

* A value of "Resolution Rate" less than one indicates the resolution pace is slower than the filing pace.







Note: "General Civil" is specifically defined in this report. The category of "General Civil" does <u>not</u> include the following case types: domestic, probate, guardianship, adoption, Parentage, mental illness, juvenile cases (dependency, at-risk youth, child-in-need of service), civil RALJ, and tax filings that don't require judicial resources ("matters filed with clerk"). Please check the Appendix for the cause codes in the "General Civil" category.

Table 5. Age of Pending Cases

			Age of P	Pending Cas	ses and # o	f Cases in I	Each Age l	[nterval	
Reporting	g Category	Q1/19	Q2/19	Q3/19	Q4/19	Q1/20	Q2/20	Q3/20	Q4/20
Criminal (excl. RA	ALJ): # of Cases	3176	3420	3579	3564	4148	5113	5969	6083
Age (days)									
Median (50 perce	entile)	135	107	95	105	92	137	178	200
90 percentile		445	418	433	430	365	412	442	486
# of Cases in Age Inter									
0 - 60 days	(0 - 2 months)	1023	1232	1330	1169	1710	1188	1179	1159
61 - 120 days	(3 - 4 months)	524	592	724	789	747	1039	916	767
121 - 180 days	(5 - 6 months)	415	440	390	473	513	856	741	928
181 - 270 days	(7 - 9 months)	455	409	409	414	525	840	1214	937
> 270 days Civil (excl. RALJ)	(>9 months) : # of Cases	759 8813	747 9135	726 8152	719 8576	693 8515	1190 7900	1609 7821	2292 7778
CIVII (excl. KALJ)	: # of Cases	0015	9155	0152	8570	8515	7900	7821	///0
Age (days)	untile)	120	127	150	146	152	170	205	202
Median (50 perce 90 percentile	entile)	138 426	137 433	158 418	146 399	153 420	179 484	205 539	203 597
# of Cases in Age Inter	vol	420	455	418	399	420	464	559	397
0 - 120 days	(0 - 4 months)	3994	4078	3314	3808	3483	2714	2652	2689
	(5 - 8 months)	2188	2328	2292	2172	2357	2198	1902	1628
241 - 360 days	(9 - 12 months)	1263	1436	1430	1464	1388	1359	1523	1408
	(13 - 18 months)	938	830	656	771	891	1067	966	1052
	(19 - 24 months)	275	303	307	202	228	365	508	597
> 720 days	(>24 months)	155	160	173	160	168	197	270	404
Domestic:	# of Cases	4529	4478	4516	4384	4431	4511	4773	4445
Age (days)									
Median (50 perce	entile)	145	118	117	131	144	172	155	155
90 percentile		471	474	460	477	468	511	525	584
# of Cases in Age Inter	val								
0 - 120 days	(0 - 4 months)	2017	2252	2303	2087	1990	1581	2124	1817
121 - 240 days	(5 - 8 months)	1188	969	1082	1105	1213	1283	984	1091
	(9 - 12 months)	618	569	476	569	593	784	749	600
	(13 - 18 months)	342	319	289	243	258	448	462	431
> 540 days	(> 18 months)	364	369	366	380	377	415	454	506
Probate:	# of Cases	1235	1476	1545	690	778	869	923	1023
Age (days)									
Median (50 perce	entile)	517	517	570	347	298	230	296	295
90 percentile		1648	1612	1672	1640	1623	1574	1631	1618
# of Cases in Age Inter		202	200	0.17	220	257	211	205	222
0 - 120 days	(0 - 4 months) (5 - 8 months)	202 146	288 160	247 173	220 83	257 109	311 132	295 119	322 146
	(9 - 12 months)	140	131	175	83 50	58	132 69	119	97
2	(13 - 18 months)	101	196	164	50 65	63	68	91	107
> 540 days	(>18 months)	595	701	799	272	291	289	313	351
Guardianship:	# of Cases	509	377	429	235	291	285	281	290
Age (days) Modian (50 parad	untila)	110	177	241	122	120	105	126	207
Median (50 perce 90 percentile	anne)	118 650	177 741	241 797	133 881	139 976	125 1028	136 1121	207 121
# of Cases in Age Inter	vol	030	/41	191	001	970	1028	1121	121
0 - 120 days	(0 - 4 months)	255	125	155	115	115	139	55	11
	(5 - 8 months)	233 84	123	57	24	32	39	55 15	4
171 _ 7/10 dave	(J O IIIOIIIIIS)	04	11/	57	∠+	54	37	15	
121 - 240 days		12	20	0.8	25	Q	10	10	10
241 - 360 days	(9 - 12 months) (13 - 18 months)	43 57	32 27	98 33	25 19	8 28	19 19	10 70	48

Table 5 (cont.). Age of Pending Cases

		Age of P	Pending Ca	ses and # of	f Cases in	Each Age I	Interval	
Reporting Category	Q1/19	Q2/19	Q3/19	Q4/19	Q1/20	Q2/20	Q3/20	Q4/20
Adoption: # of Cases	197	205	196	184	220	234	237	258
Age (days)								
Median (50 percentile)	149	159	198	291	225	274	344	339
90 percentile	612	691	795	887	966	1051	1144	1226
# of Cases in Age Interval								
0 - 120 days (0 - 4 months)	83	87	76	53	81	64	73	89
121 - 240 days (5 - 8 months)	44	41	32	30	31	42	29	21
241 - 360 days (9 - 12 months) 261 - 540 days (12 - 18 months)	23	21	30	22	18	27	20	25
361 - 540 days (13 - 18 months) > 540 days (> 18 months)	13 34	13 43	17 41	30 49	37 53	25 29	27 88	26 97
Parentage: # of Cases	246	242	253	251	239	268	249	248
-								
Age (days) Median (50 percentile)	102	83	94	105	126	171	182	133
90 percentile	306	270	270	300	335	383	433	476
# of Cases in Age Interval	500	270	270	500	555	565	435	470
0 - 120 days (0 - 4 months)	143	156	158	137	117	80	100	108
121 - 240 days (5 - 8 months)	61	57	58	69	75	112	64	57
241 - 360 days (9 - 12 months)	26	11	22	25	29	43	45	34
361 - 540 days (13 - 18 months)	11	13	9	10	12	23	28	32
> 540 days (> 18 months)	5	5	6	10	6	5	12	17
ITA (civil commitment): # of Cases	206	201	246	288	263	433	315	321
Age (days)								
Median (50 percentile)	13	18	14	20	56	53	28	39
90 percentile	220	307	371	420	511	540	206	274
# of Cases in Age Interval								
0 - 120 days (0 - 4 months)	169	149	188	219	179	295	265	258
121 - 240 days (5 - 8 months) > 240 days (> 8 months)	17 20	24 28	10 48	14	27 57	63 58	23 27	27 36
Juv Dependency (DEP): # of Cases	428	<u> </u>	48 587	55 647	638	692	<u>635</u>	
Age (days)	110	150	104	105	242	204	240	270
Median (50 percentile)	118	150	194	195	242	284 916	349	372
90 percentile # of Cases in Age Interval	571	631	713	784	847	916	1009	955
0 - 60 days (0 - 2 months)	135	139	112	121	84	64	64	72
61 - 120 days ($3 - 4 months$)	85	106	112	95	88	84	65	47
120 days (5 - 6 months)	40	76	48	82	86	67	46	32
181 - 270 days (7 - 9 months)	37	75	81	99	88	126	59	47
> 270 days (>9 months)	131	194	228	250	292	351	401	269
Juv Termination (TER): # of Cases	260	241	248	277	297	332	341	382
Age (days)								
Median (50 percentile)	188	269	329	340	389	320	349	326
90 percentile	555	646	738	809	879	935	1018	1050
# of Cases in Age Interval								
0 - 60 days (0 - 2 months)	47	28	31	46	38	23	46	70
61 - 120 days (3 - 4 months)	40	23	18	30	32	49	26	31
121 - 180 days (5 - 6 months)	37	33	19	21	27	49	42	34
181 - 270 days (7 - 9 months)	45	38	37	15	30	30	39	42
> 270 days (>9 months)	91	119	143	165	170	181	188	205
ARY/CHINS/OTHER: # of Cases	152	86	97	100	119	128	115	169
Age (days)	200		100	100	100	a 10		
Median (50 percentile)	200	174	132	188	188	240	314	658
90 percentile	632	646	719	811	900	903	996	1178
# of Cases in Age Interval 0 - 60 days (0 - 2 months)	30	33	28	20	77	12	15	17
0 - 60 days (0 - 2 months) 61 - 120 days (3 - 4 months)	30 14	33 6	28 19	20 16	27 18	16 13	15 12	16 15
	14 28	6 5	19 7	10	18	13 25	12 6	15
[2] = [30] dave (5, 6 months)	- 20	.)	/	11	15	23	0	õ
121 - 180 days (5 - 6 months) 181 - 270 days (7 - 9 months)	20	6	5	13	12	14	24	7

Table 5 (cont.). Age of Pending Cases

		Age of F	Pending Ca	ses and # c	of Cases in	Each Age	Interval	
Reporting Category	Q1/19	Q2/19	Q3/19	Q4/19	Q1/20	Q2/20	Q3/20	Q4/20
Juvenile Truancy: # of Cases	2313	2556	2244	2112	1976	1484	1042	832
Age (days)								
Median (50 percentile)	290	194	251	300	315	321	300	359
90 percentile	688	613	706	769	718	747	575	675
# of Cases in Age Interval								
0 - 60 days (0 - 2 months)	446	419	63	240	290	26	.0	0
61 - 120 days (3 - 4 months)	416	428	248	70	259	108	20	0
121 - 180 days (5 - 6 months)	195	360	342	92	154	332	18	0
181 - 270 days (7 - 9 months)	31	367	585	425	88	250	414	35
> 270 days (>9 months)	1225	982	1006	1285	1185	768	590	797
Juvenile Offender: # of Cases	479	539	614	647	659	758	649	572
Age (days)								
Median (50 percentile)	116	101	110	144	145	167	211	241
90 percentile	362	355	405	459	475	477	567	665
# of Cases in Age Interval								
0 - 60 days (0 - 2 months)	157	163	173	164	154	143	110	96
61 - 120 days (3 - 4 months)	88	138	151	124	148	138	98	66
121 - 180 days (5 - 6 months)	70	75	108	104	75	129	88	55
181 - 270 days (7 - 9 months)	80	55	71	124	106	107	108	108
> 270 days (>9 months)	84	108	111	131	176	241	245	247
Criminal RALJ: # of Cases	133	129	136	140	147	96	77	66
Age (days)								
Median (50 percentile)	170	178	212	174	179	209	304	363
90 percentile	592	683	706	609	643	432	1204	1750
# of Cases in Age Interval								
0 - 60 days (0 - 2 months)	25	17	25	30	24	10	6	6
61 - 120 days (3 - 4 months)	28	21	14	28	30	22	5	11
121 - 180 days (5 - 6 months)	16	29	17	15	20	32	2	3
181 - 270 days (7 - 9 months)	23	21	29	16	24	29	18	3
> 270 days (> 9 months)	41	41	51	51	49	10	46	43
Civil RALJ: # of Cases	34	36	47	51	38	36	32	43
Age (days)								
Median (50 percentile)	98	118	108	61	115	183	221	122
90 percentile	289	355	298	239	288	341	434	459
# of Cases in Age Interval	-	C.	10	25	6	0	_	
0 - 60 days (0 - 2 months)	6	8	10	25	9	0	5	12
61 - 120 days (3 - 4 months)	16	10	14	10	14	10	5	9
121 - 180 days (5 - 6 months)	6	8	11	7	6	7	3	9
181 - 270 days (7 - 9 months)	2	6	4	5	5	13	6	0
> 270 days (>9 months)	4	4	8	4	4	6	13	13

Table 6. Seattle vs. Regional Justice Center (KNT): Filing, Resolution, Pending Caseload (%)

	Q4	/19	Q1/	/20	Q2	/20	Q3	/20	Q4	/20
	SEA	KNT	SEA	KNT	SEA	KNT	SEA	KNT	SEA	KNT
Filings Total	64%	36%	63%	37%	71%	29%	68%	32%	67%	33%
(excl. filings with clerk)										
Criminal (excl. RALJ)	63%	37%	61%	39%	60%	40%	56%	44%	51%	49%
Civil (excl. RALJ)	55%	45%	54%	46%	62%	38%	60%	40%	61%	39%
Domestic	57%	43%	61%	39%	63%	37%	61%	39%	60%	40%
Probate	71%	29%	73%	27%	75%	25%	72%	28%	74%	26%
Guardianship	67%	33%	64%	36%	61%	39%	68%	32%	65%	35%
Adoption	68%	32%	70%	30%	81%	19%	73%	27%	83%	17%
Parentage	41%	59%	46%	55%	45%	55%	40%	60%	53%	47%
ITA (civil commitment)	100%	0%	100%	0%	100%	0%	100%	0%	100%	0%
Juv. Dependency (DEP)	69%	31%	62%	38%	80%	20%	76%	24%	68%	32%
Juv. Termination (TER)	61%	39%	63%	37%	63%	37%	49%	52%	34%	66%
Juvenile ARY/CHINS/Other	50%	50%	50%	50%	41%	59%	55%	46%	49%	51%
Juvenile Truancy	53%	47%	32%	68%	82%	18%	NA	NA	49% 0%	100%
Juvenile Offender	100%	0%	100%	0%	100%	0%	100%	0%	100%	0%
Criminal RALJ	95%	5%	82%	18%	67%	33%	75%	25%	92%	8%
Civil RALJ	84%	16%	92%	8%	88%	12%	80%	20%	74%	26%
Resolution Total	62%	38%	62%	38%	70%	30%	68%	32%	69%	31%
(excl. filings with clerk)	0270	3070	0470	30 70	7070	3070	0070	3470	0770	51 /0
Criminal (excl. RALJ)	58%	42%	58%	42%	59%	41%	59%	41%	63%	37%
Civil (excl. RALJ)	53%	42%	54%	42% 46%	59% 61%	39%	59% 61%	41% 39%		
Domestic	53% 59%	41%	58%	40% 42%	63%	39%	61%	39% 39%	62%	38%
Probate	39% 71%	41% 29%	38% 74%	42% 26%	03% 73%	27%	72%	28%	60%	40%
	69%	29% 31%	67%	20% 33%	66%	34%	72% 58%	42%	73%	27%
Guardianship Adoption	69%	31%	65%	35% 35%	00% 78%	22%	58% 68%	42% 32%	64%	36%
	58%	42%	42%	53% 58%	30%	22% 70%	52%	48%	92%	8%
Parentage									44%	56%
ITA (civil commitment)	100% 61%	0% 39%	100% 69%	0% 31%	100% 65%	0% 35%	100% 62%	0% 38%	100%	0%
Juv. Dependency (DEP)									58%	42%
Juv. Termination (TER) Juvenile ARY/CHINS/Other	59% 59%	41% 41%	58% 66%	43% 35%	87% 36%	13% 64%	62% 40%	38% 61%	54%	47%
Juvenile Truancy	39% 41%	41% 59%	51%	33% 49%	50% 62%	38%	40% 40%	60%	41%	59%
Juvenile Offender	41% 100%	0%	100%	49%	100%	58% 0%	40% 100%	0%	52%	48%
	88%								100%	0%
Criminal RALJ		12%	82%	18%	77%	23%	93%	8%	89%	12%
Civil RALJ	89%	11%	84%	16%	91%	9%	88%	13%	90%	10%
Pending Total	63%	37%	63%	37%	64%	36%	63%	37%	63%	37%
(excl. filings with clerk)	600/	100/	(20)	200/	(20)	2004	C10 /	2004		
Criminal (excl. RALJ)	60%	40%	62%	38%	62%	38%	61%	39%	59%	41%
Civil (excl. RALJ)	66%	34%	64%	36%	65%	35%	65%	35%	65%	35%
Domestic	58%	42%	59%	41%	59%	41%	59%	41%	59%	41%
Probate	67%	33%	66%	34%	67%	33%	67%	33%	68%	32%
Guardianship	62%	38%	61%	39%	57%	43%	62%	38%	63%	37%
Adoption	66%	34%	69%	31%	71%	30%	73%	27%	71%	30%
Parentage	37%	63%	37%	63%	39%	61%	35%	65%	38%	63%
ITA (civil commitment)	100%	0%	100%	0%	100%	0%	100%	0%	100%	0%
Juv. Dependency (DEP)	60%	40%	59%	41%	61%	39%	63%	37%	64%	36%
Juv. Termination (TER)	64%	36%	65%	35%	66%	34%	63%	37%	57%	43%
Juvenile ARY/CHINS/Other	50%	50%	46%	54%	48%	52%	50%	50%	58%	42%
Juvenile Truancy	54%	46%	50%	50%	47%	53%	49%	51%	48%	52%
Juvenile Offender	100%	0%	100%	0%	100%	0%	100%	0%	100%	0%
Criminal RALJ	89%	11%	88%	12%	92%	8%	90%	10%	91%	9%
Civil RALJ	82%	18%	84%	16%	83%	17%	78%	22%	74%	26%

Category	Q3/18	Q4/18	Q1/19	Q2/19	Q3/19	Q4/19	Q1/20	Q2/20	Q3/20	Q4/20
Grand Total	1362	1850	1084	2814	1454	2023	1125	346	1045	2316
FTE Equivalent ⁽²⁾	3.0	4.1	2.4	6.3	3.2	4.5	2.5	0.8	2.3	5.1
By Work Type			1							
Pro Tem Judge	164	274	179	498	248	503	148	71	138	305
Pro Tem Commissioner	1168	1576	905	2316	1206	1520	978	284	907	2011
By Location										
KCCH	731	981	434	1602	632	919	378	197	580	1355
MRJC	294	403	235	579	411	466	331	35	225	543
Juvenile	161	292	323	462	335	456	284	48	184	277
ITA	176	37	93	171	75	182	132	75	56	142
Other	0	136	0	0	0	0	0	0	0	0
By Calendar Type										
Criminal	24	145	10	133	54	145	42	24	63	70
Civil	0	0	0	0	0	0	0	0	0	1
Ex Parte	231	411	200	432	322	476	143	21	144	371
Family Law/Domestic	650	782	429	1377	588	661	482	167	550	1267
Dependency	107	216	184	336	210	196	222	22	158	231
Juvenile Offender	46	57	124	81	95	230	58	27	26	42
BECCA	8	19	16	45	30	30	5	0	0	4
ITA	176	136	93	171	75	182	132	75	56	142
Juvenile Drug Court	0	0	0	0	0	0	0	0	0	0
Family Treatment Court	0	0	0	0	0	0	0	0	0	0
Plea Calendar	111	35	26	205	63	81	43	21	49	182
Status/Non-Compliance	0	0	0	0	0	5	0	0	0	0
Other or Unspecified	9	48	3	34	17	18	0	0	0	7
By Reason										
Vacation Backfill	621	233	121	390	187	345	85	190	96	1072
Medical Backfill	137	1431	835	2144	1151	1475	926	46	852	392
Duty Time	320	15	42	63	32	127	62	69	42	317
Conference Coverage	0	134	86	217	84	76	53	0	83	0
Congestion	57	0	0	0	0	0	0	36	0	429
Vacancy Coverage	124	0	0	0	0	0	0	14	0	63
Other	104	37	0	0	0	0	0	0	0	44

Table 7. Quarterly Utilization of Pro Tem Judges/Commissioners⁽¹⁾

This table is based on the time sheet for compensation
 Judge FTE Equivalent = # of hours / [7.5 hours/day * 20 days/month * 3 months] = # of hours/450.

Data for the most current quarter are incomplete at reporting time and will be updated in next quarterly report. The Pro Tem hours are provided quarterly by the Administrative Services Department of King County Superior Court.

Ex Parte: Hearings Held and Documents Signed											
	2020Q1		202	20Q2	202	20Q3	2020Q4				
	Hearings	Documents Signed	Hearings	Documents Signed	Hearings	Documents Signed	Hearings	Documents Signed			
KNT (EXP04/05)											
Civil	260	1190	65	312	100	466	120	547			
Domestic	360	1364	21	370	40	487	55	640			
Probate/Guardianship	220	271	192	64	302	236	305	227			
Adoption/Parentage	32	127	6	8	26	59	13	47			
Ex Parte Via Clerk (EXP06)		2681		3678		3224		3985			
KNT Subtotal	872	5633	284	4432	468	4472	493	5446			
SEA (EXP01/02)											
Civil	224	1020	118	703	122	732	186	700			
Domestic	252	1789	41	441	81	577	93	578			
Probate/Guardianship	542	1440	415	629	625	690	683	755			
Adoption/Parentage	37	197	27	47	54	96	81	185			
Ex Parte Via Clerk (EXP07)		6440		6358		7476		9015			
SEA Total	1055	10886	601	8178	882	8839	1043	10533			
KNT/SEA Total	1927	16519	885	12610	1350	13311	1536	15979			
F	AMILY	LAW: He	arings H	leld and I	Documen	ts Signed	1				
	2020Q1		202	20Q2	20	20Q3	2020Q4				
	Hearings	Documents Signed	Hearings	Documents Signed	Hearings	Documents Signed	Hearings	Documents Signed			
KNT (FAM02)											
Civil	556	878	268	605	817	766	917	1057			
Domestic	502	1621	40	401	242	680	331	889			
Adoption/Parentage	84	488	8	142	73	219	95	342			
KNT Subtotal	1142	2987	316	1148	1132	1665	1343	2288			
SEA (FAM01)											
Civil	453	726	455	613	394	986	699	846			
Domestic	428	1548	49	386	159	689	372	1058			
Adoption/Parentage	56	547	2	158	19	265	19	271			
SEA Total	937	2821	506	1157	572	1940	1090	2175			
KNT/SEA Total	2079	5808	822	2305	1704	3605	2433	4463			

Table 8. Ex Parte and Family Law Hearings and Documents Signed

Note: Ex Parte via Clerk documents signed include 3 components 1) EPVC e-signed orders; 2) documents signed with a minute; 3) orders signed through the Ex Parte/Family Law judge panel (beginning 2^{nd} quarter 2020 only).

Appendix Glossary and Definition

Active Status

A case is active if it is not on suspense status (see Suspense Status).

Adoption and Parentage Cases (case type 5)

ADP - Adoption

- CFI Confidential Intermediary
- CHN Confidential Change of Name
- DIP Disestablishment of Parentage MDS - Modification/Support Only
- MDS Modification/Suppor
- MOD Modification MSC - Miscellaneous
- OAA Open Adoption Agreement
- PAD De Facto Parentage
- PAG Pre Birth Establish Parentage Genetic
- PAS Establish Parentage Gestational Surrogacy
- PAT Parentage
- PPR Initial Pre Placement Report
- PRC Parentage Rescission/Challenge
- PUR Parentage (URESA/UIFSA)
- REL Relinquishment
- ROB Relocation Objection
- TER Termination of Parental Rights

Case

A case is defined as a filing with an assigned case number.

Civil Cases (case type 2, no RALJ)

- ALR Administrative Law Review ALRLI - L&I Administrative Law Review AOD - Assurance of Discontinuance ASB - Asbestos ASP - Asbestos Personal Injury ASW - Asbestos Wrongful Death BAT - Petition to Appeal/Amend Ballot Title CAA - Motion to Confirm/Compel Arbitration Award CHN - Non Confidential Change of Name COL - Collection COM - Commercial CON - Condemnation CRP - Certificate of Restoration of Opportunity CRR - Petition for Certificate of Rehabilitation DOL - Appeal Licensing Revocation DSF - Notice of Deposit of Surplus Funds from Trustee's Sale of Real Property DVP - Domestic Violence ECP - Enforcement of Canadian Protection Order EOM - Emancipation of Minor FOR - Foreclosure FPO - Foreign Protection Order FVL - Motion to Show Cause /Frivolous Lien HAR - Unlawful Harassment HSI - Application for Health & Safety Inspection INJ - Injunction IPL - Complaint for Interpleader LUP - Land Use Petition MAL - Other Malpractice MED - Medical Malpractice MER - Meretricious Relationships MHA - Malicious Harassment MSC - Miscellaneous MST - Minor Settlement MWP - Minor Work Permit NJF - Non Judicial Filing OSS - Petition to Issue Out of State Subpoena PBC - Petition for Birth Certificate Change PBJ - Petition for Justification /Bail Bond Company PCC - Petition for Civil Commitment
- PFA Property Fairness Act PIN - Personal Injury PPT - Petition for Perpetuation of Testimony PRA - Public Records Act PRG - Property Damage /Gangs PRP - Property Damage PVO - Petition for Vehicle Ownership QTI - Quiet Title RCV - Petition to Appoint Receiver RDR - Relief from Duty to Register RFR - Restoration of Firearms Rights RRC - Remove Restricted Covenant SCA - Small Claims Appeal SDR - School District /Required Action Plan SER - Subdivision Election Process Law Review SPC - Seizure of Property From Commission of a Crime SPR - Seizure of Property Resulting From a Crime STK - Stalking Protection SXP - Sexual Assault Protection TMV - Tort /Motor Vehicle TSS - Petition for Approval of Transfer of Structured Settlement TTO - Tort /Other UND - Unlawful Detainer VAP - Vulnerable Adult Protection Order VEP - Voter Election Process Law Review VVT - Victims of Motor Vehicle Theft /Civil Action WDE - Wrongful Death WHC - Writ of Habeas Corpus WMW - Miscellaneous Writs WRM - Writ of Mandamus WRR - Writ of Restitution WRV - Writ of Review

XRP - Extreme Risk Protection Order

Civil Matters Filed with Clerk (case type 2)

ABJ - Abstract of Judgment FJU - Foreign Judgment TAX - Tax Warrants TRJ - Transcript of Judgment CFJ - Petition for Order Granting Judgment on Confession of Judgment

Civil RALJ Cases (case type 2)

LCA - Lower Court Appeal /Civil LCI - Lower Court Appeal /Infractions

Completion

A case is completed if dispositive document is filed with the court following resolution.

Criminal Cases (case type 1, no RALJ)

Adult criminal cases, excluding appeals from courts of limited jurisdiction. This reporting category includes the following crime categories within SCOMIS case type 1:

Homicide Sex Crime Robbery Assault Theft/Burglary Motor Vehicle Theft Controlled Substance Others

Criminal RALJ Cases (case type 1)

CRJ - Criminal RALJ

Domestic Cases (case type 3)

CIR - Committed Intimate Relationship CUS - Child Custody DIC - Dissolution w/ Children DIN - Dissolution no Children DIS - Dissolution DPC - Dissolution of Domestic Partnership w/ Children DPN - Dissolution of Domestic Partnership /No Children FJU - Out of State Support Registration /Foreign Judgment INC - Annulment /Inv of Marriage w/ Children IND - Annulment /Inv of Domestic Partnership w/ Children INP - Invalidity, Domestic Partnership INV - Annulment /Invalidity MDS - Modification/Support Only MOD - Modification MSC - Miscellaneous MWA - Mandatory Wage Assignment OSC - Out of State Custody PPS - Parenting Plan / Child Support PSO - Petition for Entry of KC Support Order RCV - Relative Child Visitation RIC - Reciprocal, Resp in County ROB - Relocation /Objection ROC - Reciprocal, Resp out of County RVC - Relative Child Visits SDC - Legal Separation, Domestic Partnership w/ Children SEC - Legal Separation w/ Children SEP - Legal Separation SPD - Legal Separation, Domestic Partnership /No Children TSS - Structured Settlement

Jury Trial

A hearing is reported as a jury trial if the jury is impaneled.

Juvenile BECCA Cases (case type 7)

- ARY At Risk Youth
- CNS Child In Need Of Services
- DDP Developmental Disability
- DGN Dependency Guardianship
- EFC Extended Foster Care, Dependency
- GFC Guardianship Foster Children
- RPR Reinstatement of Parental Rights
- **RVS** Relative Visitation
- TRU Truancy
- VYG Vulnerable Youth Guardianship

Juvenile Dependency Cases (case type 7)

- DEP Dependency
- TER Termination of Parental Rights

Juvenile Offender Cases (case type 8)

Homicide Sex Crime Robbery Assault Theft/Burglary Motor Vehicle Theft Controlled Substance Others

Involuntary Treatment Act Cases (case type 6)

Alcoholic Treatment (ALT) ITA - Adult (MI) ITA - Family (MIF) ITA - Juvenile (MIJ)

Non-Jury Trial

A hearing is reported as a non-jury trial if an opening statement is made, waived, or reserved.

Pending Case

A case is defined as pending if it is unresolved and active (not in suspense).

Post-disposition Modifications

Petition to modify parenting plan after the resolution of the original case, based on the modification schedule.

Probate and Guardianship Cases (case type 5)

ABS - Absentee AOS - Affidavit of Successor ASE - Affidavit of Small Estate DSC - Disclaimer EST - Estate FNW - Foreign Will G/E - Guardianship/Estate GDE - Guardianship of the Estate GDN - Guardianship GDP - Guardianship of the Person LGD - Limited Guardianship LGE - Limited Guardianship of the Estate LGP - Limited Guardianship of the Person MGD - Minor Guardianship MSC - Miscellaneous MST - Minor Settlement NJB - Non Judicial Binding/TEDRA Agreement NNC - Non Probate Notice to Creditor POA - Petition for Relief (RCW 11.94) /Power of Attorney RGR - Registration of Guardianship RTR - Registration of Trust /Trust Situs SNT - Special Needs Trust TDR - Trust/Estate Dispute Resolution TRS - Trust WLL - Will Only

Resolution

A case is resolved if all issues in the complaint are fully adjudicated.

Suspended Case

A case is placed in suspense status from active status during the reporting period.

Suspense Status

A case is on suspense status if it is on warrant, appeal, stay, mediation, arbitration ("Deferred Prosecution" is not a suspense status, but is treated as a resolution).

Trial

A hearing set before a judge or jury in which all the issues in the case are meant to be resolved. A trial normally includes opening statements to the court or jury stating what evidence will show, introduction of witnesses and exhibits for direct and cross examination, final arguments to the court or jury in which counsel argue both the evidence and the law, and judgment by the court or jury stating what the facts of the case are and what law applies to the facts. In a jury case, it also includes the selection of the jury. A trial can be held for one or more cases. A single trial may be held to adjudicate more than one case (as defined above).