

Barbara Miner
Director and Superior Court Clerk
(206) 296-9300 (206) 296-0100 TTY/TDD

King County Superior Court **Quarterly Statistical Report**

First Quarter 2021

Department of Judicial Administration Prepared by: Shiquan Liao, Ph.D., Statistician

April 15, 2021

Report #: QTR-2021-01

Quarterly Report Summary

King County Superior Court

NOTE: Washington State Supreme Court orders related to the coronavirus pandemic, beginning March 2020, affect the statistics for the foreseeable future.

Highlights

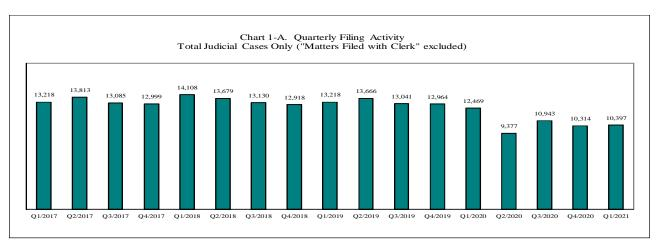
- <u>Criminal Cases</u> -- The criminal filings in the first quarter of 2021 were lower than that in 2020, with a 26% decrease (-26.4%). The criminal filings (excluding RALJ) in the first quarter of 2021 were 1,198 cases. MRJC accounted for 33% of the total criminal filings in the court. The number of resolutions of criminal cases in the first quarter of 2021 was 1,543 cases, higher than the filing volume in the same time period because of dismissals of a sizeable number of controlled substance cases due to the Blake decision from the Supreme Court. The pending criminal caseload at the end of the first quarter of 2021 was 6,024 cases (excluding RALJ). Of the 6,024 pending criminal cases, 42% were the MRJC cases. The large pending criminal caseload is primarily due to the COVID-19 pandemic causing the court to suspend trials and to issue many fewer bench warrants, thus keeping these cases in pending active status.
- <u>Civil Cases</u>. Filings in civil cases (case type 2) in the first quarter of 2021 were significantly lower than that in 2020 (-28%) because of COVID19. The civil resolutions were low in the same time period, slightly lower than the filing volume. The pending civil caseload was 7,719 cases at the end of the first quarter of 2021. MRJC had 36% of the civil pending caseload.
- <u>Domestic Cases</u>. Domestic case (case type 3) filings in the first quarter of 2021 were also lower than that in the same time period in 2020 (-9%), totaling 1,527 cases for the quarter. The resolutions of domestic cases matched the filing volume in the same time period. The pending domestic caseload was 4,446 cases at the end of the first quarter of 2021, with 42% being the MRJC cases.
- <u>ITA Cases</u>. The filings of ITA cases in 2021 continue to increase. A total of 1,313 ITA cases were filed in the first quarter of 2021, up by 13.7% from that in 2020 (+13.7%). The number of ITA cases remaining to be adjudicated at the end of the first quarter of 2021 was 453 cases.
- Juvenile Dependency/Termination (DEP/TER) and At-risk Youth (ARY)/Child-in-Need of Service (CHINS) Cases. In the first quarter of 2021, the filing volume in juvenile-related cases showed a decreasing pattern when compared to that in 2020 in most categories: dependency filings down by 16.5% (-16.5%), termination down by 25.8% (-25.8%), no truancy cases were filed. At the end of the first quarter of 2021, there were 382 dependency cases, 354 termination cases, and 156 ARY/CHINS/Other cases pending resolution.
- <u>Juvenile Offender Cases</u>. The juvenile offender filings in 2021 were extremely low. In the first quarter, there were only 127 offender cases filed, a 52.6% decrease from the same time period in 2020 (-52.6%). The resolution pace for juvenile offender cases exceeded the filing pace in the same time period. At the end of the first quarter of 2021, there were 572 juvenile offender pending cases.
- Pro Tem Use. In the first quarters of 2021, the daily Pro Tem use by the court was 2.2 FTEs, a low volume.
- **Post-resolution Modifications (Table 1-A).** In the first quarter of 2021, there were 158 post-resolution modifications filed (both parenting plan and relocation modifications).
- Active re-opened cases and family law modification cases (Table 4-A). At the end of first quarter of 2021, there were 297 active re-opened cases and 462 active family law modification cases.

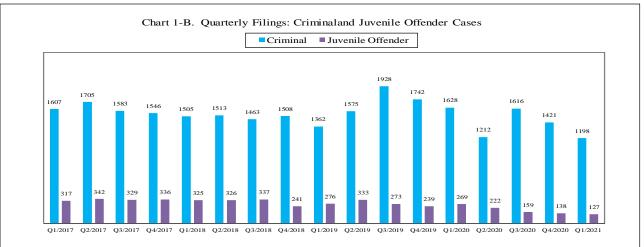
Table 1. Year-to-Date Filing Activity

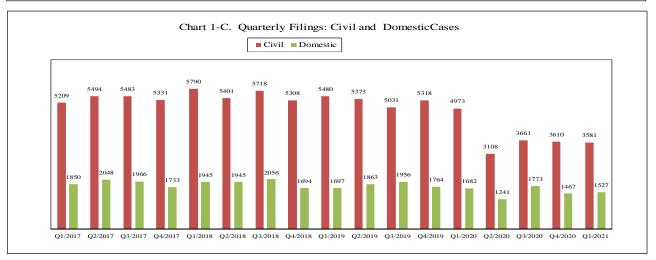
			-Date (Jan - al Filing Ac				21 change "increase")	% of 2021 Total
Reporting Category	2017	2018	2019	2020	2021	Cases	Percentage	Filing (2)
Total (incl. RALJ) Year-to-Date Filing Annual Filing	13209 53115	14094 53835	13218 52889	12475 43103	10397	-2078	-16.7%	
Criminal (excl. RALJ) Year-to-Date Filing Annual Filing	1606 6441	1505 5989	1362 6607	1628 5877	1198	-430	-26.4%	11.5%
Civil (excl. RALJ) Year-to-Date Filing Annual Filing	5204 21517	5792 22217	5480 21202	4981 15352	3581	-1400	-28.1%	34.4%
Domestic Year-to-Date Filing Annual Filing	1850 7597	1944 7640	1697 7280	1682 6163	1527	-155	-9.2%	14.7%
Probate Year-to-Date Filing Annual Filing	1783 6418	1686 6382	1762 6804	1622 6766	2015	+393	+24.2%	19.4%
Guardianship Year-to-Date Filing Annual Filing	228 949	258 977	200 706	180 725	204	+24	+13.3%	2.0%
Adoption Year-to-Date Filing Annual Filing	133 546	110 445	97 483	119 431	89	-30	-25.2%	0.9%
Parentage Year-to-Date Filing Annual Filing	131 539	120 512	125 526	101 340	103	+2	+2%	1.0%
ITA – Civil Commitment Year-to-Date Filing Annual Filing	1092 4694	1173 4910	1192 4985	1155 5131	1313	+158	+13.7%	12.6%
Juvenile Dependency (DEP) Year-to-Date Filing Annual Filing	210 793	216 787	199 811	133 435	111	-22	-16.5%	1.1%
Juvenile Termination (TER) Year-to-Date Filing Annual Filing	70 304	85 344	74 225	62 291	46	-16	-25.8%	0.4%
Juvenile ARY/CHINS/OTHERS Year-to-Date Filing Annual Filing	52 245	72 293	42 206	50 187	60	+10	+20%	0.6%
Juvenile Truancy Year-to-Date Filing Annual Filing	499 1547	767 1925	659 1706	448 501	0	-448	-100%	0%
Juvenile Offender Year-to-Date Filing Annual Filing	313 1324	322 1229	276 1121	268 788	127	-141	-52.6%	1.2%
Criminal RALJ Year-to-Date Filing Annual Filing	24 136	30 117	42 146	34 63	5	-27	-79.4%	0%
Civil RALJ Year-to-Date Filing Annual Filing	14 65	14 68	11 81	12 53	18	+6	+50%	0.2%
Matters Filed with Clerk (3) Year-to-Date Filing Annual Filing	2671 10903	2504 9036	2402 10030	2202 2784	485	-1717	-78%	

New filings only (based on filing date).
 New filings of each reporting category as percentage of "Year-to-Date Filing".

^{(3) &}quot;Matters Filed with Clerk" not included in the "Total".







* Note: "Civil" is specifically defined in this report. The category of "Civil" does <u>not</u> include the following case types: domestic, probate, guardianship, adoption, Parentage, ITA (civil commitment), juvenile cases (dependency, at-risk youth, child-in-need of service), civil RALJ, and tax filings that don't require judicial resources ("matters filed with clerk"). Please check the Appendix for the cause codes in the "General Civil" category.

Table 1-A. Post-Resolution Modifications Filed (Domestic and Parentage Cases)

		2019Q1	T		2019Q2			2019Q3			2019Q4			Year 2019	
Case Type	DMOD	DTBA	Total	DMOD	DTBA	Total	DMOD	DTBA	Total	DMOD	DTBA	Total	DMOD	DTBA	Total
Domestic	6	66	72	15	53	68	18	64	82	5	60	65	44	243	287
Parentage	0	11	11	0	9	9	1	14	15	0	15	15	1	49	50
	6	77	83	15	62	77	19	78	97	5	75	80	45	292	337
Domestic	15	80	95	24	78	102	23	78	101	8	70	78	70	306	376
Parentage	1	13	14	0	11	11	2	7	9	0	6	6	3	37	40
	16	93	109	24	89	113	25	85	110	8	76	84	73	343	416
	22	170	192	39	151	190	44	163	207	13	151	164	118	635	753
		2020Q1			2020Q2			2020Q3			2020Q4			Year 2020	
Case Type	Reloc- ation	Parent Mod	Total	Reloc- ation	Parent Mod	Total	Reloc- ation	Parent Mod	Total	Reloc- ation	Parent Mod	Total	Reloc- ation	Parent Mod	Total
Domestic	5	59	64	11	39	50	14	42	56	9	50	59	39	190	229
Parentage	1	11	12	1	2	3	0	11	11	1	2	3	3	26	29
	6	70	76	12	41	53	14	53	67	10	52	62	42	216	258
Domestic	17	69	86	19	42	61	26	55	81	20	52	72	82	218	300
Parentage	1	7	8	1	2	3	1	3	4	0	2	2	3	14	17
	18	76	94	20	44	64	27	58	85	20	54	74	85	232	317
	24	146	170	32	85	117	41	111	152	30	106	136	127	448	575
		2021Q1			2021Q2			2021Q3			2021Q4		Yea	ar 2021 (YT	ΓD)
Case Type	Reloc- ation	Parent Mod	Total	Reloc- ation	Parent Mod	Total	Reloc- ation	Parent Mod	Total	Reloc- ation	Parent Mod	Total	Reloc- ation	Parent Mod	Total
Domestic	12	52	64										12	52	64
Parentage	1	6	7										1	6	7
	13	58	71										13	58	71
Domestic	19	65	84										19	65	84
Parentage		3	3											3	3
	19	68	87										19	68	87
	32	126	158										32	126	158
	Domestic Parentage Domestic Parentage Case Type Domestic Parentage Case Type Domestic Parentage Domestic Parentage	Type DMOD Domestic 6 Parentage 1 Parentage 1 Parentage 1 Case Type Relocation Domestic 5 Parentage 1 Agrantage 1 Case Type 1 Domestic 17 Parentage 1 Case Type 1 Domestic 12 Parentage 1 Domestic 12 Parentage 1 Domestic 19 Parentage 19	Case Type DMOD DTBA Domestic 6 66 Parentage 0 11 6 77 Domestic 15 80 Parentage 1 13 16 93 10 10 Case Type Reloctation Parent Mod 10 Domestic 5 59 Parentage 1 11 6 70 70 Domestic 17 69 Parentage 1 7 18 76 7 24 146 146 Case Type Reloctation Parent Mod Domestic 12 52 Parentage 1 6 Domestic 12 52 Parentage 1 6 Parentage 1 6 Parentage 1 6 Parentage 1 6 Parentage 1	Case Type DMOD DTBA Total Domestic 6 66 72 Parentage 0 11 11 6 77 83 Domestic 15 80 95 Parentage 1 13 14 16 93 109 22 170 192 Case Type Reloctation Parent Mod Total Domestic 5 59 64 Parentage 1 11 12 Domestic 17 69 86 Parentage 1 7 8 18 76 94 24 146 170 Case Type Reloctation Parentage 7 Domestic 12 52 64 Parentage 1 65 84 Parentage 1 65 84 Parentage 1 65 84 Parentag	Case Type DMOD DTBA Total DMOD Domestic 6 66 72 15 Parentage 0 11 11 0 6 77 83 15 Domestic 15 80 95 24 Parentage 1 13 14 0 22 170 192 39 24 22 170 192 39 24 22 170 192 39 24 220 170 192 39 24 16 93 109 24 1 11 12 1 1 Parentage 1 11 12 1 1 6 70 76 12 Domestic 17 69 86 19 Parentage 1 7 8 1 Case Type Reloctation 7 8 1	Case Type DMOD DTBA Total DMOD DTBA Domestic 6 66 72 15 53 Parentage 0 11 11 0 9 6 77 83 15 62 Domestic 15 80 95 24 78 Parentage 1 13 14 0 11 16 93 109 24 89 22 170 192 39 151 2020Q1 2020Q2 Case Type Relocation Parent Mod Total Relocation Parent Mod Domestic 5 59 64 11 39 Parentage 1 11 12 1 2 Parentage 1 7 8 1 2 Parentage 1 7 8 1 2 Case Type Relocation Parent Mod Total	Case Type DMOD DTBA Total DMOD DTBA Total Domestic 6 66 72 15 53 68 Parentage 0 11 11 0 9 9 Domestic 15 80 95 24 78 102 Parentage 1 13 14 0 11 11 16 93 109 24 89 113 22 170 192 39 151 190 2020Q1 2020Q2 3 3 50 9 64 11 39 50 50 64 11 39 50 9 64 11 13 3 3 3 3 3 3 3 3 3	Domestic Case Type DMOD DTBA Total DMOD DTBA DMOD DTBA DMOD DMOD DTBA DMOD DMOD DTBA DMOD DMOD DTBA DMOD DMOD	Domestic Case DMOD DTBA Total DMOD DTBA Total DMOD DTBA DMOD DMOD DTBA DMOD D	Case Type	Case Type	Case Type	Case Type	Case DMOD DTBA Total DMOD DTBA DTBA DMOD DTBA DT	Case

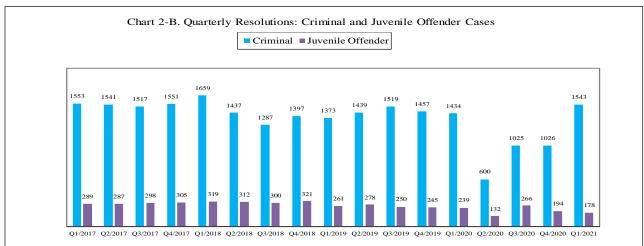
Table 2. Number of Cases Resolved and Resolution Category (%)

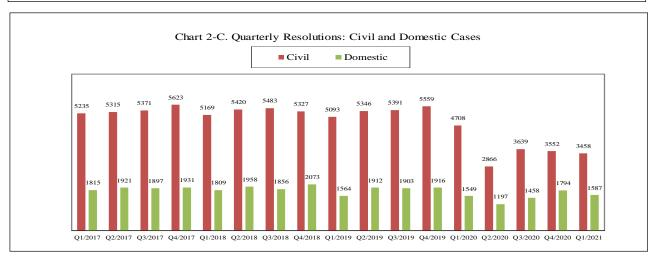
Reporting Category	Q2/19	Q3/19	Q4/19	Q1/20	Q2/20	Q3/20	Q4/20	Q1/21
Total Resolutions (excl. "Matters Filed with Clerk")	13168	13115	13083	11629	8047	10374	10416	10692
Criminal (excl. RALJ): # Resolved	1439	1519	1457	1427	574	976	1015	1543
Resolved by Jury Trial	3.5%	2.1%	3.6%	2.6%	0.2%	0.6%	1.3%	0.5%
Resolved by Non-Jury Trial	0.5%	0.3%	0.4%	1.0%	1.7%	0.8%	0.6%	0.6%
Resolved by Guilty Plea	78.4%	78.1%	74.0%	72.0%	67.4%	69.5%	72.6%	48.3%
Dismissal	16.7%	19.4%	21.8%	24.2%	30.7%	29.1%	25.4%	48.4%
Others	0.8%	0.2%	0.2%	0.2%	0.0%	0.0%	0.1%	2.3%
Civil: # Resolved	5346	5391	5559	4671	2708	3608	3515	3458
Resolved by Jury Trial	0.5%	0.4%	0.3%	0.2%	0.0%	0.2%	0.2%	0.6%
Resolved by Non-Jury Trial	0.3%	0.5%	0.3%	0.1%	0.1%	0.1%	0.1%	0.5%
Summary Judgment	1.9%	2.2%	1.4%	1.3%	1.0%	1.2%	1.3%	1.6%
Default/ Uncontested	30.4%	29.8%	30.1%	32.3%	39.1%	40.8%	38.2%	37.1%
Arbitration	3.5%	3.3%	3.3%	3.2%	5.4%	6.3%	5.8%	3.8%
Settlement/Dismissal	59.2%	61.7%	60.0%	60.3%	53.3%	49.6%	53.0%	53.8%
Closure by Clerk	3.2%	1.2%	3.7%	1.8%	0.0%	0.6%	0.3%	1.4%
Others	0.9%	0.8%	0.9%	0.8%	1.1%	1.1%	1.1%	1.3%
Domestic: # Resolved	1912	1903	1916	1507	1135	1405	1750	1587
Resolved by Trial	3.2%	2.8%	4.1%	3.1%	1.0%	2.9%	4.1%	4.5%
Default/ Uncontested	8.5%	8.9%	8.4%	9.6%	6.7%	9.0%	8.6%	6.9%
Settlement /Dismissal	87.3%	88.1%	86.3%	86.7%	92.2%	87.9%	86.8%	88.0%
Closure by Clerk	0.4%	0.1%	0.8%	0.3%	0.0%	0.1%	0.1%	0.2%
Others	0.5%	0.1%	0.4%	0.3%	0.2%	0.1%	0.3%	0.4%
Probate: # Resolved	1808	1622	1572	1534	1508	1634	1621	1850
Personal Rep. Appointed	71.8%	68.0%	67.7%	69.0%	73.2%	70.9%	70.8%	73.8%
Dismissal	6.2%	7.0%	7.8%	5.4%	6.2%	6.5%	6.8%	4.9%
Closure by Clerk	0.0%	0.0%	0.0%	0.1%	0.2%	0.0%	0.0%	0.0%
Others	22.0%	25.0%	24.6%	25.5%	20.6%	22.6%	22.5%	21.4%
Guardianship: # Resolved	178	156	157	157	147	172	172	145
Guardian Appointed Guardian Appointed	87.1%	86.5%	82.2%	80.9%	69.4%	71.5%	83.7%	82.1%
Dismissal	12.4%	11.5%	16.6%	18.5%	28.6%	21.5%	16.3%	16.6%
	0.0%	0.0%	0.0%	0.0%	0.0%	4.7%	0.0%	0.0%
Closure by Clerk Others	0.6%	1.9%	1.3%	0.6%	2.0%	2.3%	0.0%	1.4%
	131	136	1.3 70	79	59	104	107	78
Adoption: # Resolved								
Resolved by Trial	0.8%	0.0%	0.0%	0.0%	0.0%	0.0%	0.0%	1.3%
Uncontested	2.3%	9.6%	3.1%	7.6%	0.0%	3.8%	0.9%	0.0%
Settlement /Dismissal	96.9%	90.4%	96.1%	91.1%	98.3%	96.2%	98.1%	97.4%
Closure by Clerk Others	0.0% 0.0%	0.0% 0.0%	0.8% 0.0%	0.0% 1.3%	0.0% 1.7%	0.0% 0.0%	0.0% 0.9%	1.3% 0.0%
							0.9%	
Parentage: # Resolved	146	129	129	98	27	96	96	89
Resolved by Trial	1.4%	2.3%	0.8%	1.0%	0.0%	0.0%	4.2%	3.4%
Summary Judgment	50.7%	45.0%	44.2%	51.0%	33.3%	58.3%	42.7%	31.5%
Default/ Uncontested	19.2%	18.6%	12.4%	8.2%	3.7%	8.3%	19.8%	20.2%
Settlement/Dismissal	28.8%	34.1%	41.9%	39.8%	63.0%	32.3%	33.3%	44.9%
Closure by Clerk	0.0%	0.0%	0.0%	0.0%	0.0%	0.0%	0.0%	0.0%
Others	0.0%	0.0%	0.8%	0.0%	0.0%	1.0%	0.0%	0.0%
ITA(civil commitment): # Resolved	1259	1275	1175	1123	1116	1395	1206	1178
Court Decision to Commit	52.9%	53.6%	50.2%	47.9%	44.6%	41.9%	35.8%	36.3%
Closed by Court	0.0%	0.0%	0.0%	0.0%	0.0%	0.0%	0.0%	0.0%
Dismissal	12.8%	15.2%	18.6%	14.1%	13.6%	11.0%	10.5%	11.9%
Others	34.3%	31.2%	31.1%	38.0%	41.8%	47.1%	53.6%	51.8%
Juv. Dependency: # Resolved	142	190	155	137	65	152	162	134
Finding of Dependency	85.2%	64.7%	39.4%	48.2%	41.5%	50.0%	69.5%	63.4%
Dismissal	14.8%	34.7%	50.6%	50.4%	58.5%	49.3%	28.7%	35.8%
Others	0.0%	0.5%	0.0%	1.5%	0.0%	0.7%	1.8%	0.7%

Table 2 (cont.). Number of Cases Resolved and Resolution Category (%)

Reporting Categor	y	Q2/19	Q3/19	Q4/19	Q1/20	Q2/20	Q3/20	Q4/20	Q1/21
Juv. Terminations:	# Resolved	58	34	37	40	15	63	43	56
Finding of Dependency		84.5%	88.2%	64.9%	85.0%	60.0%	81.0%	97.7%	89.3%
Dismissal		15.5%	11.8%	35.1%	15.0%	40.0%	19.0%	2.3%	10.7%
Others		0.0%	0.0%	0.0%	0.0%	0.0%	0.0%	0.0%	0.0%
ARY/CHINS/OTHER:	# Resolved	49	50	41	29	14	38	51	75
Approve of Petition		63.2%	42.0%	39.0%	13.7%	28.6%	15.8%	58.7%	78.7%
Dismissal		36.7%	58.0%	61.0%	86.2%	71.4%	68.4%	41.3%	21.3%
Others		0.0%	0.0%	0.0%	0.0%	0.0%	0.0%	0.0%	0.0%
Juvenile Truancy:	# Resolved	377	424	445	548	497	424	228	285
Approve of Petition		8.2%	0.2%	0.2%	0.5%	0.2%	0.0%	0.4%	0.0%
Dismissal		91.8%	99.8%	99.8%	99.5%	99.8%	100%	99.6%	100.0%
Others		0.0%	0.0%	0.0%	0.0%	0.0%	0.0%	0.0%	0.0%
Juvenile Offender:	# Resolved	278	250	245	232	132	251	191	178
Resolved by Trial (Fact Finding)		0.0%	0.0%	0.0%	2.2%	0.8%	0.4%	0.5%	0.6%
Resolved by Guilty Plea		34.9%	40.8%	39.6%	34.5%	31.3%	24.7%	31.9%	34.8%
Dismissal		41.7%	40.0%	36.9%	43.1%	47.0%	48.6%	48.2%	48.3%
Deferred Disposition (DDSP)		13.7%	14.8%	16.7%	11.2%	15.2%	19.5%	16.2%	12.9%
Others (including Deferred Prosec	,	9.7%	4.4%	4.1%	9.1%	6.1%	6.8%	3.1%	3.4%
	# Resolved	32	26	41	22	39	40	26	26
RALJ Decision		75.0%	65.4%	65.9%	86.4%	76.9%	75.0%	84.6	84.6%
Dismissal		18.8%	26.9%	19.5%	13.6%	20.5%	25.0%	11.5	11.5%
Others		6.3%	7.7%	14.6%	0.0%	2.6%	0.0%	3.8	3.8%
	# Resolved	13	10	27	25	11	16	10	10
RALJ Decision		46.2%	30.0%	37.0%	20.0%	45.5%	50.0%	90.0%	20.0%
Dismissal		53.8%	60.0%	46.1%	28.0%	45.5%	43.8%	0.0%	60.0%
Others		0.0%	10.0%	14.8%	52.0%	9.1%	6.3%	10.0%	20.0%







Note: "Civil" is specifically defined in this report. The category of "Civil" does <u>not</u> include the following case types: domestic, probate, guardianship, adoption, Parentage, mental illness, juvenile cases (dependency, at-risk youth, child-in-need of service), civil RALJ, and tax filings that don't require judicial resources ("matters filed with clerk"). Please check the Appendix for the cause codes in the "General Civil" category.

Table 3. Age of Resolved Cases King County Superior Court

			Ag	ge of Cases a	at Resolution	ı		
Reporting Category	Q2/19	Q3/19	Q4/19	Q1/20	Q2/20	Q3/20	Q4/20	Q1/21
Criminal (excl. RALJ)								
Age (days)								
50% Cases Resolved by Day	127	109	104	118	112	179	216	222
90% Cases Resolved by Day	454	411	431	435	455	443	470	555
Comparison with Court Standard of								
90% in 4 months	49%	53%	54%	51%	53%	34%	33%	34%
98% in 6 months	61%	66%	68%	66%	67%	51%	44%	43%
100% in 9 months	76%	79%	80%	80%	79%	70%	64%	59%
Civil (excl. RALJ)								
Age (days)								
50% Cases Resolved by Day	58	62	64	42	73	91	88	90
90% Cases Resolved by Day	385	406	399	361	361	386	396	447
Comparison with Court Standard of								
90% in 12 months	88%	86%	86%	90%	90%	87%	85%	83%
98% in 18 months	97%	95%	94%	97%	98%	97%	96%	94%
100% in 24 months	100%	99%	98%	99%	100%	99%	98%	97%
Domestic			2 4 7 4					2.70
	ĺ							
Age (days) 50% Cases Pasalyad by Day	190	157	149	153	170	224	213	210
50% Cases Resolved by Day	411	435	400		383	442		
90% Cases Resolved by Day Comparison with Court Standard of	411	433	400	405	383	442	466	510
90% in 8 months	62%	67%	71%	66%	64%	53%	53%	56%
98% in 10 months	74%	75%	71%	75%	77%	55% 66%	68%	66%
100% in 14 months	90%	89%	92%	91%	93%	88%	87%	84%
	90%	09%	9270	9170	93%	0070	0 / 70	0470
Probate								
Age (days)								
50% Cases Resolved by Day	0	0	0	0	5	4	4	3
90% Cases Resolved by Day	25	30	30	18	30	34	35	27
Comparison with Court Standard of	0.504	0=44	0004	0004	0.004	0044	0004	000
90% in 8 months	97%	97%	98%	98%	99%	99%	98%	98%
98% in 18 months	98%	97%	98%	99%	100%	99%	99%	99%
100% in 36 months	98%	97%	98%	99%	100%	100%	100%	100%
Guardianship								
Age (days)								_
50% Cases Resolved by Day	54	52	59	52	53	56	52	54
90% Cases Resolved by Day	133	127	163	161	265	458	133	178
Comparison with Court Standard of	0.60/	000/	020/	0.60/	000/	010/	070/	000
90% in 8 months	96%	98%	93%	96%	90%	81%	97%	92%
98% in 18 months	99%	99%	98%	99%	94%	93%	100%	98%
100% in 36 months	99%	99%	99%	99%	97%	100%	100%	99%
Adoption								
Age (days)								
50% Cases Resolved by Day	30	38	35	36	70	52	40	106
90% Cases Resolved by Day	274	227	156	257	231	230	163	336
Comparison with Court Standard of	_							
90% in 8 months	87%	92%	95%	89%	93%	91%	94%	80%
98% in 10 months	92%	95%	98%	94%	97%	94%	95%	87%
100% in 14 months	99%	97%	99%	96%	100%	97%	99%	95%
Parentage								
Age (days)	ĺ							
50% Cases Resolved by Day	164	131	121	152	275	239	246	20
90% Cases Resolved by Day	315	297	316	354	515	362	455	48
Comparison with Court Standard of	ĺ							
90% in 8 months	74%	79%	83%	76%	41%	50%	50%	62%
98% in 10 months	88%	90%	89%	87%	67%	81%	75%	72%
100% in 14 months	96%	93%	97%	95%	85%	95%	89%	84%

Table 3 (cont.) Age of Resolved Cases

			Age	e of Cases a	at Resolution	on		
Reporting Category	Q2/19	Q3/19	Q4/19	Q1/20	Q2/20	Q3/20	Q4/20	Q1/21
ITA (civil commitment) *								
Age (days)								
50% Cases Resolved by Day	6	6	7	9	10	12	13	13
90% Cases Resolved by Day	24	22	27	32	30	53	48	42
Juvenile Dependency (DEP)								
Age (days)								
50% Cases Resolved by Day	105	116	211	198	190	203	245	150
90% Cases Resolved by Day	217	292	1056	618	517	455	636	573
Comparison with Court Standard of	0.10/	0.60/	5.40/	660/	550/	C10/	400/	650/
90% in 8 months 98% in 10 months	91%	86% 90%	54%	66%	55%	61% 73%	49%	65%
	93% 94%	90% 94%	62% 73%	78% 86%	71% 77%	73% 85%	61%	70% 81%
100% in 14 months	94%	94%	13%	86%	11%	83%	75%	81%
Juvenile Termination (TER) Age (days)								
50% Cases Resolved by Day	171	171	190	83	390	209	126	253
90% Cases Resolved by Day	329	377	375	523	675	560	307	514
Comparison with Court Standard of	32)	3,,	5,6	020	0,0	200	50.	51.
90% in 8 months	72%	74%	63%	80%	27%	60%	61%	48%
98% in 10 months	90%	80%	71%	80%	40%	71%	88%	66%
100% in 14 months	95%	95%	98%	83%	67%	84%	93%	77%
Juv ARY/CHINS/OTHER								
Age (days)								
50% Cases Resolved by Day	30	41	50	66	89	222	36	28
90% Cases Resolved by Day	226	230	238	251	224	362	339	231
Comparison with Court Standard of								
90% in 8 months	96%	92%	91%	86%	93%	66%	80%	91%
98% in 10 months	98%	96%	93%	100%	93%	76%	87%	95%
100% in 14 months	100%	98%	95%	100%	93%	97%	91%	96%
Juvenile Truancy*								
Age (days)								
50% Cases Resolved by Day	378	468	327	406	489	521	383	411
90% Cases Resolved by Day	623	616	700	1112	919	826	601	643
Juvenile Offender								
Age (days)								
50% Cases Resolved by Day	116	140	140	133	147	204	230	233
90% Cases Resolved by Day	345	307	385	331	330	461	489	510
Comparison with Court Standard of	520/	120/	470/	470/	450/	2.40/	100/	250/
90% in 4 months	52%	43%	47%	47%	45%	24% 39%	18% 40%	25% 39%
98% in 6 months 100% in 9 months	68% 84%	66% 84%	65% 84%	54% 82%	59% 76%	59% 68%	40% 59%	59% 62%
Criminal RALJ	0470	07/0	07/0	02/0	7070	0070	37/0	02/0
Criminai KALJ Age (days)								
50% Cases Resolved by Day	233	216	302	331	314	280	316	415
90% Cases Resolved by Day	493	500	716	490	632	486	703	708
Civil RALJ	.,,,		,,,,	.,,			, , , ,	.00
Age (days)								
50% Cases Resolved by Day	166	167	171	108	182	189	264	162
90% Cases Resolved by Day	259	210	324	323	250	301	359	214
70% Cases Resulved by Day	239	210	344	343	230	301	339	۷14

 $[\]ast$ No standard yet.

Table 4. Active Pending Caseload Statistics

Reporting Category	Q2/19	Q3/19	Q4/19	Q1/20	Q2/20	Q3/20	Q4/20	Q1/21
Total (incl. RALJ)								
Previous Pending (+)	12414	13168	13115	22146	22746	23139	23149	22977
New Filing (+)	13666	13041	12964	12475	8942	10656	10156	10397
Resolved (-)	13168	13115	13083	11629	8047	10374	10193	10692
End Pending	23711	22909	22146	22748	23139	23149	22977	22831
Resolution Rate*	0.964	1.006	1.009	0.932	0.900	0.974	1.004	1.028
	0.704	1.000	1.007	0.732	0.200	0.274	1.004	1.020
Criminal (excl. RALJ)	2176	2420	2570	2564	4100	5112	5650	6002
Previous Pending (+)	3176	3420	3579	3564	4188	5113	5659	6083
New Filing (+)	1575	1928	1742	1628	1149	1579	1400	1198
Resolved (-)	1439	1519	1457	1427	574	976	1015	1543
End Pending	3420	3579	3564	4188	5113	5659	6083	6024
Resolution Rate*	0.914	0.788	0.836	0.877	0.500	0.618	0.725	1.288
Civil (excl. RALJ)								
Previous Pending (+)	8813	9135	8152	8576	8515	7900	7821	7778
New Filing (+)	5373	5031	5318	4981	2959	3571	3551	3581
Resolved (-)	5346	5391	5559	4671	2708	3608	3515	3458
End Pending	9135	8152	8576	8515	7900	7821	7778	7719
Resolution Rate*	0.995	1.072	1.045	0.938	0.915	1.010	0.990	0.966
Domestic								
Previous Pending (+)	4529	4478	4516	4384	4431	4511	4773	4445
New Filing (+)	1863	1956	1764	1682	1179	1728	1438	1527
Resolved (-)	1912	1903	1916	1507	1135	1405	1750	1587
End Pending	4478	4516	4384	4431	4511	4773	4445	4446
Resolution Rate*	1.026	0.973	1.086	0.896	0.963	0.813	1.217	1.039
Probate								
Previous Pending (+)	1235	1476	1545	690	778	869	923	1023
New Filing (+)	1820	1621	1601	1622	1613	1690	1702	2015
Resolved (-)	1808	1622	1572	1534	1508	1634	1621	1850
End Pending	1476	1545	690	778	869	923	1023	1201
Resolution Rate*	0.993	1.001	0.982	0.946	0.935	0.967	0.952	0,918
Guardianship								
Previous Pending (+)	509	377	429	235	240	285	281	290
New Filing (+)	170	189	147	180	175	174	179	204
Resolved (-)	178	156	157	157	147	172	172	145
End Pending	377	429	235	240	285	281	290	351
Resolution Rate*	1.047	0.825	1.068	0.872	0.840	0.989	0.961	0.711
Adoption								
Previous Pending (+)	197	205	196	184	220	234	237	258
New Filing (+)	139	133	114	119	74	101	132	89
Resolved (-)	131	136	127	79	59	104	107	78
End Pending	205	196	184	220	234	237	258	269
Resolution Rate*	0.942	1.023	1.114	0.664	0.797	1.030	0.811	0.876
Parentage								
Previous Pending (+)	246	242	253	251	239	268	249	248
New Filing (+)	140	137	124	101	53	90	94	103
Resolved (-)	146	129	129	98	27	96	96	89
End Pending	242	253	251	239	268	249	248	253
Resolution Rate*	1.043	0.942	1.040	0.970	0.509	1.067	1.021	0.864
ITA (civil commitment)								
Previous Pending (+)	206	201	246	288	263	433	315	321
New Filing (+)	1254	1320	1219	1155	1267	1369	1225	1313
Resolved (-)	1259	1275	1175	1123	1116	1395	1206	1178
End Pending	201	246	288	263	433	315	321	453
Resolution Rate*	1.004	0.966	0.964	0.972	0.881	1.019	0.984	0.897
21000mmon 11mit	2.007	0.700	0.707	0.7/2	0.001	1.01/	0.707	0.077

^{*} A value of "Resolution Rate" less than one indicates the resolution pace is slower than the filing pace.

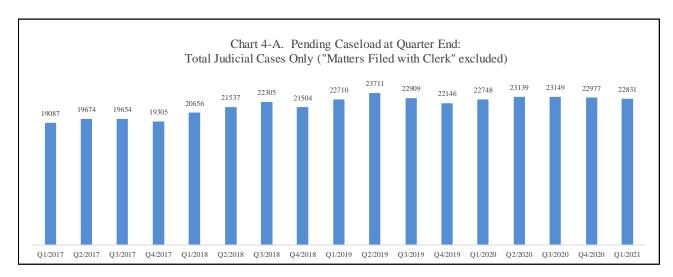
Table 4 (cont.) Active Pending Caseload Statistics

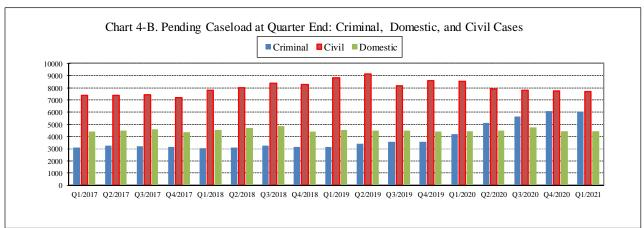
Reporting Category	Q2/19	Q3/19	Q4/19	Q1/20	Q2/20	Q3/20	Q4/20	Q1/21
Juvenile Dependency (DEP)								
Previous Pending (+)	428	590	587	647	638	692	635	467
New Filing (+)	227	193	192	133	112	99	117	111
Resolved (-)	142	190	155	137	65	152	162	134
End Pending	590	587	647	638	692	635	467	382
Resolution Rate*	0.626	0.984	0.807	1.030	0.580	1.535	1.347	1.207
Juvenile Termination (TER)								
Previous Pending (+)	260	241	248	277	297	332	341	382
New Filing (+)	39	45	67	62	64	68	93	46
Resolved (-)	58	34	37	40	15	63	43	56
End Pending	241	248	277	297	332	341	382	354
Resolution Rate*	1.487	0.756	0.552	0.645	0.234	0.926	0.462	1.217
Juv ARY/CHINS/OTHERS								
Previous Pending (+)	152	86	97	100	119	128	115	169
New Filing (+)	63	57	44	50	22	22	46	60
Resolved (-)	49	50	41	29	14	38	51	75
End Pending	86	97	100	119	128	115	169	156
Resolution Rate*	0.778	0.877	0.932	0.580	0.636	1.727	1.179	1.250
Juvenile Truancy								
Previous Pending (+)	2313	2556	2244	2112	1976	1484	1042	832
New Filing (+)	620	109	318	448	45	0	8	0
Resolved (-)	377	424	445	548	497	424	228	285
End Pending	2556	2244	2112	1976	1484	1042	832	558
Resolution Rate*	0.608	3.890	1.399	1.223	11.044	NA	28.500	
Juvenile Offender								
Previous Pending (+)	479	539	614	647	659	758	649	572
New Filing (+)	333	273	239	268	216	147	136	127
Resolved (-)	278	250	245	232	132	251	191	178
End Pending	539	614	647	659	758	649	572	572
Resolution Rate*	0.835	0.916	1.025	0.866	0.611	1.707	1.404	1.402
Criminal RALJ								
Previous Pending (+)	133	129	136	140	147	96	77	66
New Filing (+)	27	33	44	34	6	8	12	5
Resolved (-)	32	26	41	22	39	40	26	26
End Pending	129	136	140	147	96	77	66	46
Resolution Rate*	1.185	0.788	0.932	0.647	6.560	5.000	2.167	5.200
Civil RALJ								
Previous Pending (+)	34	36	47	51	38	36	32	43
New Filing (+)	23	16	31	12	8	10	23	18
Resolved (-)	13	10	27	25	11	16	10	10
End Pending	36	47	51	38	36	32	43	47
Resolution Rate*	0.565	0.625	0.871	2.083	1.375	1.600	0.435	0.556

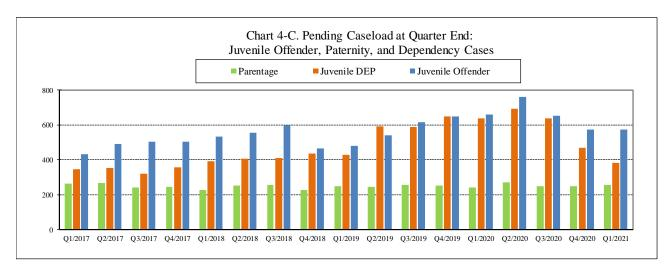
^{*} A value of "Resolution Rate" less than one indicates the resolution pace is slower than the filing pace.

Table 4-A. Active Re-opened Cases and Modification Cases

Reporting Category	Q2/19	Q3/19	Q4/19	Q1/20	Q2/20	Q3/20	Q4/20	Q1/21
Re-opened without disposition								297
Modification without disposition								462







Note: "Civil" is specifically defined in this report. The category of "Civil" does <u>not</u> include the following case types: domestic, probate, guardianship, adoption, Parentage, mental illness, juvenile cases (dependency, at-risk youth, child-inneed of service), civil RALJ, and tax filings that don't require judicial resources ("matters filed with clerk"). Please check the Appendix for the cause codes in the "General Civil" category.

Table 5. Age of Pending Cases

			Age of P	Pending Car	ses and # o	f Cases in 1	Each Age l	nterval	
Reporting C	Category	Q2/19	Q3/19	Q4/19	Q1/20	Q2/20	Q3/20	Q4/20	Q1/21
Criminal (excl. RAL	J): # of Cases	3420	3579	3564	4148	5113	5969	6083	6024
Age (days)									
Median (50 percenti	le)	107	95	105	92	137	178	200	232
90 percentile		418	433	430	365	412	442	486	541
# of Cases in Age Interval		1222	1220	1160	1710	1100	1170	1150	1045
	0 - 2 months) 5 - 4 months)	1232 592	1330 724	1169 789	1710 747	1188 1039	1179 916	1159 767	1045 767
•	5 - 6 months)	440	390	473	513	856	741	928	624
	- 9 months)	409	409	414	525	840	1214	937	1065
	> 9 months)	747	726	719	693	1190	1609	2292	2523
Civil (excl. RALJ):	# of Cases	9135	8152	8576	8515	7900	7821	7778	7719
Age (days)									
Median (50 percenti	le)	137	158	146	153	179	205	203	198
90 percentile		433	418	399	420	484	539	597	646
# of Cases in Age Interval									
3	- 4 months)	4078	3314	3808	3483	2714	2652	2689	2704
	- 8 months)	2328	2292	2172	2357	2198	1902	1628	1637
	- 12 months) 3 - 18 months)	1436 830	1430 656	1464 771	1388 891	1359 1067	1523 966	1408 1052	1029 1236
	9 - 24 months)	303	307	202	228	365	508	597	557
•	24 months)	160	173	160	168	197	270	404	556
Domestic:	# of Cases	4478	4516	4384	4431	4511	4773	4445	4446
Age (days)									
Median (50 percenti	le)	118	117	131	144	172	155	155	161
90 percentile	,	474	460	477	468	511	525	584	605
# of Cases in Age Interval									
	- 4 months)	2252	2303	2087	1990	1581	2124	1817	1844
	- 8 months)	969	1082	1105	1213	1283	984	1091	1110
	- 12 months)	569	476	569	593	784	749	600	549
	3 - 18 months) - 18 months)	319 369	289 366	243 380	258 377	448 415	462 454	431 506	407 536
Probate:	# of Cases	1476	1545	690	778	869	923	1023	1201
Age (days) Median (50 percenti	le)	517	570	347	298	230	296	295	255
90 percentile	,	1612	1672	1640	1623	1574	1631	1618	1574
# of Cases in Age Interval									
•	- 4 months)	288	247	220	257	311	295	322	410
	- 8 months)	160	173	83	109	132	119	146	180
	- 12 months)	131	164	50	58	69	105	97	107
361 - 540 days (13 > 540 days (>	3 - 18 months) - 18 months)	196 701	162 799	65 272	63 291	68 289	91 313	107 351	112 392
Guardianship:	# of Cases	377	429	235	240	285	281	290	351
Guardiansnip:	# of Cases	311	429	233	240	203	201	290	331
Age (days)	10)	177	241	122	120	125	126	207	155
Median (50 percenti 90 percentile	10)	177 741	241 797	133 881	139 976	125 1028	136 1121	207 1211	155 1227
# of Cases in Age Interval		/ 71	171	001	770	1020	1141	1211	1221
0	- 4 months)	125	155	115	115	139	55	116	158
	- 8 months)	117	57	24	32	39	15	45	42
241 - 360 days (9	- 12 months)	32	98	25	8	19	10	48	40
361 - 540 days (13	3 - 18 months)	27	33	19	28	19	70	8	34
> 540 days (>	18 months)	76	86	52	57	15	55	73	77

Table 5 (cont.). Age of Pending Cases

Adoption: # of Cases 205 196 184 220 234 237 258			Age of P	ending Cas	ses and # o	f Cases in 1	Each Age I	Interval	
Age (days) Modian (50 percentile) 90 percentile 159 198 291 225 274 344 329 121-240 days (0.4 months) 121-240 days (0.4 months) 121-240 days (0.4 months) 121-240 days (0.5 8 months) 121-240 days (0.5 8 months) 121-30 days (0.1 months) 13 17 30 31 42 29 21 241-360 days (0.1 8 months) 13 17 30 37 25 27 26 2540 days (0.1 8 months) 141 49 53 29 88 97 Parentage: ### Of Cases Age (days) Median (50 percentile) 283 94 105 126 171 182 133 90 percentile 270 270 300 335 383 433 476 ### Of Cases in Age Interval 0-120 days (0.4 months) 156 158 137 117 80 100 108 121-240 days (5.8 months) 211-240 days (5.8 months) 157 58 69 75 112 64 57 241-360 days (9.12 months) 158 214-360 days (9.12 months) 159 241-360 days (9.18 months) 150 122 25 29 43 45 34 361-3540 days (3.18 months) 57 68 10 6 5 5 12 17 ITA (civil commitment): # of Cases 201 246 288 263 433 315 321 Age (days) Median (50 percentile) 90 percentile 90 percentile 90 percentile 10 - 120 days (0.4 months) 11 22 25 29 43 45 34 30 - 321 24 Age (days) Age	Reporting Category	Q2/19	Q3/19	Q4/19	Q1/20	Q2/20	Q3/20	Q4/20	Q1/21
Median (50 percentile)	Adoption: # of Cases	205	196	184	220	234	237	258	269
Median (50 percentile)	Ago (days)								
## of Cases in Age Interval **of Cases in Age Interval *		150	108	201	225	274	3/1/	330	380
### of Cases in Age Interval 0 - 120 days (0 - 4 months) 121 - 240 days (5 - 8 months) 121 - 240 days (5 - 8 months) 121 - 240 days (5 - 8 months) 121 - 30 days (9 - 12 months) 13									1315
0 - 120 days		071	173	887	700	1031	1144	1220	1313
121 - 240 days (5 - 8 months)		87	76	53	81	64	73	89	86
241 - 360 days (9 - 12 months) 21 30 22 18 27 20 25 361 - 540 days (8 - 18 months) 13 17 30 37 25 27 26 28 28 27 26 28 28 27 28 28 27 28 28	• • • • • • • • • • • • • • • • • • • •								36
S-540 days S-18 months 43	, ,								10
Parentage: # of Cases 242 253 251 239 268 249 248	361 - 540 days (13 - 18 months)	13	17	30	37	25	27	26	27
Age (days) Median (50 percentile) 83 94 105 126 171 182 133 190 percentile 270 270 300 335 383 433 446 446 447 220 438 446 446 447 248 446 446 447 248 446	> 540 days (> 18 months)	43	41	49	53	29	88	97	110
Median (50 percentile)	Parentage: # of Cases	242	253	251	239	268	249	248	253
Median (S0 percentile) 83 94 105 126 171 182 133 90 90 percentile 270 270 300 335 383 433 476 # of Cases in Age Interval 156 158 137 117 80 100 108 121 - 240 days (0 - 4 months) 156 158 137 117 80 100 108 121 - 240 days (0 - 12 months) 11 22 25 29 43 45 34 361 - 540 days (0 - 12 months) 11 22 25 29 43 45 34 361 - 540 days (0 - 18 months) 15 6 10 6 5 12 17 ITA (civil commitment): # of Cases 201 246 288 263 433 315 321 Age (days) Median (S0 percentile) 18 14 20 56 53 28 39 90 percentile 307 371 420 511 540 206 274 # of Cases in Age Interval 0 - 120 days (0 - 4 months) 149 188 219 179 295 265 258 121 - 240 days (5 - 8 months) 24 10 14 27 63 23 27 36 Juv Dependency (DEP): # of Cases 590 587 647 638 692 635 467 Age (days) Median (50 percentile) 150 194 195 242 284 349 372 90 percentile 631 713 784 847 916 1009 955 # of Cases in Age Interval 0 - 60 days (0 - 2 months) 139 112 121 84 64 64 72 61 - 120 days (3 - 4 months) 106 118 95 88 84 65 47 121 - 180 days (5 - 6 months) 75 81 99 88 126 59 47 212 - 130 days (3 - 4 months) 75 81 99 88 126 59 47 213 - 180 days (5 - 6 months) 75 81 99 88 126 59 47 214 - 180 days (5 - 6 months) 194 228 250 292 351 401 269 Juv Termination (TER): # of Cases 241 248 277 297 332 341 382 Age (days)	Aga (days)								
90 percentile # of Cases in Age Interval 0 - 120 days (0 - 4 months) 156		83	94	105	126	171	182	133	146
# of Cases in Age Interval 0 - 120 days (0 - 4 months)									497
0 - 120 days (0 - 4 months) 156 158 137 117 80 100 108 121 - 240 days (5 - 8 months) 57 58 69 75 112 64 57 241 - 360 days (3 - 18 months) 11 22 25 29 43 45 34 361 - 540 days (13 - 18 months) 13 9 10 12 23 28 32 > 540 days (13 - 18 months) 5 6 10 6 5 12 17 ITA (civil commitment): # of Cases 201 246 288 263 433 315 321 Age (days)		2.0	2.0	200	335	202		.,,	.,,
121 - 240 days (5 - 8 months)		156	158	137	117	80	100	108	117
241 - 360 days (9 - 12 months)	• • • • • • • • • • • • • • • • • • • •								70
Solidays	, ,								18
TTA (civil commitment): # of Cases 201 246 288 263 433 315 321	361 - 540 days (13 - 18 months)	13	9	10	12	23	28	32	29
Age (days) Median (50 percentile) 18 14 20 56 53 28 39 90 percentile 307 371 420 511 540 206 274 # of Cases in Age Interval 0 - 120 days (0 - 4 months) 149 188 219 179 295 265 258 121 - 240 days (5 - 8 months) 24 10 14 27 63 23 27 > 240 days (5 - 8 months) 28 48 55 57 58 27 36 Juv Dependency (DEP): # of Cases 590 587 647 638 692 635 467 Age (days) Median (50 percentile) 150 194 195 242 284 349 372 90 percentile 631 713 784 847 916 1009 955 # of Cases in Age Interval 0 - 60 days (0 - 2 months) 139 112 121 84 64 64 72 61 - 120 days (3 - 4 months) 106 1	> 540 days (> 18 months)	5	6	10	6	5	12	17	19
Median (50 percentile) 18 14 20 56 53 28 39 90 percentile 307 371 420 511 540 206 274 # of Cases in Age Interval 0 - 120 days (0 - 4 months) 149 188 219 179 295 265 258 121 - 240 days (5 - 8 months) 24 10 14 27 63 23 27 36 240 days (5 - 8 months) 28 48 55 57 58 27 36 Juv Dependency (DEP): # of Cases 590 587 647 638 692 635 467 Age (days) Median (50 percentile) 150 194 195 242 284 349 372 90 percentile 631 713 784 847 916 1009 955 # of Cases in Age Interval 106 118 95 88 84 65 47 121 - 180 days (5 - 6 months) 76	ITA (civil commitment): # of Cases	201	246	288	263	433	315	321	453
Median (50 percentile) 18 14 20 56 53 28 39 90 percentile 307 371 420 511 540 206 274 # of Cases in Age Interval 0 - 120 days (0 - 4 months) 149 188 219 179 295 265 258 121 - 240 days (5 - 8 months) 24 10 14 27 63 23 27 36 240 days (5 - 8 months) 28 48 55 57 58 27 36 Juv Dependency (DEP): # of Cases 590 587 647 638 692 635 467 Age (days) **Median (50 percentile)** 150 194 195 242 284 349 372 36 90 percentile 631 713 784 847 916 1009 955 467 48 847 916 1009 955 46 61 - 120 days (3 - 4 months) 106 1118 95 <td>Age (days)</td> <td></td> <td></td> <td></td> <td></td> <td></td> <td></td> <td></td> <td></td>	Age (days)								
90 percentile		18	14	20	56	53	28	39	36
149									227
121 - 240 days (5 - 8 months) 24 10 14 27 63 23 27 36	# of Cases in Age Interval								
Section Sect	0 - 120 days (0 - 4 months)	149	188	219	179	295	265	258	328
Age (days)			10	14					85
Age (days) Median (50 percentile) 150 194 195 242 284 349 372 90 percentile 631 713 784 847 916 1009 955 # of Cases in Age Interval 0 - 60 days (0 - 2 months) 139 112 121 84 64 64 72 61 - 120 days (3 - 4 months) 106 118 95 88 84 65 47 121 - 180 days (5 - 6 months) 76 48 82 86 67 46 32 181 - 270 days (- 9 months) 194 228 250 292 351 401 269 Juv Termination (TER): # of Cases 241 248 277 297 332 341 382 Age (days) Median (50 percentile) 269 329 340 389 320 349 326 90 percentile 646 738 809 879 935 1018 1050 # of Cases in Age Interval	> 240 days (> 8 months)	28		55	57	58		36	40
Median (50 percentile) 150 194 195 242 284 349 372 90 percentile 631 713 784 847 916 1009 955	Juv Dependency (DEP): # of Cases	590	587	647	638	692	635	467	382
Median (50 percentile) 150 194 195 242 284 349 372 90 percentile 631 713 784 847 916 1009 955	Age (days)								
# of Cases in Age Interval 0 - 60 days (0 - 2 months) 139 112 121 84 64 64 72 61 - 120 days (3 - 4 months) 106 118 95 88 84 65 47 121 - 180 days (5 - 6 months) 76 48 82 86 67 46 32 181 - 270 days (7 - 9 months) 75 81 99 88 126 59 47 > 270 days (> 9 months) 194 228 250 292 351 401 269 Juv Termination (TER): # of Cases Age (days) Median (50 percentile) 269 329 340 389 320 349 326 90 percentile 646 738 809 879 935 1018 1050 # of Cases in Age Interval 0 - 60 days (0 - 2 months) 28 31 46 38 23 46 70 61 - 120 days (3 - 4 months) 23 18 30 32 49 26 31 121 - 180 days (5 - 6 months) 33 19 21 27 49 42 34 181 - 270 days (7 - 9 months) 38 37 15 30 30 39 42 > 270 days (> 9 months) 119 143 165 170 181 188 205		150	194	195	242	284	349	372	292
0 - 60 days (0 - 2 months) 139 112 121 84 64 64 72 61 - 120 days (3 - 4 months) 106 118 95 88 84 65 47 121 - 180 days (5 - 6 months) 76 48 82 86 67 46 32 181 - 270 days (7 - 9 months) 75 81 99 88 126 59 47 > 270 days (> 9 months) 194 228 250 292 351 401 269 Juv Termination (TER): # of Cases Age (days) Median (50 percentile) 269 329 340 389 320 349 326 90 percentile 646 738 809 879 935 1018 1050 # of Cases in Age Interval 28 31 46 38 23 46 70 61 - 120 days (3 - 4 months) 23 18 30 32 49 26 31 121 - 180 days (5 - 6 months) 33	90 percentile	631	713	784	847	916	1009	955	668
61 - 120 days (3 - 4 months) 106 118 95 88 84 65 47 121 - 180 days (5 - 6 months) 76 48 82 86 67 46 32 181 - 270 days (7 - 9 months) 75 81 99 88 126 59 47 > 270 days (> 9 months) 194 228 250 292 351 401 269 Juv Termination (TER): # of Cases 241 248 277 297 332 341 382 Age (days) Median (50 percentile) 269 329 340 389 320 349 326 90 percentile 646 738 809 879 935 1018 1050 # of Cases in Age Interval 0 - 60 days (0 - 2 months) 28 31 46 38 23 46 70 61 - 120 days (3 - 4 months) 23 18 30 32 49 26 31 121 - 180 days (5 - 6 months) 33 19 21 27 49 42 34 181 - 270 days (7 - 9 months) 38 37 15 30 30 39 42 > 270 days (> 9 months) 119 143 165 170 181 188 205									
121 - 180 days (5 - 6 months) 76 48 82 86 67 46 32 181 - 270 days (7 - 9 months) 75 81 99 88 126 59 47 > 270 days (> 9 months) 194 228 250 292 351 401 269 Juv Termination (TER): # of Cases 241 248 277 297 332 341 382 Age (days)	2 \	139	112	121		64	64		65
181 - 270 days (7 - 9 months) 75 81 99 88 126 59 47 > 270 days (> 9 months) 194 228 250 292 351 401 269 Juv Termination (TER): # of Cases 241 248 277 297 332 341 382 Age (days) Median (50 percentile) 269 329 340 389 320 349 326 90 percentile 646 738 809 879 935 1018 1050 # of Cases in Age Interval 0 - 60 days (0 - 2 months) 28 31 46 38 23 46 70 61 - 120 days (3 - 4 months) 23 18 30 32 49 26 31 121 - 180 days (5 - 6 months) 33 19 21 27 49 42 34 181 - 270 days (7 - 9 months) 38 37 15 30 30 39 42 > 270 days (> 9 months) 119 <t< td=""><td>, , , , , , , , , , , , , , , , , , , ,</td><td></td><td></td><td></td><td></td><td></td><td></td><td></td><td>54</td></t<>	, , , , , , , , , , , , , , , , , , , ,								54
> 270 days (> 9 months) 194 228 250 292 351 401 269 Juv Termination (TER): # of Cases 241 248 277 297 332 341 382 Age (days) Median (50 percentile) 269 329 340 389 320 349 326 90 percentile 646 738 809 879 935 1018 1050 # of Cases in Age Interval 0 - 60 days (0 - 2 months) 28 31 46 38 23 46 70 61 - 120 days (3 - 4 months) 23 18 30 32 49 26 31 121 - 180 days (5 - 6 months) 33 19 21 27 49 42 34 181 - 270 days (7 - 9 months) 38 37 15 30 30 39 42 > 270 days (> 9 months) 119 143 165 170 181 188 205<	• • • • • • • • • • • • • • • • • • • •								34
Juv Termination (TER): # of Cases 241 248 277 297 332 341 382 Age (days) Median (50 percentile) 90 percentile 90 percentile 0 - 60 days 61 - 120 days (3 - 4 months) 121 - 180 days 121 - 180 days 121 - 180 days 121 - 180 days 122 - 270 days 123 - 270 days 124 - 270 days 125 - 270 days 126 - 270 days 127 - 280 days 128 - 270 days 129 months) 119 - 143 - 165 110 - 181 181 - 188 188 - 205 341 - 382 349 - 332 349 - 332 349 - 332 349 - 332 349 - 332 349 - 332 340 - 332 340 - 332 340 - 332 340 - 332 340 - 332 340 - 332 341 - 332 341 - 332 342 - 342 342 - 342 342 - 342 343 - 342 344 - 34	• • • • • • • • • • • • • • • • • • • •								32
Age (days) Median (50 percentile) 269 329 340 389 320 349 326 90 percentile 646 738 809 879 935 1018 1050 # of Cases in Age Interval 0 - 60 days (0 - 2 months) 28 31 46 38 23 46 70 61 - 120 days (3 - 4 months) 23 18 30 32 49 26 31 121 - 180 days (5 - 6 months) 33 19 21 27 49 42 34 181 - 270 days (7 - 9 months) 38 37 15 30 30 39 42 > 270 days (> 9 months) 119 143 165 170 181 188 205	` ` ′								197
Median (50 percentile) 269 329 340 389 320 349 326 90 percentile 646 738 809 879 935 1018 1050 # of Cases in Age Interval 0 - 60 days (0 - 2 months) 28 31 46 38 23 46 70 61 - 120 days (3 - 4 months) 23 18 30 32 49 26 31 121 - 180 days (5 - 6 months) 33 19 21 27 49 42 34 181 - 270 days (7 - 9 months) 38 37 15 30 30 39 42 > 270 days (> 9 months) 119 143 165 170 181 188 205	Juv Termination (TER): # of Cases	241	248	277	297	332	341	382	354
Median (50 percentile) 269 329 340 389 320 349 326 90 percentile 646 738 809 879 935 1018 1050 # of Cases in Age Interval 0 - 60 days (0 - 2 months) 28 31 46 38 23 46 70 61 - 120 days (3 - 4 months) 23 18 30 32 49 26 31 121 - 180 days (5 - 6 months) 33 19 21 27 49 42 34 181 - 270 days (7 - 9 months) 38 37 15 30 30 39 42 > 270 days (> 9 months) 119 143 165 170 181 188 205	Age (days)								
# of Cases in Age Interval 0 - 60 days (0 - 2 months) 28 31 46 38 23 46 70 61 - 120 days (3 - 4 months) 23 18 30 32 49 26 31 121 - 180 days (5 - 6 months) 33 19 21 27 49 42 34 181 - 270 days (7 - 9 months) 38 37 15 30 30 39 42 > 270 days (> 9 months) 119 143 165 170 181 188 205	Median (50 percentile)	269	329	340	389	320	349	326	355
0 - 60 days (0 - 2 months) 28 31 46 38 23 46 70 61 - 120 days (3 - 4 months) 23 18 30 32 49 26 31 121 - 180 days (5 - 6 months) 33 19 21 27 49 42 34 181 - 270 days (7 - 9 months) 38 37 15 30 30 39 42 > 270 days (> 9 months) 119 143 165 170 181 188 205	1	646	738	809	879	935	1018	1050	1140
61 - 120 days (3 - 4 months) 23 18 30 32 49 26 31 121 - 180 days (5 - 6 months) 33 19 21 27 49 42 34 181 - 270 days (7 - 9 months) 38 37 15 30 30 39 42 > 270 days (> 9 months) 119 143 165 170 181 188 205									
121 - 180 days (5 - 6 months) 33 19 21 27 49 42 34 181 - 270 days (7 - 9 months) 38 37 15 30 30 39 42 > 270 days (> 9 months) 119 143 165 170 181 188 205									26
181 - 270 days (7 - 9 months) 38 37 15 30 30 39 42 > 270 days (> 9 months) 119 143 165 170 181 188 205									49
> 270 days (> 9 months) 119 143 165 170 181 188 205									37
									39
ADV/CHINS/OTHED: # of Coses 86 07 100 110 128 115 160		86	97	100	170 119	181	115	205 169	203 156
ARY/CHINS/OTHER: # of Cases 86 97 100 119 128 115 169 Age (days)		00	71	100	117	120	113	107	130
Median (50 percentile) 174 132 188 188 240 314 658		174	132	188	188	240	31/	658	805
									1268
# of Cases in Age Interval		0+0	/1/	011	700	703	770	11/0	1200
0 - 60 days (0 - 2 months) 33 28 20 27 16 15 16		33	2.8	20	2.7	16	15	16	13
61 - 120 days (3 - 4 months) 6 19 16 18 13 12 15									8
121 - 180 days (5 - 6 months) 5 7 11 13 25 6 8									9
181 - 270 days (7 - 9 months) 6 5 13 12 14 24 7									7
> 270 days (> 9 months) 36 38 40 49 60 58 120	• • • • • • • • • • • • • • • • • • • •								119

Table 5 (cont.). Age of Pending Cases

		Age of F	Pending Ca	ses and # o	f Cases in	Each Age l	nterval	
Reporting Category	Q2/19	Q3/19	Q4/19	Q1/20	Q2/20	Q3/20	Q4/20	Q1/21
Juvenile Truancy: # of Cases	2556	2244	2112	1976	1484	1042	832	558
Age (days)								
Median (50 percentile)	194	251	300	315	321	300	359	470
90 percentile	613	706	769	718	747	575	675	804
# of Cases in Age Interval								
0 - 60 days (0 - 2 months)	419	63	240	290	26	.0	0	0
61 - 120 days (3 - 4 months)	428	248	70	259	108	20	0	0
121 - 180 days (5 - 6 months)	360	342	92	154	332	18	0	0
181 - 270 days (7 - 9 months)	367	585	425	88	250	414	35	0
> 270 days (> 9 months)	982	1006	1285	1185	768	590	797	558
Juvenile Offender: # of Cases	539	614	647	659	758	649	572	572
Age (days)								
Median (50 percentile)	101	110	144	145	167	211	241	226
90 percentile	355	405	459	475	477	567	665	748
# of Cases in Age Interval								
0 - 60 days (0 - 2 months)	163	173	164	154	143	110	96	99
61 - 120 days (3 - 4 months)	138	151	124	148	138	98	66	94
121 - 180 days (5 - 6 months)	75	108	104	75	129	88	55	45
181 - 270 days (7 - 9 months)	55	71	124	106	107	108	108	77
> 270 days (> 9 months)	108	111	131	176	241	245	247	257
Criminal RALJ: # of Cases	129	136	140	147	96	77	66	46
Age (days)								
Median (50 percentile)	178	212	174	179	209	304	363	426
90 percentile	683	706	609	643	432	1204	1750	1980
# of Cases in Age Interval								
0 - 60 days (0 - 2 months)	17	25	30	24	10	6	6	3
61 - 120 days (3 - 4 months)	21	14	28	30	22	5	11	6
121 - 180 days (5 - 6 months)	29	17	15	20	32	2	3	4
181 - 270 days (7 - 9 months)	21	29	16	24	29	18	3	6
> 270 days (> 9 months)	41	51	51	49	10	46	43	27
Civil RALJ: # of Cases	36	47	51	38	36	32	43	47
Age (days)								
Median (50 percentile)	118	108	61	115	183	221	122	122
90 percentile	355	298	239	288	341	434	459	549
# of Cases in Age Interval								
0 - 60 days (0 - 2 months)	8	10	25	9	0	5	12	14
61 - 120 days (3 - 4 months)	10	14	10	14	10	5	9	8
121 - 180 days (5 - 6 months)	8	11	7	6	7	3	9	11
181 - 270 days (7 - 9 months)	6	4	5	5	13	6	0	2
> 270 days ($> 9 months$)	4	8	4	4	6	13	13	12

 $Table\ 6.\ Seattle\ vs.\ Regional\ Justice\ Center\ (KNT):\ Filing,\ Resolution,\ Pending\ Caseload\ (\%)$

	Q1/20		Q2/20		Q3/20		Q4/20		Q1/21	
	SEA	KNT	SEA	KNT	SEA	KNT	SEA	KNT	SEA	KNT
Filings Total	63%	37%	71%	29%	68%	32%	67%	33%	67%	33%
(excl. filings with clerk)										
Criminal (excl. RALJ)	61%	39%	60%	40%	56%	44%	51%	49%	56%	44%
Civil (excl. RALJ)	54%	46%	62%	38%	60%	40%	61%	39%	59%	41%
Domestic	61%	39%	63%	37%	61%	39%	60%	40%	59%	41%
Probate	73%	27%	75%	25%	72%	28%	74%	26%	71%	30%
Guardianship	64%	36%	61%	39%	68%	32%	65%	35%	65%	35%
Adoption	70%	30%	81%	19%	73%	27%	83%	17%	78%	23%
Parentage	46%	55%	45%	55%	40%	60%	53%	47%	43%	57%
ITA (civil commitment)	100%	0%	100%	0%	100%	0%	100%	0%	100%	0%
Juv. Dependency (DEP)	62%	38%	80%	20%	76%	24%	68%	32%	60%	41%
Juv. Termination (TER)	63%	37%	63%	37%	49%	52%	34%	66%	46%	54%
Juvenile ARY/CHINS/Other	50%	50%	41%	59%	55%	46%	49%	51%	53%	47%
Juvenile Truancy	32%	68%	82%	18%	NA	NA	0%	100%		
Juvenile Offender	100%	0%	100%	0%	100%	0%	100%	0%	100%	0%
Criminal RALJ	82%	18%	67%	33%	75%	25%	92%	8%	100%	0%
Civil RALJ	92%	8%	88%	12%	80%	20%	74%	26%	78%	22%
Resolution Total	62%	38%	70%	30%	68%	32%	69%	31%	67%	33%
(excl. filings with clerk)			, .							
Criminal (excl. RALJ)	58%	42%	59%	41%	59%	41%	63%	37%	62%	38%
Civil (excl. RALJ)	54%	46%	61%	39%	61%	39%	62%	38%	61%	39%
Domestic	58%	42%	63%	37%	61%	39%	60%	40%	62%	38%
Probate	74%	26%	73%	27%	72%	28%	73%	27%	73%	27%
Guardianship	67%	33%	66%	34%	58%	42%	64%	36%	66%	35%
Adoption	65%	35%	78%	22%	68%	32%	92%	8%	82%	18%
Parentage	42%	58%	30%	70%	52%	48%	44%	56%	39%	61%
ITA (civil commitment)	100%	0%	100%	0%	100%	0%	100%	0%	100%	
Juv. Dependency (DEP)	69%	31%	65%	35%	62%	38%	58%	42%	73%	27%
Juv. Termination (TER)	58%	43%	87%	13%	62%	38%	54%	47%	55%	45%
Juvenile ARY/CHINS/Other	66%	35%	36%	64%	40%	61%	41%	59%	65%	35%
Juvenile Truancy	51%	49%	62%	38%	40%	60%	52%		21%	79%
Juvenile Offender	100%	0%	100%	0%	100%	0%	100%	0%	100%	
Criminal RALJ	82%	18%	77%	23%	93%	8%	89%	12%	92%	8%
Civil RALJ	84%	16%	91%	9%	88%	13%	90%	10%	70%	30%
Pending Total	63%	37%	64%	36%	63%	37%	63%	37%	63%	37%
(excl. filings with clerk)										
Criminal (excl. RALJ)	62%	38%	62%	38%	61%	39%	59%	41%	58%	42%
Civil (excl. RALJ)	64%	36%	65%	35%	65%	35%	65%	35%	64%	36%
Domestic	59%	41%	59%	41%	59%	41%	59%	41%	58%	42%
Probate	66%	34%	67%	33%	67%	33%	68%	32%	65%	35%
Guardianship	61%	39%	57%	43%	62%	38%	63%	37%	63%	37%
Adoption	69%	31%	71%	30%	73%	27%	71%	30%	69%	31%
Parentage	37%	63%	39%	61%	35%	65%	38%	63%	38%	62%
ITA (civil commitment)	100%	0%	100%	0%	100%	0%	100%	0%	100%	
Juv. Dependency (DEP)	59%	41%	61%	39%	63%	37%	64%	36%	64%	36%
Juv. Termination (TER)	65%	35%	66%	34%	63%	37%	57%	43%	57%	43%
Juvenile ARY/CHINS/Other	46%	54%	48%	52%	50%	50%	58%	42%	52%	48%
Juvenile Truancy	50%	50%	47%	53%	49%	51%	48%	52%	63%	37%
Juvenile Offender	100%	0%	100%	0%	100%	0%	100%	0%	100%	
Criminal RALJ	88%	12%	92%	8%	90%	10%	91%	9%	91%	9%
Civil RALJ	84%	16%	83%	17%	78%	22%	74%	26%	79%	21%

Table 7. Quarterly Utilization of Pro Tem Judges/Commissioners (1)

Category	Q4/18	Q1/19	Q2/19	Q3/19	Q4/19	Q1/20	Q2/20	Q3/20	Q4/20	Q1/21
Grand Total	1850	1084	2814	1454	2023	1125	346	1045	2316	985
FTE Equivalent (2)	4.1	2.4	6.3	3.2	4.5	2.5	0.8	2.3	5.1	2.2
By Work Type										
Pro Tem Judge	274	179	498	248	503	148	71	138	305	44
Pro Tem Commissioner	1576	905	2316	1206	1520	978	284	907	2011	941
By Location	L. L.	L. L.	L. L.					· ·	Ц	
KCCH	981	434	1602	632	919	378	197	580	1355	535
MRJC	403	235	579	411	466	331	35	225	543	228
Juvenile	292	323	462	335	456	284	48	184	277	205
ITA	37	93	171	75	182	132	75	56	142	17
Other	136	0	0	0	0	0	0	0	0	0
By Calendar Type										
Criminal	145	10	133	54	145	42	24	63	70	25
Civil	0	0	0	0	0	0	0	0	1	0
Ex Parte	411	200	432	322	476	143	21	144	371	118
Family Law/Domestic	782	429	1377	588	661	482	167	550	1267	620
Dependency	216	184	336	210	196	222	22	158	231	185
Juvenile Offender	57	124	81	95	230	58	27	26	42	20
BECCA	19	16	45	30	30	5	0	0	4	0
ITA	136	93	171	75	182	132	75	56	142	17
Juvenile Drug Court	0	0	0	0	0	0	0	0	0	0
Family Treatment Court	0	0	0	0	0	0	0	0	0	0
Plea Calendar	35	26	205	63	81	43	21	49	182	0
Status/Non-Compliance	0	0	0	0	5	0	0	0	0	0
Other or Unspecified	48	3	34	17	18	0	0	0	7	0
By Reason										
Vacation Backfill	233	121	390	187	345	85	190	96	1072	29
Medical Backfill	1431	835	2144	1151	1475	926	46	852	392	941
Duty Time	15	42	63	32	127	62	69	42	317	15
Conference Coverage	134	86	217	84	76	53	0	83	0	0
Congestion	0	0	0	0	0	0	36	0	429	0
Vacancy Coverage	0	0	0	0	0	0	14	0	63	0
Other	37	0	0	0	0	0	0	0	44	0

⁽¹⁾ This table is based on the time sheet for compensation

Data for the most current quarter are incomplete at reporting time and will be updated in next quarterly report.

The Pro Tem hours are provided quarterly by the Administrative Services Department of King County Superior Court.

⁽²⁾ Judge FTE Equivalent = # of hours / [7.5 hours/day * 20 days/month * 3 months] = # of hours/450.

Table 8. Ex Parte and Family Law Hearings and Documents Signed

	Ex Part	e: Hearin	gs Held a	nd Docun	nents Sig	ned	T		
	2020Q2		202	0Q3	20:	20Q4	2021Q1		
	Hearings	Documents Signed	Hearings	Documents Signed	Hearings	Documents Signed	Hearings	Documents Signed	
KNT (EXP04/05)									
Civil	65	312	100	466	120	547	138	443	
Domestic	21	370	40	487	55	640	41	458	
Probate/Guardianship	192	64	302	236	305	227	226	202	
Adoption/Paternity	6	8	26	59	13	47	23	47	
Ex Parte Judge Panel (EXP08)								714	
Ex Parte Via Clerk (EXP06)		3678		3224		3985		2941	
KNT Subtotal	284	4432	468	4472	493	5446	428	4805	
SEA (EXP01/02)									
Civil	118	703	122	732	186	700	218	771	
Domestic	41	441	81	577	93	578	56	528	
Probate/Guardianship	415	629	625	690	683	755	577	577	
Adoption/Paternity	27	47	54	96	81	185	74	166	
Ex Parte Judge Panel (EXP08)								1655	
Ex Parte Via Clerk (EXP07)		6358		7476		9015		6160	
SEA Total	601	8178	882	9571	1043	11233	925	9857	
KNT/SEA Total	885	12610	1350	14043	1536	16679	1353	14662	
F	AMILY I	LAW: Hea	arings He	ld and Do	cuments	Signed			
	202	0Q2	202	0Q3	20:	20Q4	2021Q1		
	Hearings	Documents Signed	Hearings	Documents Signed	Hearings	Documents Signed	Hearings	Documents Signed	
KNT (FAM02)									
Civil	268	605	817	766	917	1057	900	1038	
Domestic	40	401	242	680	331	889	311	960	
Adoption/Paternity	8	142	73	219	95	342	85	388	
KNT Subtotal	316	1148	1132	1665	1343	2288	1296	2386	
SEA (FAM01)									
Civil	455	613	394	986	699	846	634	761	
Domestic	49	386	159	689	372	1058	428	1182	
Adoption/Paternity	2	158	19	265	19	271	32	316	
SEA Total	506	1157	572	1940	1090	2175	1094	2259	
KNT/SEA Total	822	2305	1704	3605	2433	4463	2390	4645	

Appendix Glossary and Definition

Active Status

A case is active if it is not on suspense status (see Suspense Status).

Adoption and Parentage Cases (case type 5)

ADP - Adoption

CFI - Confidential Intermediary

CHN - Confidential Change of Name

DIP - Disestablishment of Parentage

MDS - Modification/Support Only

MOD - Modification

MSC - Miscellaneous

OAA - Open Adoption Agreement

PAD - De Facto Parentage

PAG - Pre Birth Establish Parentage Genetic

PAS - Establish Parentage Gestational Surrogacy

PAT - Parentage

PPR - Initial Pre Placement Report

PRC - Parentage Rescission/Challenge

PUR - Parentage (URESA/UIFSA)

REL - Relinquishment

ROB - Relocation Objection

TER - Termination of Parental Rights

Case

A case is defined as a filing with an assigned case number.

Civil Cases (case type 2, no RALJ)

ALR - Administrative Law Review

ALRLI - L&I Administrative Law Review

AOD - Assurance of Discontinuance

ASB - Asbestos

ASP - Asbestos Personal Injury

ASW - Asbestos Wrongful Death

BAT - Petition to Appeal/Amend Ballot Title

CAA - Motion to Confirm/Compel Arbitration Award

CHN - Non Confidential Change of Name

COL - Collection

COM - Commercial

CON - Condemnation

CRP - Certificate of Restoration of Opportunity

CRR - Petition for Certificate of Rehabilitation

DOL - Appeal Licensing Revocation

DSF - Notice of Deposit of Surplus Funds from Trustee's Sale

of Real Property

DVP - Domestic Violence

ECP - Enforcement of Canadian Protection Order

EOM - Emancipation of Minor

FOR - Foreclosure

FPO - Foreign Protection Order

FVL - Motion to Show Cause /Frivolous Lien

HAR - Unlawful Harassment

HSI - Application for Health & Safety Inspection

INJ - Injunction

IPL - Complaint for Interpleader

LUP - Land Use Petition

MAL - Other Malpractice

MED - Medical Malpractice

MER - Meretricious Relationships

MHA - Malicious Harassment

MSC - Miscellaneous

MST - Minor Settlement

MWP - Minor Work Permit

NJF - Non Judicial Filing

OSS - Petition to Issue Out of State Subpoena

PBC - Petition for Birth Certificate Change

PBJ - Petition for Justification /Bail Bond Company

PCC - Petition for Civil Commitment

PFA - Property Fairness Act

PIN - Personal Injury

PPT - Petition for Perpetuation of Testimony

PRA - Public Records Act

PRG - Property Damage /Gangs

PRP - Property Damage

PVO - Petition for Vehicle Ownership

QTI - Quiet Title

RCV - Petition to Appoint Receiver

RDR - Relief from Duty to Register

RFR - Restoration of Firearms Rights

RRC - Remove Restricted Covenant

SCA - Small Claims Appeal

SDR - School District /Required Action Plan

SER - Subdivision Election Process Law Review

SPC - Seizure of Property From Commission of a Crime

SPR - Seizure of Property Resulting From a Crime

STK - Stalking Protection

SXP - Sexual Assault Protection

TMV - Tort /Motor Vehicle

TSS - Petition for Approval of Transfer of Structured Settlement

TTO - Tort /Other

UND - Unlawful Detainer

VAP - Vulnerable Adult Protection Order

VEP - Voter Election Process Law Review

VVT - Victims of Motor Vehicle Theft /Civil Action

WDE - Wrongful Death

WHC - Writ of Habeas Corpus

WMW - Miscellaneous Writs

WRM - Writ of Mandamus

WRR - Writ of Restitution

WRV - Writ of Review

XRP - Extreme Risk Protection Order

Civil Matters Filed with Clerk (case type 2)

ABJ - Abstract of Judgment

FJU - Foreign Judgment TAX - Tax Warrants

TRJ - Transcript of Judgment

CFJ - Petition for Order Granting Judgment on Confession of

Judgment

Civil RALJ Cases (case type 2)

LCA - Lower Court Appeal /Civil

LCI - Lower Court Appeal /Infractions

Completion

A case is completed if dispositive document is filed with the court following resolution.

Criminal Cases (case type 1, no RALJ)

Adult criminal cases, excluding appeals from courts of limited jurisdiction. This reporting category includes the following crime categories within SCOMIS case type 1:

Homicide

Sex Crime

Robbery

Assault Theft/Burglary

Motor Vehicle Theft

Motor Vehicle Theft Controlled Substance

Others

Criminal RALJ Cases (case type 1)

CRJ - Criminal RALJ

Domestic Cases (case type 3)

CIR - Committed Intimate Relationship

CUS - Child Custody

DIC - Dissolution w/ Children

DIN - Dissolution no Children

DIS - Dissolution

DPC - Dissolution of Domestic Partnership w/ Children

DPN - Dissolution of Domestic Partnership /No Children

FJU - Out of State Support Registration /Foreign Judgment

INC - Annulment /Inv of Marriage w/ Children

IND - Annulment /Inv of Domestic Partnership w/ Children

INP - Invalidity, Domestic Partnership

INV - Annulment /Invalidity

MDS - Modification/Support Only

MOD - Modification

MSC - Miscellaneous

MWA - Mandatory Wage Assignment

OSC - Out of State Custody

PPS - Parenting Plan / Child Support

PSO - Petition for Entry of KC Support Order

RCV - Relative Child Visitation

RIC - Reciprocal, Resp in County

ROB - Relocation /Objection

ROC - Reciprocal, Resp out of County

RVC - Relative Child Visits

SDC - Legal Separation, Domestic Partnership w/ Children

SEC - Legal Separation w/ Children

SEP - Legal Separation

SPD - Legal Separation, Domestic Partnership /No Children

TSS - Structured Settlement

Jury Trial

A hearing is reported as a jury trial if the jury is impaneled.

Juvenile BECCA Cases (case type 7)

ARY - At Risk Youth

CNS - Child In Need Of Services

DDP - Developmental Disability

DGN - Dependency Guardianship

EFC - Extended Foster Care, Dependency

GFC - Guardianship Foster Children RPR - Reinstatement of Parental Rights

RVS - Relative Visitation

TRU - Truancy

VYG - Vulnerable Youth Guardianship

Juvenile Dependency Cases (case type 7)

DEP - Dependency

TER - Termination of Parental Rights

Juvenile Offender Cases (case type 8)

Homicide

Sex Crime

Robbery

Assault

Theft/Burglary

Motor Vehicle Theft Controlled Substance

Others

Involuntary Treatment Act Cases (case type 6)

Alcoholic Treatment (ALT)

ITA - Adult (MI)

ITA - Family (MIF)

ITA - Juvenile (MIJ)

Non-Jury Trial

A hearing is reported as a non-jury trial if an opening statement is made, waived, or reserved.

Pending Case

A case is defined as pending if it is unresolved and active (not in suspense).

Post-disposition Modifications

Petition to modify parenting plan after the resolution of the original case, based on the modification schedule.

Probate and Guardianship Cases (case type 5)

ABS - Absentee

AOS - Affidavit of Successor

ASE - Affidavit of Small Estate

DSC - Disclaimer

EST - Estate

FNW - Foreign Will

G/E - Guardianship/Estate

GDE - Guardianship of the Estate

GDN - Guardianship

GDP - Guardianship of the Person

LGD - Limited Guardianship

LGE - Limited Guardianship of the Estate

LGP - Limited Guardianship of the Person

MGD - Minor Guardianship

MSC - Miscellaneous

MST - Minor Settlement

NJB - Non Judicial Binding/TEDRA Agreement

NNC - Non Probate Notice to Creditor

POA - Petition for Relief (RCW 11.94) /Power of Attorney

RGR - Registration of Guardianship

RTR - Registration of Trust /Trust Situs

SNT - Special Needs Trust

TDR - Trust/Estate Dispute Resolution

TRS - Trust

WLL - Will Only

Resolution

A case is resolved if all issues in the complaint are fully adjudicated.

Suspended Case

A case is placed in suspense status from active status during the reporting period.

Suspense Status

A case is on suspense status if it is on warrant, appeal, stay, mediation, arbitration ("Deferred Prosecution" is not a suspense status, but is treated as a resolution).

Trial

A hearing set before a judge or jury in which all the issues in the case are meant to be resolved. A trial normally includes opening statements to the court or jury stating what evidence will show, introduction of witnesses and exhibits for direct and cross examination, final arguments to the court or jury in which counsel argue both the evidence and the law, and judgment by the court or jury stating what the facts of the case are and what law applies to the facts. In a jury case, it also includes the selection of the jury. A trial can be held for one or more cases. A single trial may be held to adjudicate more than one case (as defined above).