

King County Superior Court

Statistical Report on Juvenile Offenses

February 2024

Department of Judicial Administration Prepared by: Shiquan Liao, Ph.D., Statistician

> March 15, 2024 Report #: JO-2024-02

Seattle Courthouse 516 Third Avenue Room E609 Seattle, WA 98104-2386 Maleng Regional Justice Center 401 Fourth Avenue North Room 2C Kent, WA 98032-4429 Clark Children and Family Justice Center 1211 East Alder Room 3015 Seattle, WA 98122-5598

Summary

NOTE: Washington State Supreme Court orders related to the coronavirus pandemic, beginning March 2020, affect the statistics for the foreseeable future.

• Filings (Table 1)

In February 2024, a total of 93 offense cases were filed. The juvenile offense filings have increased substantially since 2023. In 2024, the average filings were 88 cases per month. This compares with a monthly average of 102, 93, 66, 30, 42, and 60 cases in 2018, 2019, 2020, 2021, 2022, and 2023 respectively.

• Resolutions (Table 2-A)

The number of resolutions in February 2024 was 69 cases. The year-to-date average monthly resolutions were 60 cases. This compares with the average number of resolutions of 102, 86, 69, 52, 31, and 60 cases in 2018, 2019, 2020, 2021, 2022, and 2023 respectively.

• Age of Resolved Cases (Tables 2-C)

Because of the relatively small number of resolutions each month, the average age is likely to fluctuate significantly from month to month. Therefore, a more robust measurement of the age is the "median age" (i.e., the days at which 50% of the cases were resolved below the "median age" and 50% beyond the "median age"). The median age of all resolved cases was 128 days in February 2024.

• Pending Caseload (Tables 3-A and 3-B)

The pending active caseload (those cases not on warrant, deferred disposition, stay or appeal status, and not yet resolved) at the end of February 2024 was 373 cases. The pending caseload of juvenile offenses has been increasing in recent months because the disposition pace has not kept up with the filing volume. The pending numbers were 464, 647, 572, 286, 301, and 302 cases at the year-end of 2018, 2019, 2020, 2021, 2022, and 2023, respectively.

• Age of Pending Cases (Table 3-C)

At the end of February 2024, the median age of the pending cases was 81 days, namely 50% of the pending cases were less than 3 months old (81 days), with 44 cases older than 9 months. This compares to median age of 111, 142, 241, 241, 122, and 90 days at the year end of the last 6 years.

CONCLUSION: In 2024, the average filing volume for juvenile offense cases was 88 cases per month. Since 2023, the juvenile offense filings have increased noticeably when compared to the 3 years between 2020 and 2022. The court disposed 60 cases per month on average in 2024, a lower volume than the filings. The pending active juvenile offense caseload was 373 cases, with 41 cases over 9 months, at the end of February 2024.

Terminology

Age of Pending Case

Time (days) from filing to resolution, less suspense time if applicable.

Age of Resolved Case

Time (days) from filing to resolution, less suspense time if applicable.

Filing

A juvenile offense case filed at the King County Superior Court with a new case number assigned.

Median Age

Half cases are less and half cases are more (the 50 percentile).

Pending Case

A case is defined as pending if it is unresolved and not on suspense status.

Pending Caseload

Number of pending cases at the end of reporting period.

Resolution

A case is resolved if all issues in the complaint are fully adjudicated.

Resolution Category

Four resolution categories are used to report resolution of criminal cases: Fact-findings (CVCT, AQCT), guilty plea (GP, GPAT), dismissal (DSM, DAT), and other (all other resolution codes).

Suspended Case

A case is placed in suspense status (removing from active) during the reporting period.

Suspense Status

A case is said to be on suspense status if it is on warrant or appeal.

Suspense Time

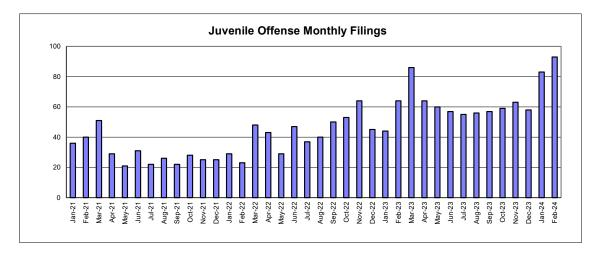
Time (days) a case is on suspense status.

DDSP – Deferred Dispositions

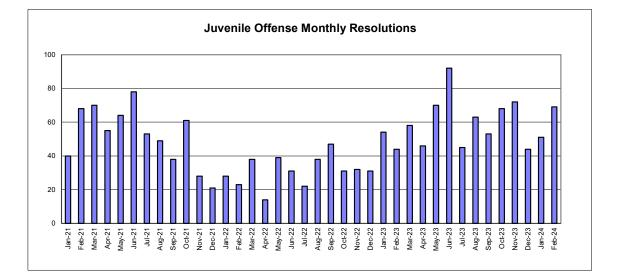
Entered – A case listed as entered means that a youth has stipulated to the facts in support of the charge and is considered adjudicated per RCW 13.4-0.127 however the court defers imposition of the disposition based on conditions being met.

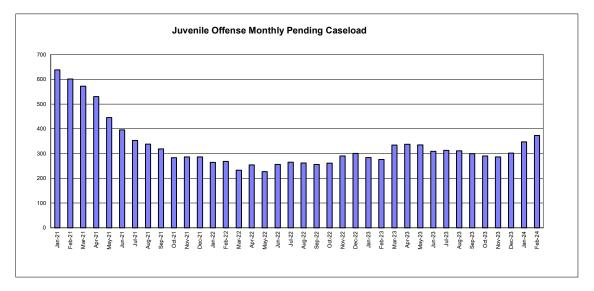
Completed by Dismissal – The youth complied with all terms of the deferred disposition conditions and the case is dismissed and charges vacated.

Completed by Order of Disposition – The youth did NOT comply with all terms of the deferred disposition and is sentenced.









	Jan	Feb	Mar	Apr	May	Jun	Jul	Aug	Sep	Oct	Nov	Dec
All Cases												
2021	36	40	51	29	21	31	22	26	22	28	25	25
2022	29	23	48	43	29	47	37	40	50	53	64	45
2023	44	64	86	64	60	57	55	56	57	59	63	58
2024	83	93										
Felony												
2021	30	35	33	21	18	23	14	19	13	18	18	17
2022	23	18	31	35	24	38	22	28	30	35	47	30
2023	35	50	73	47	41	41	45	48	47	38	49	41
2024	67	67										
Misdemeanor												
2021	6	2	14	5	3	8	6	5	7	9	6	6
2022	3	5	13	7	2	9	11	6	16	18	14	10
2023	7	11	9	10	9	10	7	8	4	15	13	12
2024	13	19										
Other												
2021	0	3	4	3	0	0	2	2	2	1	1	2
2022	3	0	4	1	3	0	4	6	4	0	3	5
2023	2	3	4	7	10	6	3	0	6	6	1	5
2024	3	7										

Table 1. Monthly Juvenile Offense New FilingsKing County Superior Court

Table 2-A. Monthly Juvenile Offense Resolutions

King County Superior Court

	Jan	Feb	Mar	Apr	May	Jun	Jul	Aug	Sep	Oct	Nov	Dec
All Cases												
2021	40	68	70	55	64	78	53	49	38	61	28	21
2022	28	23	38	14	39	31	22	38	47	31	32	31
2023	54	44	58	46	70	92	45	63	53	68	72	44
2024	51	69										
Felony												
2021	20	31	41	26	33	43	25	32	27	32	19	12
2022	17	7	26	12	26	19	12	26	25	20	13	11
2023	30	32	42	30	50	67	35	51	36	55	52	35
2024	39	47										
Misdemeanor												
2021	20	32	27	22	25	25	15	12	8	24	7	6
2022	9	12	9	1	8	8	6	6	13	8	12	13
2023	17	4	14	11	11	19	8	12	15	7	19	6
2024	9	18										
Other												
2021	0	5	2	7	6	10	13	5	3	5	2	3
2022	2	4	3	1	5	4	4	6	9	3	2 7	7
2023	7	8	2	5	9	6	2	0	2	6	1	3
2024	3	4	-	U		Ũ	-	0	-	Ũ	•	5

Table 2-B. Monthly Juvenile Offense Resolution Category

King County Superior Court

	Jan	Feb	Mar	Apr	May	Jun	Jul	Aug	Sep	Oct	Nov	Dec
All Cases												
2023 # of Resolutions	54	44	58	46	70	92	45	63	53	68	72	44
Resolved by F.F. (%)	0%	0%	0%	0%	0%	0%	2%	0%	0%	0%	0%	0%
Resolved by G.P. (%)	37%	55%	52%	41%	40%	44%	36%	33%	36%	47%	43%	41%
Dismissed (%)	56%	14%	31%	28%	36%	42%	40%	43%	40%	28%	40%	39%
Deferred Disposition (%)	6%	25%	14%	20%	11%	8%	18%	24%	23%	18%	15%	14%
Other Resolutions (%)	2%	7%	3%	11%	13%	7%	4%	0%	2%	7%	1%	7%
2024 # of Resolutions	51	69										
Resolved by F.F. (%)	0%	0%										
Resolved by G.P. (%)	49%	20%										
Dismissed (%)	33%	67%										
Deferred Disposition (%)	14%	7%										
Other Resolutions (%)	4%	6%										
Felony												
2023 # of Resolutions	30	32	42	30	50	67	35	51	36	55	52	35
Resolved by F.F. (%)	0%	0%	0%	0%	0%	0%	3%	0%	0%	0%	0%	0%
Resolved by G.P. (%)	43%	63%	67%	41%	44%	54%	46%	37%	42%	51%	52%	46%
Dismissed (%)	47%	3%	17%	28%	40%	36%	31%	33%	28%	27%	29%	40%
Deferred Disposition (%)	10%	34%	17%	20%	16%	10%	20%	29%	31%	20%	19%	14%
Other Resolutions (%)	0%	0%	0%	11%	0%	0%	0%	0%	0%	2%	0%	0%
2024 # of Resolutions	39	47										
Resolved by F.F. (%)	0%	0%										
Resolved by G.P. (%)	54%	26%										
Dismissed (%)	31%	66%										
Deferred Disposition (%)	15%	9%										
Other Resolutions (%)	0%	0%										
Misdemeanor												
2023 # of Resolutions	17	4	14	11	11	19	8	12	15	7	19	6
Resolved by F.F. (%)	0%	0%	0%	0%	0%	0%	0%	0%	0%	0%	0%	0%
Resolved by G.P. (%)	35%	75%	14%	27%	55%	21%	0%	17%	27%	57%	21%	33%
Dismissed (%)	65%	25%	77%	73%	46%	79%	88%	83%	67%	29%	74%	50%
Deferred Disposition (%)	0%	0%	7%	0%	0%	0%	13%	0%	7%	14%	5%	17%
Other Resolutions (%)	0%	0%	0%	0%	0%	0%	0%	0%	0%	0%	0%	0%
2024 # of Resolutions	9	18										
Resolved by F.F. (%)	0%	0%										
Resolved by G.P. (%)	33%	11%										
Dismissed (%)	56%	83%										
Deferred Disposition (%)	11%	6%										
Other Resolutions (%)	0%	0%										
Other Resolutions (%)	070	0/0										

Resolution categories:

F.F. = Convicted by Court (CVCT) or Acquittal by Court (AQCT).

G.P. = Guilty Plea before Adjudicatory Hearing (GP) or Guilty Plea after Adjudicatory Hearing Commencement (GPAT).

Dismissed = Dismissal before Adjudicatory Hearing (DSM) or Dismissal after Adjudicatory Hearing Commencement (DAT).

Other Resolutions = Uncontested (UNDS) or Change of Venue (CHV) or Declination of Jurisdiction (DECL) or Consolidated Case (CONS).

Age = time between filing and resolution. Suspense time on warrant, diversion, appeal or stay status is excluded.

Table 2-C. Age (days) of Resolved Juvenile Offense Cases vs. Time Standard

King County Superior Court

	Jan	Feb	Mar	Apr	May	Jun	Jul	Aug	Sep	Oct	Nov	Dec
All Cases												
2022: # of Cases Resolved	28	23	38	14	39	31	22	38	47	31	32	31
Median Age (days)	162	330	296	119	193	204	177	113	169	167	153	97
% in 0 - 4 months (goal=90%)	36%	22%	32%	50%	36%	29%	46%	53%	43%	45%	44%	68%
% in 0 - 6 months (goal=98%)	61%	26%	42%	71%	49%	36%	50%	64%	53%	61%	56%	74%
% in 0 - 9 months (goal=100%)	71%	43%	45%	79%	56%	84%	64%	68%	77%	77%	78%	87%
2023: # of Cases Resolved	54	44	58	46	70	92	45	63	53	68	72	44
Median Age (days)	137	158	238	130	181	112	144	148	175	88	168	157
% in 0 - 4 months (goal=90%)	48%	57%	38%	48%	41%	59%	44%	41%	32%	56%	39%	55%
% in 0 - 6 months (goal=98%)	61%	68%	46%	67%	63%	72%	58%	64%	57%	65%	56%	73%
% in 0 - 9 months (goal=100%)	78%	89%	62%	83%	76%	78%	71%	83%	88%	84%	81%	91%
2024: # of Cases Resolved	51	69										
Median Age (days)	125	128										
% in 0 - 4 months (goal=90%)	47%	48%										
% in 0 - 6 months (goal=98%)	65%	65%										
% in 0 - 9 months (goal=100%) Felony	80%	83%										
·												
2022: # of Cases Resolved	17	7	26	12	26	19	12	26	25	20	13	11
Median Age (days)	254	286	307	111	131	219	237	128	118	150	204	114
% in 0 - 4 months (goal=90%)	29%	29%	23%	58%	46%	26%	25%	50%	52%	45%	15%	55%
% in 0 - 6 months (goal=98%)	35%	29%	35%	75%	62%	26%	33%	62%	64%	65%	39%	64%
% in 0 - 9 months (goal=100%)	53%	43%	38%	83%	65%	84%	58%	69%	76%	80%	85%	82%
2023: # of Cases Resolved	30	32	42	30	50	67	35	51	36	55	52	35
Median Age (days)	199	155	264	159	185	112	144	154	176	98	147	170
% in 0 - 4 months (goal=90%)	37%	56%	33%	40%	40%	57%	43%	37%	28%	55%	42%	57%
% in 0 - 6 months (goal=98%)	47%	72%	40%	60%	70%	75%	57%	63%	56%	64%	64%	71%
% in 0 - 9 months (goal=100%)	70%	91%	55%	77%	84%	81%	74%	78%	89%	87%	89%	89%
2024: # of Cases Resolved	39	47										
Median Age (days)	135	135										
% in 0 - 4 months (goal=90%)	39%	45%										
% in 0 - 6 months (goal=98%)	59%	64%										
% in 0 - 9 months (goal=100%)	80%	83%										
Misdemeanor												
2022: # of Cases Resolved	9	12	9	1	8	8	6	6	13	8	12	13
Median Age (days)	158	435	309	282	<i>461</i>	189	75	175	210	207	116	85
% in 0 - 4 months (goal=90%)	33%	17%	44%	0%	0%	38%	67%	68%	23%	38%	58%	69%
% in 0 - 6 months (goal=98%) % in 0 - 9 months (goal=100%)	100% 100%	25% 42%	56% 56%	0% 0%	13% 38%	63% 75%	67% 67%	83% 83%	31% 77%	50% 75%	67% 75%	85% 92%
	1.7		14	11	11	10	0	12	15	-	10	(
2023: # of Cases Resolved	17	4	14	11	11	19	8	12	15	7	19	6
Median Age (days)	105	234	<i>192</i>	142	<i>309</i>	<i>105</i>	<i>264</i>	115	143	86	265	155
% in 0 - 4 months (goal=90%)	59%	50%	43%	46%	0%	53%	38%	58%	40%	57%	26%	17%
% in 0 - 6 months (goal=98%) % in 0 - 9 months (goal=100%)	76% 83%	50% 75%	57% 79%	74% 91%	0% 18%	53% 63%	50% 50%	67% 100%	53% 80%	57% 57%	32% 58%	67% 100%
2024: # of Cases Resolved Median Age (days)	9	18 <i>130</i>										
% in 0 - 4 months (goal=90%)	103 67%	130 44%										
% in 0 - 4 months (goal=90%) % in 0 - 6 months (goal=98%)	67% 78%	44% 61%										
% in 0 - 6 months (goal=98%) % in 0 - 9 months (goal=100%)	78%	61% 78%										
70 m 0 - 9 months (goal-100%)	/070	/070										

Age = time between filing and resolution. Suspense time on warrant, appeal or stay status is excluded.

Table 3-A. Monthly Juvenile Offense Pending Caseload

	Jan	Feb	Mar	Apr	May	Jun	Jul	Aug	Sep	Oct	Nov	Dec
All Cases												
2021	638	601	572	530	445	396	353	338	319	283	286	286
2022	264	268	233	254	227	256	265	262	256	261	290	301
2023	284	276	334	337	335	309	313	311	299	290	286	302
2024	347	373										
Felony												
2021	408	392	363	346	296	257	230	214	195	171	175	177
2022	167	173	169	190	173	189	192	195	186	180	210	224
2023	218	213	258	260	257	237	244	244	244	233	233	238
2024	279	295										
Misdemeanor												
2021	184	164	164	145	110	101	86	86	85	73	73	71
2022	59	54	50	49	38	51	58	57	63	73	78	75
2023	66	62	72	73	73	67	63	61	47	51	47	56
2024	63	69										
Other												
2021	46	45	45	39	39	38	37	38	39	39	38	38
2022	38	41	14	15	16	16	15	10	7	8	2	2
2023	0	1	4	4	5	5	6	6	8	6	6	8
2024	9	9			-	-	-	-	-	-	-	

King County Superior Court

The pending caseload is total number of active cases, excluding cases on warrant/appeal/stay status.

Table 3-B. Month-to-Month Change (%) in Juvenile Offense Pending Caseload

King County Superior Court

	Jan	Feb	Mar	Apr	May	Jun	Jul	Aug	Sep	Oct	Nov	Dec
All Cases												
2021	+11.5%	-5.8%	-4.8%	-7.3%	-16.0%	-11.0%	-10.9%	-4.2%	-5.9%	-11.3%	+1.1%	+0.0%
2022	-7.7%	+1.5%	-13.1%	+9.0%	-10.6%	+12.8%	+3.5%	-1.1%	-2.3%	+2.0%	+11.1%	+3.8%
2023	-5.6%	-2.8%	+21.0%	+0.9%	-0.6%	-7.8%	+1.3%	-0.6%	-3.9%	-3.0%	-1.4%	+5.6%
2024	+14.9%	+7.5%										
Felony												
2021	+11.5%	-3.9%	-7.4%	-4.7%	-14.5%	-13,2%	-10.5%	-7.0%	-8.9%	-12.3%	+2.3%	+1.1%
2022	-5.6%	+3.6%	-2.3%	+12.4%	-8.9%	+9.2%	+1.6%	+1.6%	-4.6%	-3.2%	+16.7%	+6.7%
2023	-2.7%	-2.3%	+21.1%	+0.8%	-1.2%	-7.8%	+3.0%	0.0%	0.0%	-4.5%	0.0%	+2.1%
2024	+17.2%	+5.7%										
Misdemeanor												
2021	+20.3%	-10.9%	+0.0%	-11.6%	-24.1%	-8.2%	-14.9%	0.0%	-1.2%	-14.1%	0.0%	-2.7%
2022	-16.9%	-8.5%	-7.4%	-2.0%	-22.4%	+34.2%	+13.7%	-1.7%	+10.5%	+15.9%	+6.8%	-3.8%
2023	-12.0%	-6.1%	+16.1%	+1.4%	0.0%	-8.2%	-6.0%	-3.2%	-23.0%	+8.5%	-7.8%	+19.1%
2024	+12.5%	+9.5%										

The pending caseload is total number of active cases, excluding cases on warrant/appeal/stay status.

Table 3-C. Age (days) of Pending Juvenile Offense Cases

King County Superior Court

	Jan	Feb	Mar	Apr	May	Jun	Jul	Aug	Sep	Oct	Nov	Dec
All Cases												
2023: # of Pending Cases Median Age (days)	284 114	276 107	334 159	337 89	335 167	309 107	313 <i>110</i>	311 <i>116</i>	299 106	290 111	286 92	302 90
 # of cases within 0 - 2 mo. # of cases within 3 - 4 mo. # of cases within 5 - 6 mo. # of cases within 7 - 9 mo. # of cases > 9 mo. 	72 73 37 41 61	89 65 33 35 54	138 48 51 39 58	120 74 40 40 63	97 109 31 37 61	86 86 50 36 51	93 75 57 57 51	91 66 62 39 53	98 64 50 42 45	88 70 46 43 43	108 63 40 34 41	104 82 45 34 37
2024: # of Pending Cases Median Age (days)	347 92	373 <i>81</i>										
<pre># of cases within 0 - 2 mo. # of cases within 3 -4 mo. # of cases within 5 - 6 mo. # of cases within 7 - 9 mo. # of cases > 9 mo.</pre>	125 87 51 40 44	157 79 57 39 41										
Felony												
2023: # of Pending Cases Median Age (days)	218 <i>112</i>	213 <i>104</i>	258 148	260 82	257 155	237 101	244 103	244 104	244 95	233 99	233 91	238 95
# of cases within 0 - 2 mo. # of cases within 3 -4 mo. # of cases within 5 - 6 mo. # of cases within 7 - 9 mo. # of cases > 9 mo.	57 57 29 25 50	72 51 23 23 44	118 35 38 26 41	100 62 31 26 41	76 92 24 24 41	67 70 41 23 36	77 59 49 26 33	77 54 51 30 32	85 56 43 34 26	70 61 39 34 29	86 56 35 26 30	77 68 39 27 27
2024: # of Pending Cases Median Age (days)	279 92	295 85										
<pre># of cases within 0 - 2 mo. # of cases within 3 - 4 mo. # of cases within 5 - 6 mo. # of cases within 7 - 9 mo. # of cases > 9 mo.</pre>	101 68 45 33 32	121 61 48 34 31										
Misdemeanor												
2023: # of Pending Cases <i>Median Age (days)</i>	66 129	62 122	72 206	73 173	73 216	67 148	63 146	61 177	47 207	51 147	47 100	56 74
 # of cases within 0 - 2 mo. # of cases within 3 - 4 mo. # of cases within 5 - 6 mo. # of cases within 7 - 9 mo. # of cases > 9 mo. 	15 16 8 16 11	17 14 10 11 10	18 12 13 12 17	17 12 9 13 22	18 16 7 13 19	18 13 9 13 14	15 13 7 11 17	13 11 8 9 20	8 7 6 8 18	14 8 7 8 14	20 5 4 7 11	35 10 5 6 10
2024: # of Pending Cases Median Age (days)	63 85	63 85										
 # of cases within 0 - 2 mo. # of cases within 3 - 4 mo. # of cases within 5 - 6 mo. # of cases within 7 - 9 mo. # of cases > 9 mo. 	23 18 4 6 12	23 18 4 6 12										

Age = time between filing and the end of the reporting month. Suspense time on warrant, appeal or stay status is excluded.