### OCTOBER 6 FRIDAY 9-10PM OCTOBER 13 FRIDAY 2:30-3:30PM



# Happy Septic Hour!

Welcome to the 1<sup>st</sup> Septic Workshop for Food Facility Owners/Operators!

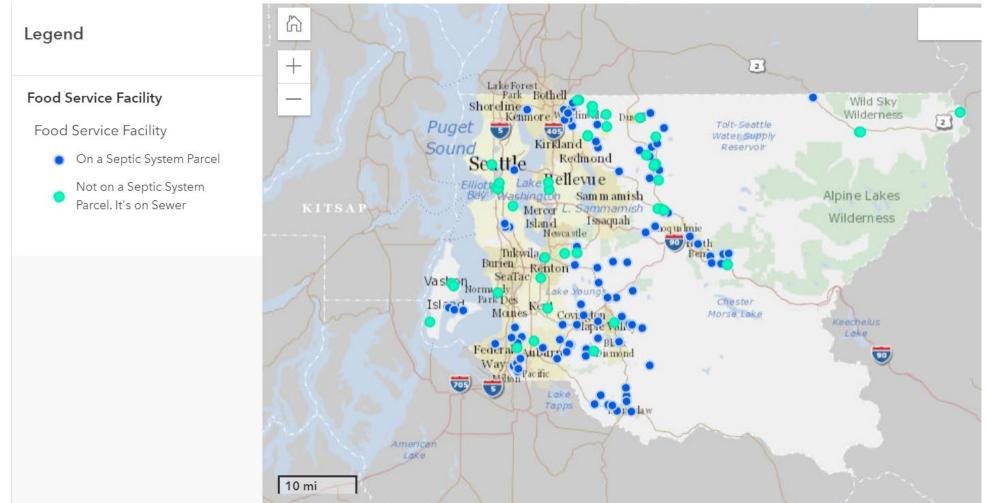
### Contents

- Why do we care about septic maintenance?
- How does a septic system work?
- What does a septic maintenance involve?
- How do I find my septic record?
- What do I do to comply with the septic regulations?
- Financial assistance
- Questions and Answers

### Food facilities with OSS in King County

#### OSS Food Facility (kingcounty.gov)

• 145 Food Facilities in King County



# Your septic system helps keep the environment safe and clean

Septic system helps disperse wastewater evenly to the ground for filtering and treatment. Septic system care is your responsibility to ensure proper wastewater treatment in a facility. If a septic system does not work properly, untreated wastewater may pose harm in the safety and health of the facility users.





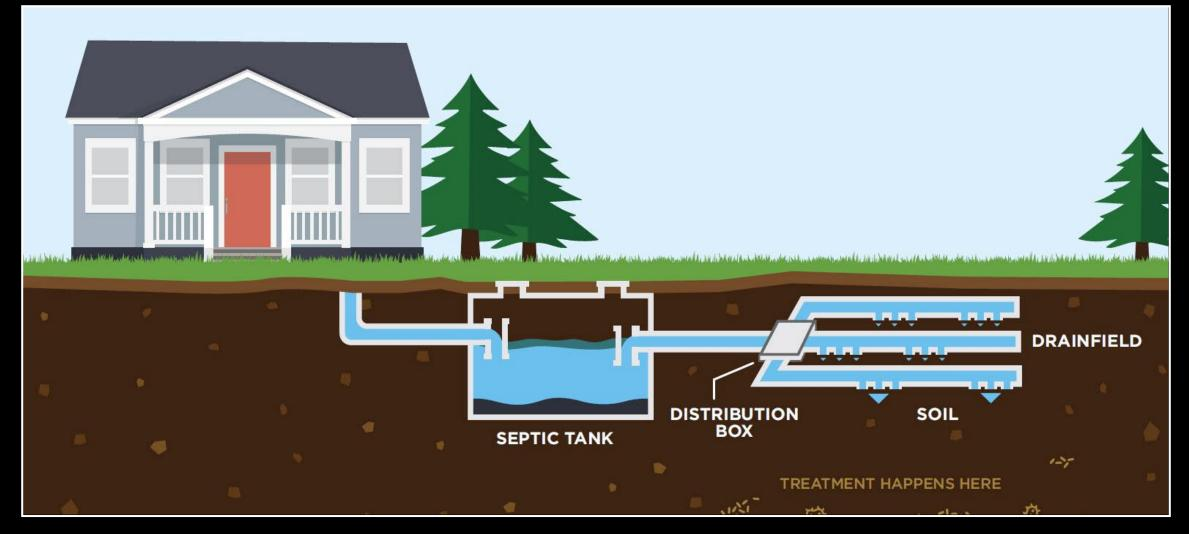
Shigella



Norovirus



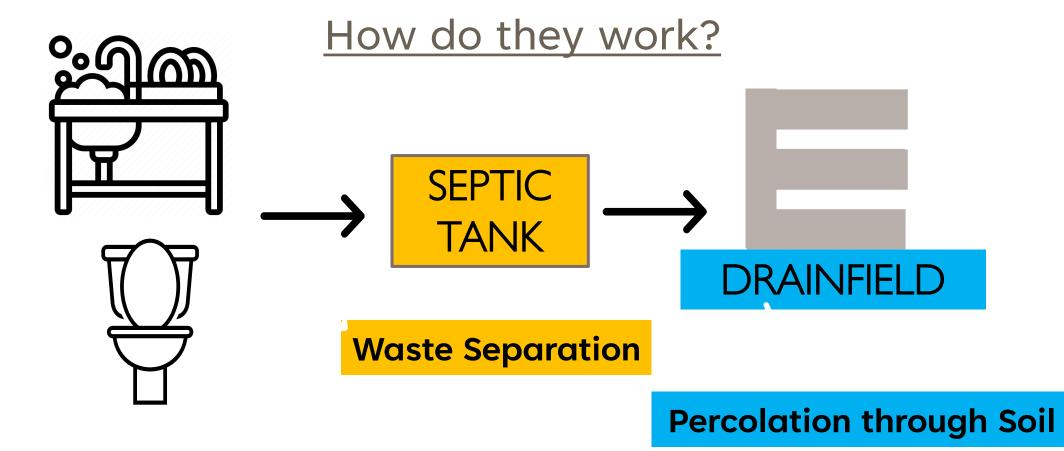
E.Coli



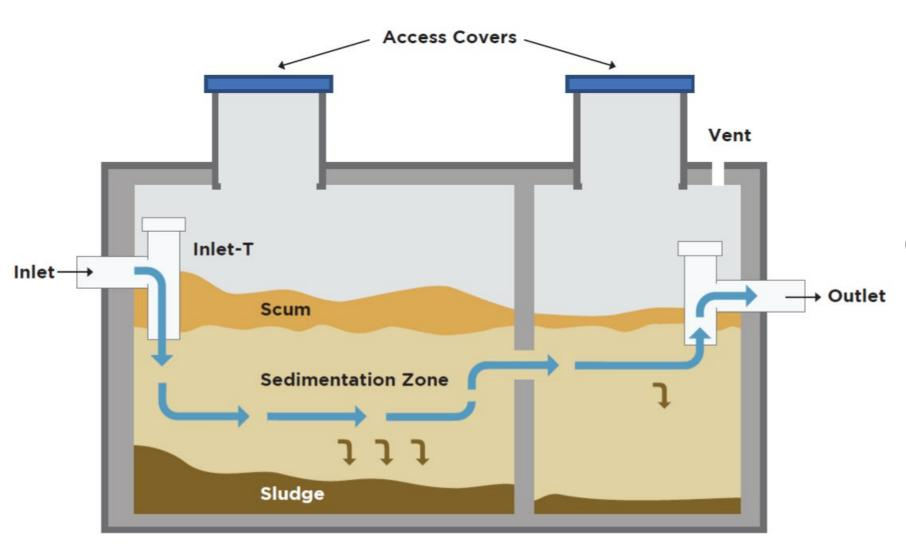
### How does an on-site sewage system work?

### What is an on-site sewage system?

On-site sewage systems, also known as OSS or septic systems, collect, treat and dispose of household sewage.



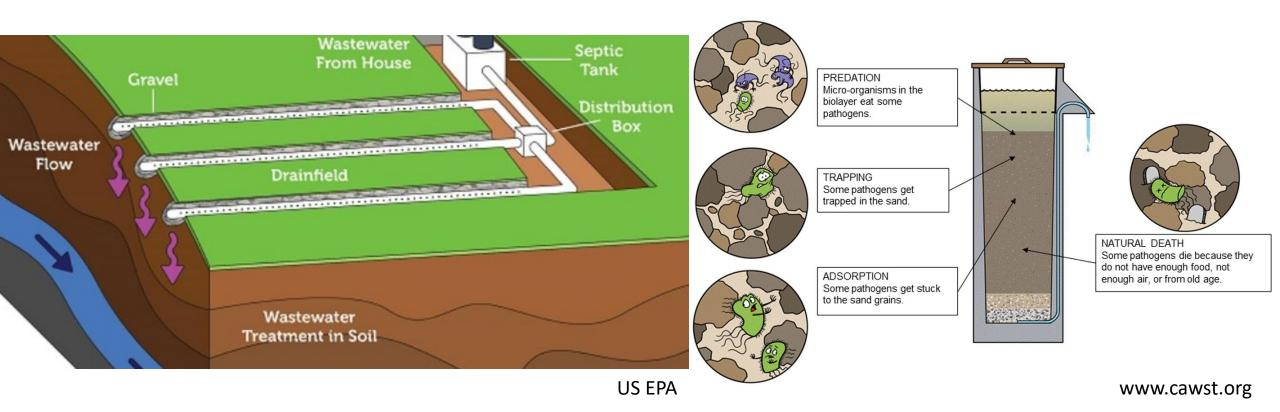
# SEPTIC TANK

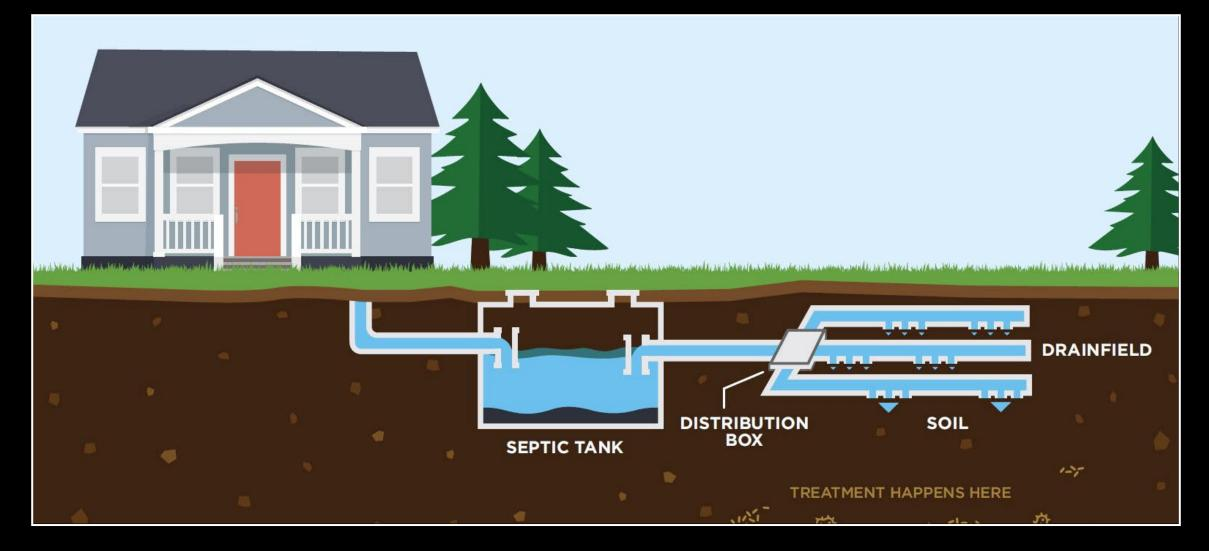


Solid waste (sludge) and grease/oils (scum) are separated and broken down by microorganisms.

Pump on a regular basis!

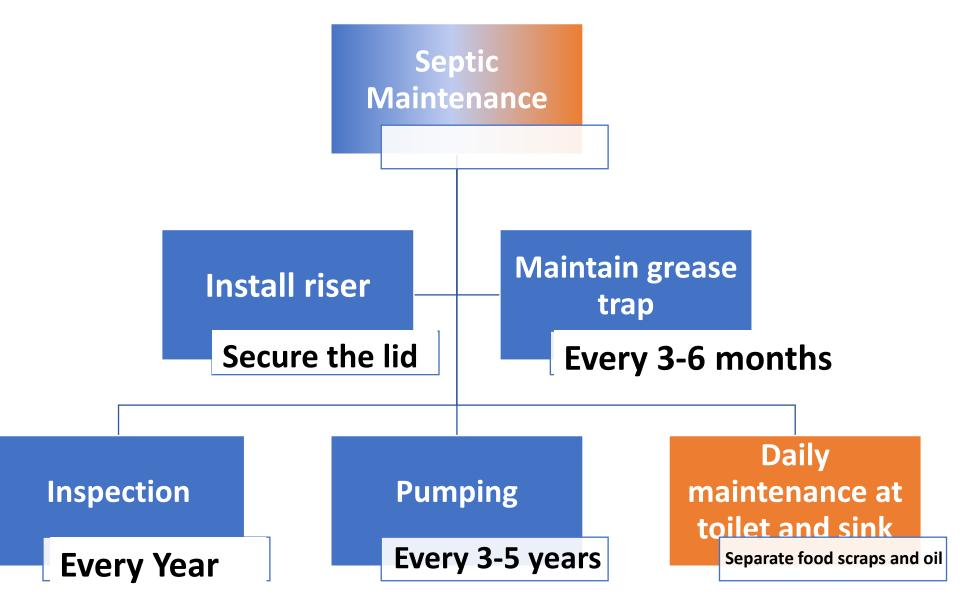
## DRAINFIELD





### Be the hero for your system: maintenance is the key!

### Caring for your septic REGULARLY is important



#### Why is maintenance important for your septic system?

#### Maintenance helps you to...

- Extend the life & efficiency of your system
- Avoid costly replacements or repairs
- Keep harmful pathogens away from you and your family
- Protect the water and health of life around you

### Septic System Failure

The goal of good maintenance is to prevent or delay problems with the septic system, especially septic system failures. Sewage can start to surface on the ground or back up into your house, resulting in a health and environmental hazard.

#### Next Steps

- Inside? Outside? Can't wash hands? Closure of facility?
- Use as little water as possible.
- Have a certified maintainer diagnose the issue (<u>www.kingcounty.gov/oss/maintainer</u>)
- Contact Public Health Seattle & King County at (206) 296-4600.

# How is septic maintenance in food facilities different from residential properties?

- Grease trap:
  - Must be designed and installed to ensure grease and oil solidify and not be mixed in wastewater.
  - It helps reducing the wastewater strength so that the wastewater can be treated by the septic system.
  - Grease trap should be cleaned every 3-6 month.
- Be mindful of food items off your drain:
  - Coffee grounds
  - Vegetable peels
  - Harmful chemicals



## Protect It and Inspect It!

Regular septic system maintenance can save homeowners thousands of dollars and protect public health. Learn more at www.epa.gov/septic.



septicsmart

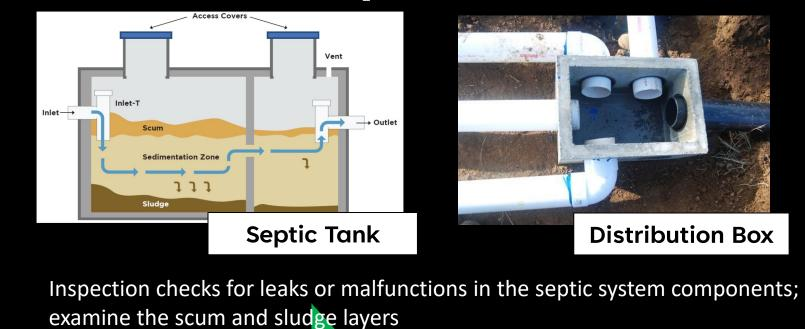
Pa.gov/se

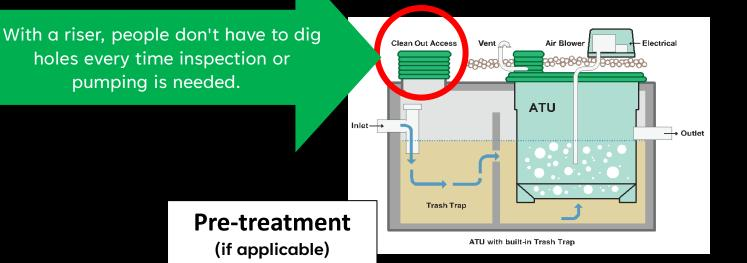
## Inspection: first step!

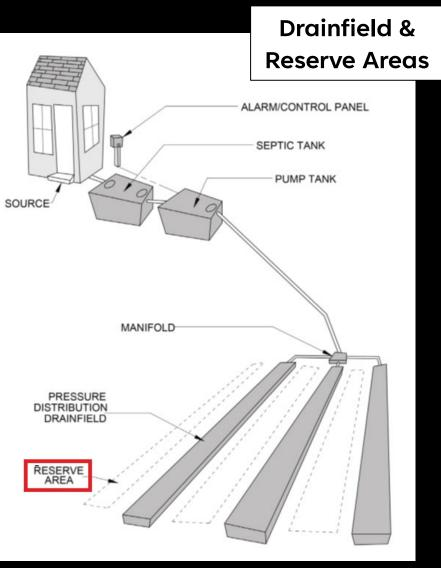
- Contact King County Certified maintainers and get estimates/bids.
- Understand key components of septic inspection
- Ask questions to help you ensure the inspection is thorough.
- Inspection is required once every year for all food facilities.

### Inspection: what to expect?

**Distribution Box** 







#### Mason County Public Health

### **Maintenance Frequency Requirements**

SYSTEM	MINIMUM FREQUENCY OF INSPECTIONS
Gravity System	Every 1 year
Pressure Distribution System	Every year
Sand-Filter System	Every year
Mound System	Every year
Glendon Biofilter® System	Every 6 months
Subsurface Drip System	Every 6 months
Aerobic Treatment Unit System	Every 6 months

Depending on the type of your septic system, the frequency of inspection varies.


### Septic System Pumping

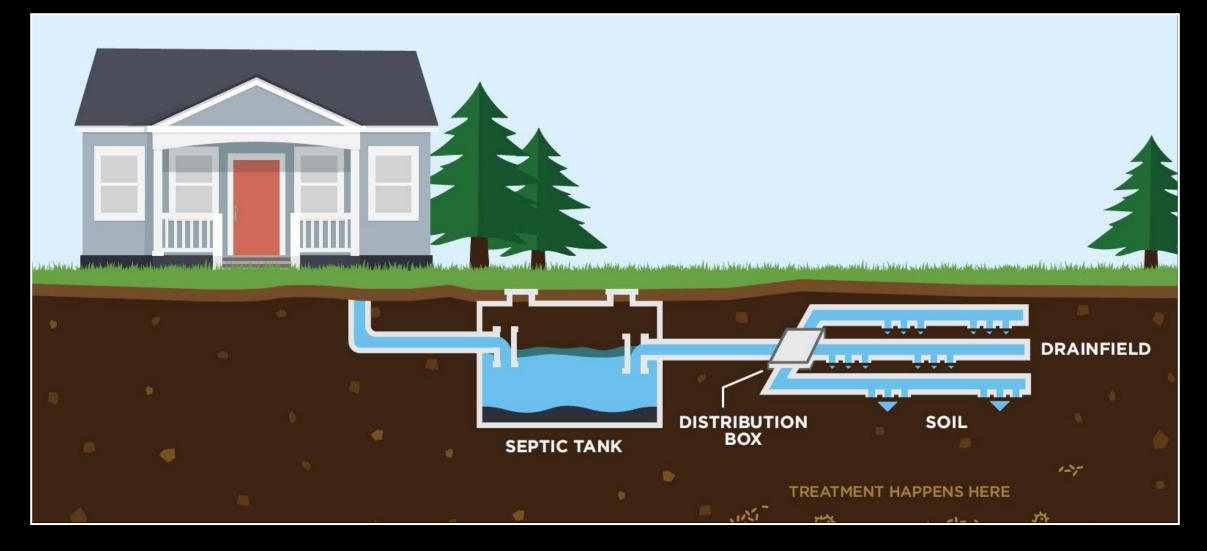
- Frequency of pumping varies with water usage compared to the designed amount.
- Pumping is important as scum and sludge should be emptied and not overflowing, causing wastewater present outside.



### **Riser Installation**







### How do I find my facility's septic system record?

### How can I find out what type of system I own?

#### 1. Click "Search septic system as-built drawing records"

HOME / PUBLIC HEALTH - SEATTLE & KING COUNTY / ENVIRONMENTAL HEALTH / ON-SITE SEWAGE/SEPTIC SYSTEMS

## On-site sewage/septic system program

The Public Health – Seattle & King County On-site Sewage/Septic System Program helps make sure that over 85,000 sewage/septic systems in Seattle are safe. Sewage/septic systems treat wastewater when homes and buildings are not connected to public sewer systems. We also provide permitting and educational services for owners of septic systems, and certifications for some septic professionals.

#### Resources for homeowners and residents

Find sewage/septic information for homeowners and residents.

#### Resources for On-site Sewage/Septic system professionals

Professionals need Certificates of Competency to work on and maintain septic systems. Learn more about becoming certified or renewing your certification.

#### Resources for real estate professionals

Find sewage/septic information pertaining to real estate.

#### Search on-site sewage/septic system records

The online database has King County's official records. You can also find the record drawing search utility, King County iMap, and other resources.

2. Click on kingcounty.gov/SepticRecords

### Search on-site sewage/septic system records

An online search tool to look up records for on-site sewage/septic systems. Records include site designs, historic inspection reports, and as-built record drawings.

Statewide OSS rule revision process

 The Washington State Board of Health is revising the state

 including how to comment, on the state Department of H

Search for your septic records using this new tool: kingcounty.gov/SepticRecords

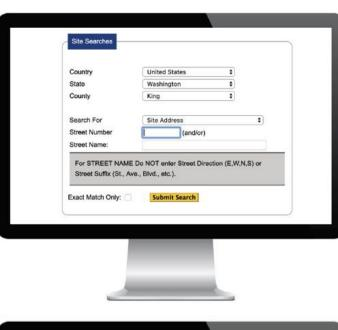
#### 3. Write Address or Parcel Number in the search bar.



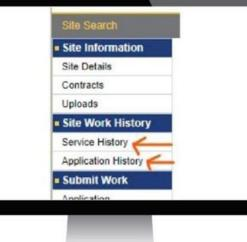
### How can I search for previous inspection records?

#### SEARCHING FOR REPORTS FROM PREVIOUS INSPECTIONS:

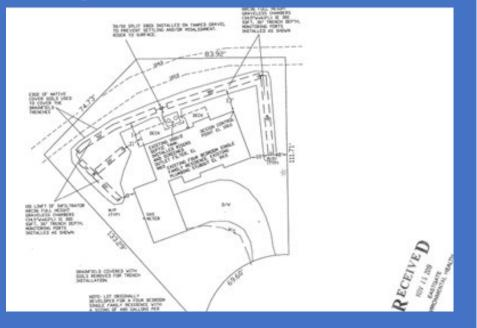
- 1 Go to www.onlinerme.com/ contractorsearchproperty.aspx.
- **2** Type in your address or tax ID (parcel number).



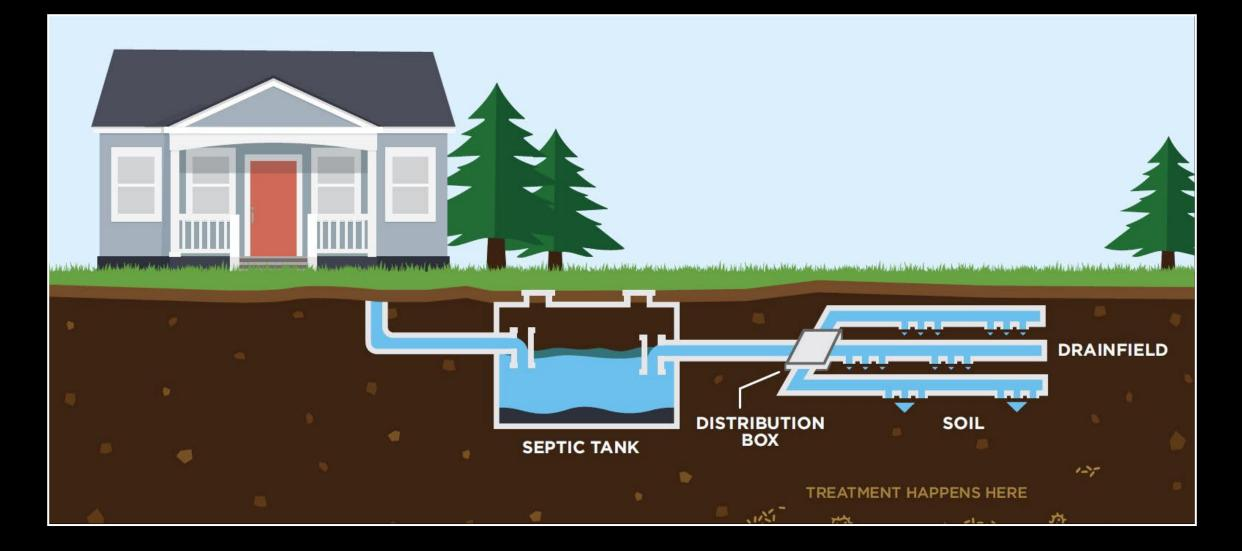
3 Click on 'Service History' to see pumping and inspection reports, or click 'Application History' to review previous Time of Sale Inspection Reports.



#### Example of an as-built drawing







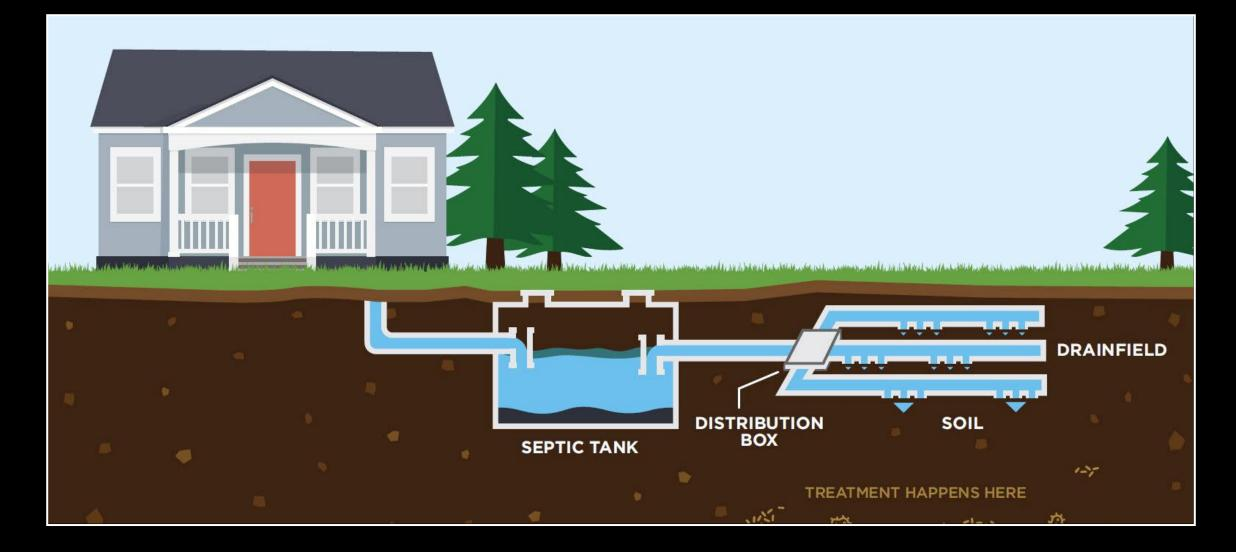
### Regulations to know about septic system maintenance

### Your septic system should be inspected at least annually

- Septic systems serving foodservice facilities must have the systems inspected ANNUALLY per local and state codes (King County Board of Health Title 13.60.010 E; Washington Administrative Code (WAC) Chapter 246-272A-0275).
- Some complex septic systems require **inspection 2 times per year**.
- Inspection reports for foodservice facilities will be checked regularly, letters sent to foodservice facilities / property owners after six months, then quarterly.
- After a considerable timeline for voluntary compliance, enforcement of inspection non-compliance will occur through the Notice and Order process (separate from permit renewals).

# After inspection, pumping—report submitted for review

- Once certified OSS maintainers complete the work, report is submitted for Public Health's review.
- If sewage is reported surfacing on the ground or backing up, a complaint investigation will be initiated. If confirmed, the foodservice facility, and Food and Facilities inspector will be notified. The foodservice facility must cease operating until the surfacing sewage / backup is abated and the Food and Facilities inspector approves re-opening or conditional re-opening.
- The Notice and Order process will be followed until the septic system is repaired or replaced.
- Deficiencies noted on the inspection report should be addressed to ensure the proper operation and longevity of the septic system. If there is a critical deficiency that will lead to failure of the septic system, a letter will be sent to the septic system operator and / or foodservice establishment with a reasonable timeframe for correction.
- Questions? Contact Doug Jones at (206) 477-8065 or doug.jones@kingcounty.gov



### **Financial Assistance**

### Additional Financial Assistance

- <u>Craft-3</u>
- <u>Habitat for Humanity Home Repair</u>
   <u>Program</u>
- King County Repair Grant Programs
- <u>King County Housing Repair Program</u>

Find more information at www.kingcounty.gov/oss.

# Septic **Financial** Assistance Programs

North Colvos Passage Poverty Bay Shellfish Protection District 2021-2022

#### Call 206-455-8050 for help finding the best financial assistance for you!

If you need financial assistance for: Maintenance (focus areas only) Like pumping, annual inspection, or riser installation, see

Rebates

Minor Repairs (focus areas only) Like replacing a tank, pump or distribution box, see

Repair Grant Program

#### Septic Replacement or Repair, see

- Craft3 Clean Water Loan Program
- Habitat for Humanity Home
   Repair Program
- King County Housing Repair Program

#### Sewer Connection with a Failing Septic System, see

- Craft3 Clean Water Loan Program
- King County Housing Repair Program



Environmental Health Services 14350 SE Eastgate Way Bellevue, WA 98007 206-455-8050 www.kingcounty.gov/oss

### Questions?





#### LONG ISLAND'S WATER WITH A CLEAN WATER SEPTIC SYSTEM WWW.UPGRADEYOURSEPTIC.ORG

### Public Health—Seattle and King County On-site Sewage System

Thank you!

For questions, contact Doug Jones at (206) 477-8065 doug.jones@kingcounty.gov